

The Performance-Based Research Fund (PBRF) encourages and rewards the breadth and diversity of research excellence and its role in supporting and developing New Zealand and our tertiary education sector. The PBRF Quality Evaluation is an assessment of the research performance of staff through Evidence Portfolios (EPs) at participating tertiary education

The PBRF was established to increase the average quality of research and ensure that research continues to support degree and postgraduate teaching.

organisations and is the major component of the PBRF.

### 36 TEOs

#### participated in the PBRF 2018 Quality Evaluation



2 wānanga 8 universities

12 PTFs

**14** ITPs

#### 14 participating ITPs:

- Ara Institute of Canterbury
- Eastern Institute of
- Manukau Institute of
- Nelson Marlborough
- NorthTec
- Open Polytechnic
- Otago Polytechnic
- Toi Ohomai Institute of

- United New Zealand
- Universal College of
- Waikato Institute of
- Wellington Institute of
- Western Institute of Technology at Taranaki
- Whitireia Community

TEOs have a range of important roles and purposes, including research, teaching and service to the

The type and focus of a TEO may impact on the number of PBRF-eligible staff and funded Quality Categories.

The results of PBRF Quality Evaluations reflect that many non-university TEOs actively support a research culture and contribute quality outputs to the research environment.



### **PBRF** total funding

**55%** Quality Evaluation

**25%** Research Degree Completion

20% External Research Income

# Institutes of Technology and Polytechnics

#### Overview of the sector

The number of ITPs that participated in 2018 increased compared with 2012, up from 10 in 2012 to 14 in 2018

The number of EPs awarded funded Quality Categories has increased over each Quality Evaluation. There has been a 26.5% increase in EPs awarded a B Quality Category and a 28.9% increase in EPs awarded a C Quality Category between 2012 and 2018. The number of researcher EPs that received a C(NE) Quality Category has gone up from 58.09 in 2012 to 94.79 in 2018, a 63.2% increase.

The distribution of B and C Quality Categories suggests a focus on supporting a research culture and the sector's contribution to regional and local communities.



The ITP subsector received 2.7% of the total indicative funding available for the PBRF. In 2019, this equates to \$8.655.319

This funding amount is determined by the TEO's performance, and its performance relative to other TEOs, in the three components of

- the Quality Evaluation
- Research Degree Completion

Quality Category A – peer

Quality Category B – peer

Quality Category C – peer

recognition for their research

and indicates a contribution to

their organisation or the wider

the research environment within

world-class level

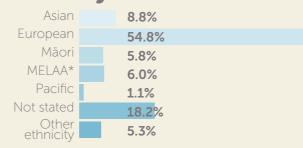
national level

recognition for their research at a

recognition for their research at a

• External Research Income.

### **Ethnicity**



\*Middle Eastern, Latin American, and African.

# Gender



## **Employment**



70.4%



Part-time\* 29.6%

\*Defined as staff who are less than 1 FTE.

### Age range

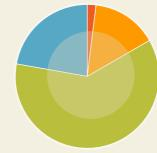
Age is calculated as the difference between birth date and 1 July 2018.

### ITPs received funded Quality Categories across all

New and emerging researchers (NE) represent

within the ITP subsector

### **Total funded Quality Categories**



Staff awarded A: 2.1% Staff awarded B: 14.8% Staff awarded C: 61.2%

Staff awarded C(NE): 22.0%

Quality Category C(NE) – contains

evidence of quality-assured research outputs produced, but may have limited or no research-related activity in the research contribution component (can be awarded to new and emerging (NE) researchers).

Total funded Quality Categories

assigned to EPs of PBRF-eligible staff

Panels with the largest number of funded Quality Categories



**Creative and Performing Arts** (**101.92** PBRF-eligible staff)



**Engineering, Technology** & Architecture (**57.61** PBRF-eligible staff)

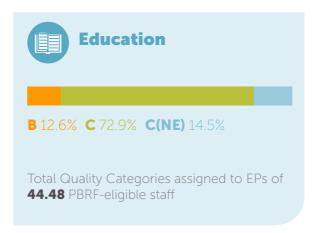


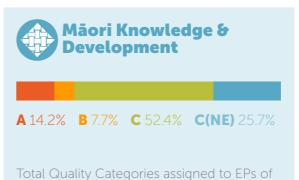
**Education** (44.48)

PBRF-eligible staff)

# **Institutes of Technology and Polytechnics**

Funded Quality Category results by panel and subject area





**13.84** PBRF-eligible staff



The Education, Māori Knowledge & Development, and Pacific Research panels do not have additional subject areas.

