The Performance of Tertiary Education Organisations

*



The School sector

Year: **2015**

Context

Fund: Youth Guarantee



Completion of
Qualifications

Level 1 * %
Level 2 31%
Level 3 * %

Student Progresssion to
Higher Level Study

Level 1 * %
Level 2 15%
Level 3 * %

* Information is not available for this level group.

www.tec.govt.nz

Students
Retained in Study

Level 1 55%
Level 2 * %
Level 3 * %

* Information is not available for this level group.

This measure shows the proportion of courses in a given year that are successfully completed.

This measure shows the proportion of students in a given year who complete a qualification.

This measure shows the proportion of students in a given year who progress to study at a higher level after completing a qualification at levels 1 - 4.

This measure shows the proportion of students in a given year that complete a qualification or re-enrol at the same tertiary education organisation in the following year.

About the School sector

Government expectations of the School sector

Context			
Number of students in total:			90
Number of equivalent	53		
Student ethnicity*		Level of study	
European	85%	Level 1	38%
Maori	17%	Level 2	62%
Pacific	1%	Level 3	0%
Asian	0%		
Other	0%		

*Total may exceed 100% as some students identify with more than one ethnicity.

Disclaimer: The results in this report are generated from data submitted by Tertiary Education Organisations. While efforts have been made to verify the information, the Tertiary Education Commission does not attest to the accuracy or completeness of the results.

Report Version: 1
Asset ID: M0001v01

Cutoff Type: Closed Date Effective: 1 May, 2016 Date/Time Created: 03/08/2016 - 18:38

The Performance of Tertiary Education Organisations

1



Hagley Community College YG

Organisation Type: School

www.tec.govt.nz


Year: **2015** Fund: **Youth Guarantee**




This measure shows the proportion of courses in a given year that are successfully completed.



This measure shows the proportion of students in a given year who complete a qualification.



This measure shows the proportion of students in a given year who progress to study at a higher level after completing a qualification at levels 1 - 4.

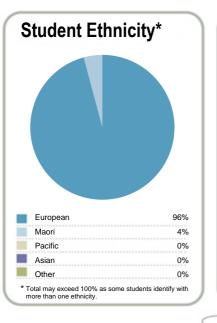


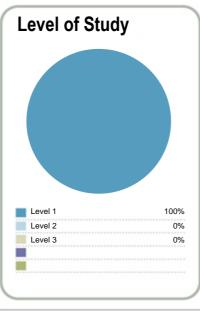
This measure shows the proportion of students in a given year that complete a qualification or re-enrol at the same tertiary education organisation in the following year.

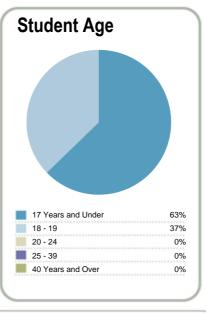


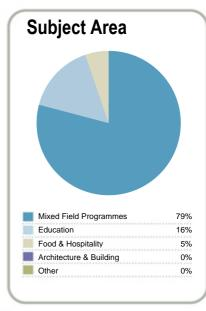
Further information about student characteristics may be available on the organisation's website.

* Number of equivalent full time students.











A Website is not available for this organisation.

Disclaimer: The results in this report are generated from data submitted by Tertiary Education Organisations. While efforts have been made to verify the information, the Tertiary Education Commission does not attest to the accuracy or completeness of the results.

The Performance of Tertiary Education Organisations www.tec.govt.nz





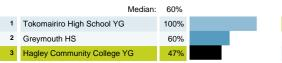
Hagley Community College YG

Organisation Type: School

Fund: Youth Guarantee Year: 2015



This measure shows the proportion of courses in a given year that are successfully completed.





This measure shows the proportion of students in a given year who complete a qualification.

	Median:	60%	
1	Hagley Community College YG	67%	
2	Greymouth HS	52%	
3	Tokomairiro High School YG		



This measure shows the proportion of students in a given year who progress to study at a higher level after completing a qualification at levels 1 - 4.

	Median:	29%	
1	Greymouth HS	31%	
2	Hagley Community College YG	29%	
3	Tokomairiro High School YG	8%	



This measure shows the proportion of students in a given year that complete a qualification or re-enrol at the same tertiary education organisation in the following year.

	Median:	55%	
1	Tokomairiro High School YG	62%	
2	Hagley Community College YG	55%	
3	Greymouth HS	50%	

Disclaimer: The results in this report are generated from data submitted by Tertiary Education Organisations. While efforts have been made to verify the information, the Tertiary Education Commission does not attest to the accuracy or completeness of the results.

Cutoff Type: Closed Date Effective: 1 May, 2016 Page Title: Comparative Educational Performance Date/Time Created: 03/08/2016 - 18:38

Asset ID: M0003v02