

Tertiary Education Commission Te Amorangi Mātauranga Matua

The Private Training Establishment sector

Year: 2013 Fund: Student Achievement

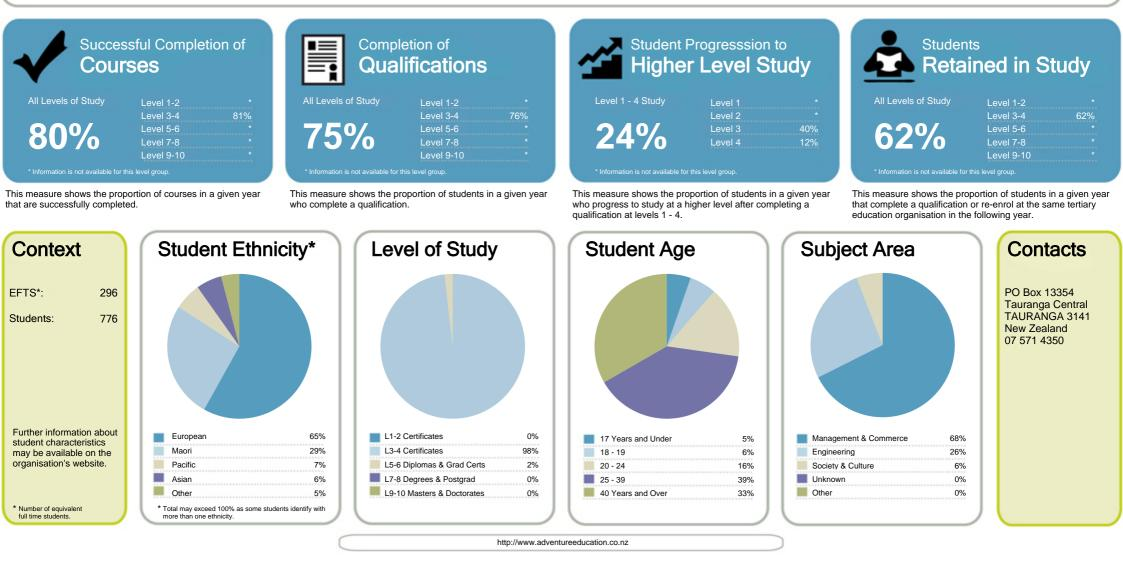
	Successful Co			Completion Qualifica			Student P Higher				Retainec	l in Stuc
	Level 1-2	76%		Level 1-2	67%		Level 1	* %			Level 1-2	64%
	Level 3-4	82%		Level 3-4	79%		Level 2	25%			Level 3-4	67%
	Level 5-6	82%		Level 5-6	75%		Level 3	33%			Level 5-6	60%
	Level 7-8	87%		Level 7-8	93%		Level 4	21%			Level 7-8	81%
				Level 9-10	44%		* Information is not av				Level 9-10	69%
	shows the proportion of successfully completed			e shows the proportion nplete a qualification.	n of students in a given		e shows the prop gress to study at		nts in a given after completing		ows the proportion te a qualification or	
			your who con	npioto a quainoation.			n at levels 1 - 4.	t a higher level	unter completing		n organisation in the	
2013 tł	he TEC funded 198	Private Training Esta	blishments	Training Esta	expectations of t ablishment sector				Context Number of stu	udents in total:		48,0
2013 tł TEs) th	he TEC funded 198 hrough its Student Ad	Private Training Esta	blishments ent fund,.	Training Esta	ablishment sector	r	ts emplovmen	t and	Number of stu	udents in total: uuvalent full- time	student places:	,
2013 th TEs) th he size ecialise	he TEC funded 198 nrough its Student A and characteristics ed PTEs may offer a	Private Training Esta chievement Compone of PTEs vary. Smalle single qualification fo	blishments ent fund,. er or fewer	Training Esta The governmen • Work w industry	ablishment sector at expects PTEs to: vith employers to ensur- y needs	r e provision mee		t and	Number of stu	uivalent full- time	student places:	27,88
2013 th TEs) th he size ecialise an 20 e ay offer	he TEC funded 198 nrough its Student Ar and characteristics ed PTEs may offer a equivalent full-time st r a range of qualifica	Private Training Esta chievement Compone of PTEs vary. Smalle single qualification fo tudents (EFTS). The tions to over a thousa	blishments ent fund,. er or fewer largest PTEs and EFTS.	Training Esta The government • Work windustry • Get at- • Enable	ablishment sector at expects PTEs to: with employers to ensur- y needs risk young people into a Maori and Pasifika lea	r e provision meet a career or furthe rners to progres	er education		Number of stu Number of ec	uivalent full- time	Level of stu	27,88 dy
2013 th TEs) th ne size ecialise an 20 e ay offer	he TEC funded 198 nrough its Student Ar and characteristics ed PTEs may offer a equivalent full-time st r a range of qualifica	Private Training Esta chievement Compone of PTEs vary. Smalle single qualification fo tudents (EFTS). The	blishments ent fund,. er or fewer largest PTEs and EFTS.	Training Esta The governmen • Work w industr • Get at- • Enable educati	ablishment sector at expects PTEs to: with employers to ensur- y needs risk young people into a	r e provision mee a career or furthe rners to progres earning	er education		Number of stu Number of ec Student ethr	uivalent full- time	Level of stu	27,88 dy 6
2013 th TEs) th he size ecialise an 20 e ay offer	he TEC funded 198 nrough its Student Ar and characteristics ed PTEs may offer a equivalent full-time st r a range of qualifica	Private Training Esta chievement Compone of PTEs vary. Smalle single qualification fo tudents (EFTS). The tions to over a thousa	blishments ent fund,. er or fewer largest PTEs and EFTS.	Training Esta The government • Work windustry • Get at- • Enable educati • Improve	ablishment sector at expects PTEs to: with employers to ensur- y needs risk young people into a Maori and Pasifika lea ion to higher levels of le e adult literacy and nur	r e provision mee a career or furthe rners to progres earning	er education		Number of stu Number of ec Student ethr European	uivalent full- time iicity* 53%	Level of stu Level 1-2 Level 3-4	27,88 dy 6' 47'
2013 th TEs) th he size pecialise an 20 e ay offer	he TEC funded 198 nrough its Student Ar and characteristics ed PTEs may offer a equivalent full-time st r a range of qualifica	Private Training Esta chievement Compone of PTEs vary. Smalle single qualification fo tudents (EFTS). The tions to over a thousa	blishments ent fund,. er or fewer largest PTEs and EFTS.	Training Esta The government • Work windustry • Get at- • Enable educati • Improve	ablishment sector at expects PTEs to: with employers to ensur- y needs risk young people into a Maori and Pasifika lea ion to higher levels of le	r e provision mee a career or furthe rners to progres earning	er education		Number of stu Number of eq Student ethr European Maori	uivalent full- time iicity* 53% 29%	Level of stu Level 1-2 Level 3-4 Level 5-6	48,07 27,88 dy 6' 47' 30' 16'
2013 th TEs) th he size ecialise an 20 e ay offer	he TEC funded 198 nrough its Student Ar and characteristics ed PTEs may offer a equivalent full-time st r a range of qualifica	Private Training Esta chievement Compone of PTEs vary. Smalle single qualification fo tudents (EFTS). The tions to over a thousa	blishments ent fund,. er or fewer largest PTEs and EFTS.	Training Esta The governmen • Work w industry • Get at- • Enable educati • Improve Tertiary Education The Tertiary Education	ablishment sector at expects PTEs to: with employers to ensur- y needs risk young people into a Maori and Pasifika lea ion to higher levels of le e adult literacy and nur	r e provision mee a career or furthe meracy neracy sets high expect	er education s from founda	tion level	Number of stu Number of ec Student ethr European Maori Pacific	uivalent full- time iicity* 53% 29% 18%	Level of stu Level 1-2 Level 3-4 Level 5-6 Level 7-8	27,88 dy 6 47 30



Tertiary Education Commission Te Amorangi Mātauranga Matua

Adventure Education

Organisation Type: **Private Training Establishment** Year: **2013** Fund: **Student Achievement Component**



www.tec.govt.nz

Disclaimer: The results in this report are generated from data submitted by Tertiary Education Organisations. While efforts have been made to verify the information, the Tertiary Education Commission does not attest to the accuracy or completeness of the results.

Asset ID: M0002v02

The Performance of Tertiary Education Organisations www.tec.govt.nz



Adventure Education

Successful Completion of Courses



Completion of Qualifications

This measure shows the proportion of courses in a given year that are successfully completed.

	Med	lian: 85%		
1	Helicopter Flight Training Limited	100%	1	1
1	Manaakitanga Aotearoa Charitable Trust	100%	1	/
1	New Zealand School of Radio Limited	100%	1	/
1	New Zealand Training Centre	100%	1	/
1	Palmerston North School of Design Ltd	100%	1	/
1	Pathways Bible and Mission College	100%	1	(
1	Rapu Ki Rua Institute	100%	1	E
1	Royal Business College Limited	100%	1	E
1	Safety N Action Limited	100%	1	I
1	Safety 'n Action Limited	100%	1	I
1	Taranaki Educare	100%	1	I
1	Te Ata Hou Trust	100%	1	ł
13	Eastwest Coll of Intercultural Studies	99%	1	1
14	Techtorium NZ Institute of IT Ltd	99%	1	I
15	NZ School of Outdoor Studies Limited	99%	1	I
16	Literacy Aotearoa	99%	1	I
17	New Zealand College of Chiropractic	98%	1	I
18	College of Law NZ	97%	1	I
19	Alpha Training Centre	97%	1	I
20	NZ Inst of Electrolysis & Beauty Therapy	96%	1	1
21	The College of Future Learning NZ Ltd	96%	1	1
22	South Pacific Bible College	95%	1	I
23	Peter Minturn (NZ) Goldsmith School	95%	1	F
24	Nelson Aviation College	95%	1	I

This measure shows the proportion of students in a given year who complete a qualification.

	М	edian: 80%	
1	Agribusiness Training Limited	100%	
1	Air Hawke's Bay Ltd	100%	
1	AIS St Helens	100%	
1	Alphacrucis Limited	100%	
1	AMS Group Training	100%	
1	College of Law NZ	100%	
1	Eastwest Coll of Intercultural Studies	100%	
1	EDENZ Colleges Ltd	100%	
1	EnterpriseMIT	100%	
1	ICL Business School	100%	
1	Institute of Professional Legal Studies	100%	
1	Kyrewood Equestrian Centre Limited	100%	
1	Nelson Aviation College	100%	
1	New Zealand College of Chiropractic	100%	
1	New Zealand Management Academies	100%	
1	New Zealand School of Radio Limited	100%	
1	New Zealand Tertiary College Limited	100%	
1	New Zealand Training Centre	100%	
1	North Shore International Academy (NSIA)	100%	
1	North Shore Language School	100%	
1	NZ College of Massage	100%	
1	NZ School of Acupuncture & TCM	100%	
1	Pacific Int Hotel Management School Ltd	100%	
1	Palmerston North School of Design Ltd	100%	

Organisation Type: Private Training Establishment Year: 2013 Fund: Student Achievement Component



This measure shows the proportion of students in a given year who progress to study at a higher level after completing a qualification at levels 1 - 4.

	Med	dian:	23%		
1	Laidlaw College Incorporated		95%	1	Evolution School of Holistic Therapies
2	Manaakitanga Aotearoa Charitable Trust		90%	1	KAAT Trust
3	Whitecliffe College of Arts and Design		88%	1	Manaakitanga Aotearoa Charitable Trus
4	Peter Minturn (NZ) Goldsmith School		83%	1	Nelson Aviation College
5	ACG Yoobee School of Design.		81%	1	Skills 4 Work Incorporated
6	NZ School of Outdoor Studies Limited		80%	1	Southern Wings Limited
7	Hungry Creek Art and Crafts School		67%	1	Trinity Methodist Theological College
8	Patricks School of Hairdressing Limited		65%	8	College of Law NZ
9	The Sir Edmund Hillary Outdoor Pursuits		64%	9	New Zealand College of Chiropractic
10	Alphacrucis Limited		63%	10	NZ School of Outdoor Studies Limited
11	New Zealand Management Academies		58%	11	Techtorium NZ Institute of IT Ltd
12	New Zealand Career College Ltd		57%	12	HLC
13	The Learning Connexion Limited		55%	13	Institute of Professional Legal Studies
14	Faith Bible College		50%	14	Air Hawke's Bay Ltd
14	Lotus Holistic Centre		50%	15	Toi Whakaari: NZ Drama School
14	Te Ata Hou Trust		50%	16	International Aviation Academy of NZ L
17	Te Wananga Takiura		49%	17	Mr Barber Training Centre
18	Martin-Hautus		47%	18	EDENZ Colleges Ltd
19	Design and Arts College of NZ Ltd		45%	19	Eastwest Coll of Intercultural Studies
20	International Travel College of NZ		44%	20	Sir George Seymour College
21	Servilles Academy Limited		43%	21	Travel Careers & Training Limited
22	Excel Ministries - Performing Arts		42%	22	Kyrewood Equestrian Centre Limited
23	Alphacrucis International College		41%	23	South Seas Film & Television School L
24	The Hairdressing College		41%	24	Academy of Diving Trust



This measure shows the proportion of students in a given year that complete a qualification or re-enrol at the same tertiary education organisation in the following year.

100%

Median: 77%

1	KAAT Trust	100%
1	Manaakitanga Aotearoa Charitable Trust	100%
1	Nelson Aviation College	100%
1	Skills 4 Work Incorporated	100%
1	Southern Wings Limited	100%
1	Trinity Methodist Theological College	100%
8	College of Law NZ	98%
9	New Zealand College of Chiropractic	98%
10	NZ School of Outdoor Studies Limited	97%
11	Techtorium NZ Institute of IT Ltd	96%
12	HLC	96%
13	Institute of Professional Legal Studies	96%
14	Air Hawke's Bay Ltd	96%
15	Toi Whakaari: NZ Drama School	95%
16	International Aviation Academy of NZ Ltd	94%
17	Mr Barber Training Centre	93%
18	EDENZ Colleges Ltd	93%
19	Eastwest Coll of Intercultural Studies	93%
20	Sir George Seymour College	93%
21	Travel Careers & Training Limited	93%
22	Kyrewood Equestrian Centre Limited	92%
23	South Seas Film & Television School Ltd	91%
24	Academy of Diving Trust	91%



Adventure Education

Successful Completion of Courses

This measure shows the proportion of courses in a given year that are successfully completed.

		Median:	85%	
25	Institute of Professional Legal Studies		95%	1
26	Patricks School of Hairdressing Limited		95%	1
27	Quantum Education Group Limited		95%	1
28	Quantum Education Group QT Limited		95%	1
29	North Shore International Academy (NSIA)		94%	1
30	School of Business Ltd		94%	1
31	Toi Whakaari: NZ Drama School		94%	1
32	Rangi Ruru Early Childhood College		94%	1
33	North Shore Language School		94%	1
34	Tectra Limited		94%	1
35	Ardmore Flying School		94%	1
36	Quantum Education Group ES Ltd		94%	1
37	Pacific Int Hotel Management School Ltd		94%	1
38	CTC Aviation Training (NZ) Limited		93%	1
39	EnterpriseMIT		93%	1
40	Martin-Hautus		93%	1
41	Auckland City Training School		93%	41
42	Mr Barber Training Centre		93%	42
43	New Zealand College of Chinese Medicine		93%	43
44	Sir George Seymour College		93%	44
45	Harrington\Vaughan Academy of Hairdress		92%	45
46	CPS Training		92%	46
47	Whitecliffe College of Arts and Design		92%	47
48	South Seas Film & Television School Ltd		92%	48



Completion of Qualifications

This measure shows the proportion of students in a given year who complete a qualification.

		Median:	80%
1	Pathways Bible and Mission College		100%
1	Quantum Education Group QT Limited		100%
1	Raffles College of Design and Commerce		100%
1	Rangi Ruru Early Childhood College		100%
1	Rapu Ki Rua Institute		100%
1	Safety 'n Action Limited		100%
1	South Pacific Bible College		100%
1	South Pacific College of Natural Medicin		100%
1	Te Tari Puna Ora O Aotearoa/NZ Childcare		100%
1	The College of Future Learning NZ Ltd		100%
1	The Cut Above Academy Limited		100%
1	Tipu Ora		100%
1	Training For You Limited		100%
1	Trinity Methodist Theological College		100%
1	Waikato Aero Club (Inc)		100%
1	Whitecliffe College of Arts and Design		100%
41	NZ School of Outdoor Studies Limited		99%
42	Blueprint for Learning		99%
43	Skills 4 Work Incorporated		99%
44	Good Shepherd College - Te Hepara Pai		97%
45	Sir George Seymour College		97%
46	Toi Whakaari: NZ Drama School		96%
47	NZ Inst of Electrolysis & Beauty Therapy		96%
48	Patricks School of Hairdressing Limited		96%

Organisation Type: Private Training Establishment Year: 2013 Fund: Student Achievement Component



www.tec.govt.nz

This measure shows the proportion of students in a given year who progress to study at a higher level after completing a qualification at levels 1 - 4.

		weatan:	23%		
25	Advanced Training Academy Limited		40%	25	Blueprint
25	AIS St Helens		40%	26	The Hair
25	Computer Power (NZ) Ltd (Spherion)		40%	27	NZ Inst o
25	Palmerston North School of Design Ltd		40%	28	School of
25	Te Kura Motuhake o Te Ataarangi Inc		40%	29	Ministry 7
30	Academy Group (NZ) Limited		40%	30	The Sir E
31	ІТТІ		39%	31	Harringto
32	New Zealand Welding School		38%	31	New Zea
33	Naturopathic College of New Zealand		37%	33	Te Tari P
34	Sir George Seymour College		37%	34	Taruna C
35	Advance Training Centres		36%	35	Queensto
35	Praxis		36%	36	Waikato
37	Travel Careers & Training Limited		36%	37	Animation
38	The College of Future Learning NZ Ltd		35%	38	AMES Tr
39	Lifeway College		34%	39	Alpha Tra
40	Workforce Development Limited		34%	40	ITTI
41	BEST Pacific Institute of Education Ltd		34%	41	Pathway
42	English Teaching College		33%	42	Peter Mir
42	Raffles College of Design and Commerce		33%	43	New Zea
44	Avonmore Tertiary Institute		32%	44	Rangi Ru
45	Ministry Training College Of Nz		32%	45	Quantum
46	Agriculture New Zealand		31%	46	South Pa
47	Turanga Ararau		31%	47	South Pa
48	Evolution School of Holistic Therapies		31%	48	Praxis



This measure shows the proportion of students in a given year that complete a qualification or re-enrol at the same tertiary education organisation in the following year.

Median:	23%			Median:	77%
	40%	25	Blueprint for Learning		91%
	40%	26	The Hairdressing College		91%
	40%	27	NZ Inst of Electrolysis & Beauty Therapy		91%
	40%	28	School of Business Ltd		90%
	40%	29	Ministry Training College Of Nz		90%
	40%	30	The Sir Edmund Hillary Outdoor Pursuits		89%
	39%	31	Harrington\Vaughan Academy of Hairdress		89%
	38%	31	New Zealand School of Radio Limited		89%
	37%	33	Te Tari Puna Ora O Aotearoa/NZ Childcare		89%
	37%	34	Taruna College		89%
	36%	35	Queenstown Resort College		89%
	36%	36	Waikato School of Hairdressing Limited		88%
	36%	37	Animation College New Zealand Limited		88%
	35%	38	AMES Training and Resource Centre Ltd		88%
	34%	39	Alpha Training Centre		88%
	34%	40	ІТТІ		87%
	34%	41	Pathways Bible and Mission College		87%
	33%	42	Peter Minturn (NZ) Goldsmith School		86%
	33%	43	New Zealand Tertiary College Limited		86%
	32%	44	Rangi Ruru Early Childhood College		86%
	32%	45	Quantum Education Group QT Limited		86%
	31%	46	South Pacific Bible College		86%
	31%	47	South Pacific College of Natural Medicin		86%
	31%	48	Praxis		85%



Adventure Education

Successful Completion of Courses



Madian, 050/

Completion of **Qualifications**

This measure shows the proportion of courses in a given year that are successfully completed.

	N	ledian:	85%		
49	New Zealand Inst of Fashion Tech Ltd		92%	49	A
50	Land Based Training Limited		92%	50	Т
51	Blueprint for Learning		91%	51	A
52	Good Shepherd College - Te Hepara Pai		91%	52	W
53	People Potential Limited		91%	53	A
54	Kyrewood Equestrian Centre Limited		91%	54	Μ
55	Air Hawke's Bay Ltd		91%	55	Μ
56	New Zealand Tertiary College Limited		90%	56	P
57	Te Kura Motuhake o Te Ataarangi Inc		90%	57	La
58	Academy of Diving Trust		90%	58	Т
59	Aperfield Montessori Trust		90%	59	A
60	Animation College New Zealand Limited		89%	60	н
61	New Zealand Management Academies		89%	61	P
62	Faith Bible College		89%	62	A
63	South Pacific College of Natural Medicin		89%	63	Ν
64	NZ School of Food and Wine Ltd		89%	64	С
65	Southern Wings Limited		89%	65	A
66	New Zealand Career College Ltd		89%	66	Ρ
67	Academy Group (NZ) Limited		89%	67	In
68	EDENZ Colleges Ltd		89%	68	A
69	Vineyard College		89%	69	s
70	International Aviation Academy of NZ Ltd		89%	70	С
71	Evolution School of Holistic Therapies		89%	71	V
72	Action Adventure		89%	72	W



Modian: 80%

		Median:	80%
49	Anamata PTE - Whakatane		95%
50	The Learning Connexion Limited		95%
51	Alpha Training Centre		94%
52	Wellpark College		93%
53	ATC New Zealand		93%
54	Mr Barber Training Centre		92%
55	Manaakitanga Aotearoa Charitable Trust		91%
56	Porse ECE Training (NZ) Limited		91%
57	Land Based Training Limited		91%
58	Te Ata Hou Trust		91%
59	Ashton Warner Nanny Academy		91%
60	Harrington\Vaughan Academy of Hairdress		91%
61	Peter Minturn (NZ) Goldsmith School		90%
62	Auckland City Training School		90%
63	NZ College of Early Childhood Education		90%
64	Community Colleges New Zealand Ltd		90%
65	Advanced Training Academy Limited		88%
66	People Potential Limited		88%
67	International College of Camille		88%
68	Academy Group (NZ) Limited		88%
69	School of Business Ltd		87%
70	Carey Baptist College		87%
71	Vineyard College		87%
72	Waikato Institute for Leisure and Sport		87%

Organisation Type: **Private Training Establishment** Year: **2013** Fund: **Student Achievement Component**



www.tec.govt.nz

This measure shows the proportion of students in a given year who progress to study at a higher level after completing a qualification at levels 1 - 4.

		Median:	23%		
49	Harrington\Vaughan Academy of Hairdress		30%	49	Po
50	Academy of Diving Trust		30%	50	Те
51	New Zealand School of Education Limited		30%	51	So
52	Tipu Ora		29%	51	Vir
53	The Hairdressing Academy & Col of Beauty		29%	53	Int
54	Auckland City Training School		28%	54	Th
54	New Zealand Inst of Fashion Tech Ltd		28%	55	As
56	Action Adventure		28%	56	Go
57	Mara Marketing Limited		28%	57	Ma
58	EastBay Rural Education Activities Inc.		27%	58	Tip
59	New Zealand Institute of Sport		27%	59	Ne
60	DAS International Academy		27%	60	Se
61	The Cut Above Academy Limited		27%	61	Ha
62	Quantum Education Group ES Ltd		27%	62	NZ
63	Training For You Limited		26%	63	AC
64	NZ Institute of Education 2007 Limited		26%	64	Sa
65	Onsite Education		25%	65	Pa
66	Anamata PTE - Whakatane		25%	66	Int
67	Adventure Education		24%	67	AIS
68	NZ College of Massage		24%	68	Wł
69	The Professional Bar & Restaurant School		24%	69	Me
70	Corporate Academy Group		23%	70	Pe
71	ATC New Zealand		23%	71	Ne
72	People Potential Limited		23%	72	٨N



This measure shows the proportion of students in a given year that complete a qualification or re-enrol at the same tertiary education organisation in the following year.

		Median:	77%
49	Porse ECE Training (NZ) Limited		85%
50	Te Wananga Takiura		85%
51	Solomon Group		85%
51	Vineyard College		85%
53	International Pacific College NZ		85%
54	The Cut Above Academy Limited		84%
55	Ashton Warner Nanny Academy		84%
56	Good Shepherd College - Te Hepara Pai		84%
57	Mahurangi Technical Institute		84%
58	Tipu Ora		84%
59	New Zealand Inst of Fashion Tech Ltd		83%
60	Servilles Academy Limited		83%
61	Hair to Train		83%
62	NZ Graduate School of Education Limited		83%
63	ACG Yoobee School of Design.		83%
64	Safety 'n Action Limited		83%
65	Palmerston North School of Design Ltd		83%
66	International College of Camille		82%
67	AIS St Helens		82%
68	Whitecliffe College of Arts and Design		82%
69	Media Design School Limited		82%
70	People Potential Limited		82%
71	New Zealand Career College Ltd		82%
72	AMS Group Training		82%



Adventure Education

Successful Completion of Courses



Completion of **Qualifications**

This measure shows the proportion of courses in a given year that are successfully completed.

		Median:	85%	
73	Crown Institute of Studies		89%	73
74	Ashton Warner Nanny Academy		89%	74
75	Bethlehem Institute Limited		88%	75
76	Tipu Ora		88%	76
77	Queens Academic Group Limited		88%	77
78	The Cut Above Academy Limited		88%	78
79	Te Wananga Takiura		88%	79
80	Te Tari Puna Ora O Aotearoa/NZ Childcare		88%	80
81	Sue's Computer Training Company		87%	81
82	Praxis		87%	82
83	International College of Camille		87%	83
84	Laidlaw College Incorporated		87%	84
85	Waikato School of Hairdressing Limited		87%	85
86	New Zealand Skydiving School Ltd		86%	86
87	New Zealand Institute of Sport		86%	87
88	Raffles College of Design and Commerce		86%	88
89	Waikato Institute for Leisure and Sport		86%	89
90	Air New Zealand Aviation Institute		86%	90
91	Carey Baptist College		86%	91
92	Advanced Training Academy Limited		86%	92
93	The Sir Edmund Hillary Outdoor Pursuits		86%	93
94	International Pacific College NZ		86%	94
95	HLC		86%	95
96	Trinity Methodist Theological College		86%	96



		Median:	80%
73	Excel Ministries - Performing Arts		86%
74	NZ School of Food and Wine Ltd		86%
75	International Travel College of NZ		86%
76	Academy of Diving Trust		86%
77	Te Wananga Takiura		86%
78	New Zealand Career College Ltd		86%
79	Corporate Academy Group		86%
80	Taruna College		86%
81	Quantum Education Group ES Ltd		85%
82	Aronui Technical Training Centre		85%
83	South Seas Film & Television School Ltd		85%
84	Animation College New Zealand Limited		85%
85	Ministry Training College Of Nz		85%
86	ACG Yoobee School of Design.		83%
87	Faith Bible College		83%
88	Sue's Computer Training Company		83%
89	The Hairdressing College		83%
90	Waikato School of Hairdressing Limited		83%
91	EastBay Rural Education Activities Inc.		81%
92	New Zealand Skydiving School Ltd		81%
93	NZ Institute of Education 2007 Limited		81%
94	New Zealand Institute of Sport		81%
95	Praxis		80%
96	G & H Training		80%

Organisation Type: **Private Training Establishment** Year: **2013** Fund: **Student Achievement Component**



www.tec.govt.nz

This measure shows the proportion of students in a given year who progress to study at a higher level after completing a qualification at levels 1 - 4.

	Wodan.	2070	
73	Auckland Hotel & Chefs Training School	22%	7
73	MSL Training Ltd	22%	7
73	New Zealand College of Chinese Medicine	22%	7
73	Te Roopu A lwi o Te Arawa	22%	7
73	Wellington Nannies College Limited	22%	7
78	Quantum Education Group Limited	22%	7
79	Hair to Train	22%	7
80	Ashton Warner Nanny Academy	21%	8
81	Learning Post Ltd	20%	8
82	Netcor Campus (NZ Education & Tourism)	19%	8
83	PEI	19%	8
84	Elliott Hairdressing Training Centre Ltd	18%	8
85	Quantum Education Group QT Limited	18%	8
86	Metro Training Services (MTS)	18%	8
87	North Shore Language School	18%	8
88	Waikato School of Hairdressing Limited	17%	8
89	Rapu Ki Rua Institute	16%	8
90	EDENZ Colleges Ltd	15%	9
91	Te Kohanga Reo National Trust Board	15%	9
92	Tectra Limited	15%	g
93	Taratahi Agricultural Training Centre	15%	9
94	Vineyard College	14%	ę
95	Waikato Institute for Leisure and Sport	14%	9
96	Aromaflex Academy	14%	9



This measure shows the proportion of students in a given year that complete a qualification or re-enrol at the same tertiary education organisation in the following year.

Median:	23%			Median:	77%
	22%	73	MSL Training Ltd		82%
	22%	73	NZ School of Food and Wine Ltd		82%
	22%	73	Te Roopu A Iwi o Te Arawa		82%
	22%	76	NZ School of Acupuncture & TCM		82%
	22%	77	Construction Trade Training Unit		82%
	22%	78	Gestalt Institute of NZ		82%
	22%	79	Excel Ministries - Performing Arts		82%
	21%	80	Academy Group (NZ) Limited		82%
	20%	81	Land Based Training Limited		81%
	19%	81	Pacific Int Hotel Management School Ltd		81%
	19%	83	Bethlehem Institute Limited		81%
	18%	83	Hungry Creek Art and Crafts School		81%
	18%	85	Air New Zealand Aviation Institute		81%
	18%	86	Wellcare Education Limited		80%
	18%	87	Target Education		80%
	17%	88	Ag Challenge Limited		80%
	16%	89	Wellington Nannies College Limited		79%
	15%	90	New Zealand Training Centre		79%
	15%	91	Action Adventure		79%
	15%	92	The National School of Aesthetics		79%
	15%	93	Wellpark College		78%
	14%	94	Lifeway College		78%
	14%	95	Faith Bible College		78%
	14%	96	Anamata PTE - Whakatane		78%
	19% 19% 18% 18% 18% 18% 17% 16% 15% 15% 15% 15% 14%	81 83 83 85 86 87 88 89 90 91 92 93 94 95	Pacific Int Hotel Management School Ltd Bethlehem Institute Limited Hungry Creek Art and Crafts School Air New Zealand Aviation Institute Wellcare Education Limited Target Education Ag Challenge Limited Wellington Nannies College Limited New Zealand Training Centre Action Adventure The National School of Aesthetics Wellpark College Lifeway College Faith Bible College		819 819 819 809 809 809 799 799 799 799 799 799 789 789



Adventure Education

Successful Completion of Courses



Qualifications

Completion of

This measure shows the proportion of courses in a given year that are successfully completed.

	Media	n: 85%		
97	Catholic Institute of Aotearoa NZ	86%	97	Tar
98	AMS Group Training	86%	98	Au
99	NZ School of Acupuncture & TCM	86%	99	Ne
100	NZ Institute of Education 2007 Limited	86%	100	Air
101	Airways Training Centre	85%	101	Adv
102	The Learning Connexion Limited	85%	102	Bet
103	Porse ECE Training (NZ) Limited	85%	103	Wa
104	Servilles Academy Limited	85%	104	MS
105	International Travel College of NZ	85%	105	Qu
106	Taruna College	84%	106	Avo
107	Bay of Plenty College of Homeopathy Ltd	84%	107	Sei
108	Fairview Educational Services Limited	84%	108	NZ
109	Ag Challenge Limited	84%	109	Agı
110	Maata Waka Enterprises	84%	110	Ma
111	MSL Training Ltd	84%	111	SA
112	Wellpark College	83%	112	Adv
113	The Hairdressing College	83%	113	Hu
114	Excel Ministries - Performing Arts	83%	114	Tur
115	New Zealand Playcentre Federation Inc	83%	115	Cat
116	Queenstown Resort College	83%	116	The
117	AIS St Helens	83%	117	KA
118	Media Design School Limited	82%	118	Eng
119	Hungry Creek Art and Crafts School	82%	119	Pol
120	English Teaching College	82%	120	Ag



		Median:	80%
97	Taranaki Educare		80%
98	Auckland Hotel & Chefs Training School		79%
99	New Zealand Welding School		79%
100	Air New Zealand Aviation Institute		79%
101	Advance Training Centres		79%
102	Bethlehem Institute Limited		79%
103	Waikato Institute of Education		79%
104	MSL Training Ltd		79%
105	Quantum Education Group Limited		78%
106	Avonmore Tertiary Institute		78%
107	Servilles Academy Limited		78%
108	NZ Graduate School of Education Limited		77%
109	Agriculture New Zealand		77%
110	Martin-Hautus		77%
111	SAE Institute		76%
112	Adventure Education		75%
113	Hungry Creek Art and Crafts School		75%
114	Turanga Ararau		75%
115	Catholic Institute of Aotearoa NZ		75%
116	The National School of Aesthetics		75%
117	KAAT Trust		75%
118	English Teaching College		75%
119	Polyethnic Institute of Studies		74%
120	Ag Challenge Limited		74%

Organisation Type: **Private Training Establishment** Year: **2013** Fund: **Student Achievement Component**

Student Progresssion to Higher Level Study

www.tec.govt.nz

This measure shows the proportion of students in a given year who progress to study at a higher level after completing a qualification at levels 1 - 4.

		Median:	23%		
97	Crown Institute of Studies		13%	97	(
98	Whitireia New Zealand Limited		13%	98	I
99	Agribusiness Training Limited		12%	99	I
100	National College of Security Personnel		11%	100	I
101	School of Business Ltd		11%	101	
102	Nelson Technical Institute Ltd		11%	102	•
103	Samala Robinson Academy Ltd		10%	103	I
104	Polyethnic Institute of Studies		10%	104	I
104	Stotts Correspondence Education Ltd		10%	105	I
106	Air New Zealand Aviation Institute		10%	106	
107	Waikato Institute of Education		10%	107	I
108	Kyrewood Equestrian Centre Limited		9%	108	I
108	NZ Inst of Electrolysis & Beauty Therapy		9%	109	-
108	Solomon Group		9%	110	
111	New Zealand School of Radio Limited		8%	111	I
112	Ag Challenge Limited		8%	112	I
112	Elite Int School Of Beauty Therapy		8%	113	
114	Mahurangi Technical Institute		8%	113	•
115	Land Based Training Limited		7%	113	I
116	Trade Education Limited		7%	113	
117	Aronui Technical Training Centre		7%	117	
118	NZ School of Food and Wine Ltd		7%	118	I
119	Community Colleges New Zealand Ltd		6%	119	•
120	Porse ECE Training (NZ) Limited		6%	120	I



This measure shows the proportion of students in a given year that complete a qualification or re-enrol at the same tertiary education organisation in the following year.

Modian: 77%

3%		N	Median:	77%
%	97	CPS Training		78%
%	98	North Shore International Academy (NSIA)		78%
%	99	NZ Institute of Education 2007 Limited		78%
%	100	Rapu Ki Rua Institute		77%
%	101	Auckland Hotel & Chefs Training School		77%
%	102	Quantum Education Group Limited		77%
%	103	Laidlaw College Incorporated		77%
%	104	Polyethnic Institute of Studies		76%
%	105	New Zealand Institute of Sport		76%
%	106	ATC New Zealand		76%
%	107	International Travel College of NZ		76%
%	108	Netcor Campus (NZ Education & Tourism)		76%
%	109	The College of Future Learning NZ Ltd		76%
%	110	Tectra Limited		76%
%	111	New Zealand College of Chinese Medicine		75%
%	112	New Zealand Management Academies		75%
%	113	Corporate Academy Group		75%
%	113	CTC Aviation Training (NZ) Limited		75%
%	113	Martin-Hautus		75%
%	113	Trade Education Limited		75%
%	117	Auckland City Training School		74%
%	118	Royal Business College Limited		74%
%	119	Turanga Ararau		74%
%	120	New Zealand Skydiving School Ltd		73%



Adventure Education

Successful Completion of Courses

This measure shows the proportion of courses in a given year that are successfully completed.

		Median:	85%		
121	Turanga Ararau		82%	121	Techto
122	NZ College of Massage		82%	122	Literac
123	Aromaflex Academy		82%	123	Te Ro
124	ACG Yoobee School of Design.		82%	124	Tarata
125	Auckland Hotel & Chefs Training School		82%	125	Constr
126	The National School of Aesthetics		81%	126	Workfo
127	Target Education		81%	127	Fairvie
128	Advance Training Centres		81%	128	Premie
129	Skills 4 Work Incorporated		81%	129	Lotus I
130	Corporate Academy Group		81%	130	Solom
131	NZ Graduate School of Education Limited		81%	131	Tectra
132	Taratahi Agricultural Training Centre		81%	132	The Si
133	Solomon Group		81%	133	Evoluti
134	Ministry Training College Of Nz		81%	134	Netcor
135	Nelson Technical Institute Ltd		81%	135	Onsite
136	Agriculture New Zealand		81%	136	The Ha
137	Design and Arts College of NZ Ltd		81%	137	Design
138	NZ College of Early Childhood Education		80%	138	Elite In
139	Waikato Institute of Education		80%	139	New Z
140	Adventure Education		80%	140	Hair to
141	Naturopathic College of New Zealand		80%	141	CPS T
142	New Zealand School of Education Limited		80%	142	Ardmo
143	Te Roopu A Iwi o Te Arawa		80%	143	Whitire
144	Polyethnic Institute of Studies		80%	144	Safety



This measure shows the proportion of students in a given year who complete a qualification.

Modian: 80%

		 80%
121	Techtorium NZ Institute of IT Ltd	73%
122	Literacy Aotearoa	73%
123	Te Roopu A Iwi o Te Arawa	73%
124	Taratahi Agricultural Training Centre	72%
125	Construction Trade Training Unit	72%
126	Workforce Development Limited	71%
127	Fairview Educational Services Limited	71%
128	Premier Hairdressing Academy	71%
129	Lotus Holistic Centre	71%
130	Solomon Group	71%
131	Tectra Limited	70%
132	The Sir Edmund Hillary Outdoor Pursuits	70%
133	Evolution School of Holistic Therapies	70%
134	Netcor Campus (NZ Education & Tourism)	70%
135	Onsite Education	70%
136	The Hairdressing Academy & Col of Beauty	69%
137	Design and Arts College of NZ Ltd	68%
138	Elite Int School Of Beauty Therapy	68%
139	New Zealand School of Education Limited	68%
140	Hair to Train	67%
141	CPS Training	67%
142	Ardmore Flying School	66%
143	Whitireia New Zealand Limited	65%
144	Safety N Action Limited	65%

Organisation Type: Private Training Establishment Year: 2013 Fund: Student Achievement Component

Student Progresssion to Higher Level Study

www.tec.govt.nz

This measure shows the proportion of students in a given year who progress to study at a higher level after completing a qualification at levels 1 - 4.

		Mediar
121	Taruna College	
122	Blueprint for Learning	
123	Target Education	
124	Premier Hairdressing Academy	
125	Safety 'n Action Limited	
126	Mr Barber Training Centre	
127	Wellcare Education Limited	
128	AMS Group Training	
129	International College of Camille	
130	Construction Trade Training Unit	
131	G & H Training	
132	Alpha Training Centre	
132	Ellipse Institute	
132	Fairview Educational Services Limited	
132	Framework Solutions Limited	
132	HLC	
132	New Zealand Tertiary College Limited	
132	Pacific Training Institute (PTI)	
132	Plant & Food Research	
132	Success Maker Education Centre	



This measure shows the proportion of students in a given year that complete a qualification or re-enrol at the same tertiary education organisation in the following year.

23%			Median:	77%
5%	121	Premier Hairdressing Academy		73%
5%	122	Quantum Education Group ES Ltd		73%
5%	123	Design and Arts College of NZ Ltd		73%
5%	124	Aronui Technical Training Centre		73%
5%	125	NZ College of Massage		72%
5%	126	Elliott Hairdressing Training Centre Ltd		72%
4%	127	Avonmore Tertiary Institute		72%
4%	128	Agriculture New Zealand		72%
3%	129	Bay of Plenty College of Homeopathy Ltd		71%
3%	129	Onsite Education		71%
2%	129	Sue's Computer Training Company		71%
0%	132	Carey Baptist College		71%
0%	133	Training For You Limited		71%
0%	134	Patricks School of Hairdressing Limited		71%
0%	134	Vet Nurse plus Limited		71%
0%	136	New Zealand Welding School		71%
0%	137	Waikato Institute for Leisure and Sport		71%
0%	138	Samala Robinson Academy Ltd		71%
0%	139	Raffles College of Design and Commerce		71%
0%	140	G & H Training		71%
	141	Whitireia New Zealand Limited		70%
	142	SAE Institute		69%
	143	The Learning Connexion Limited		68%
	144	Advanced Training Academy Limited		68%



Adventure Education

Successful Completion of Courses



This measure shows the proportion of courses in a given year that are successfully completed.

		Median:	85%		
145	Elite Int School Of Beauty Therapy		80%	145	DAS International Academy
146	New Zealand Welding School		80%	146	Gestalt Institute of NZ
147	Onsite Education		79%	147	SENZ Training and Employm
148	The Hairdressing Academy & Col of Beauty		79%	148	International Pacific College
149	ATC New Zealand		79%	149	Vet Nurse plus Limited
150	East Auckland Performing Arts Limited		78%	150	Crown Institute of Studies
151	SAE Institute		78%	151	VETEL
152	Aronui Technical Training Centre		78%	152	Action Adventure
153	Lotus Holistic Centre		78%	153	Samala Robinson Academy
154	Samala Robinson Academy Ltd		78%	154	Wellcare Education Limited
155	Lifeway College		77%	155	Alphacrucis International Col
156	G & H Training		77%	156	The Professional Bar & Rest
157	Training For You Limited		77%	157	Nelson Technical Institute Lte
158	National College of Security Personnel		75%	158	East Auckland Performing Ar
159	Anamata PTE - Whakatane		75%	159	BEST Pacific Institute of Edu
160	ІТТІ		75%	160	Te Kohanga Reo National Tr
161	Netcor Campus (NZ Education & Tourism)		75%	161	Te Kura Motuhake o Te Ataa
162	Hair to Train		74%	162	Pacific Training Institute (PTI
163	Avonmore Tertiary Institute		73%	163	National College of Security
164	Workforce Development Limited		73%	164	Royal Business College Limi
165	DAS International Academy		73%	165	Target Education
166	Gestalt Institute of NZ		72%	166	Future Skills Academy Limite
167	Alphacrucis International College		72%	167	Elliott Hairdressing Training (
168	Vet Nurse plus Limited		71%	168	Lifeway College



This measure shows the proportion of students in a given year who complete a qualification.

85%			Median:	80%	
80%	145	DAS International Academy		65%	
80%	146	Gestalt Institute of NZ		65%	
79%	147	SENZ Training and Employment Centre		65%	
79%	148	International Pacific College NZ		65%	
79%	149	Vet Nurse plus Limited		65%	
78%	150	Crown Institute of Studies		64%	
78%	151	VETEL		64%	
78%	152	Action Adventure		62%	
78%	153	Samala Robinson Academy Ltd		61%	
78%	154	Wellcare Education Limited		61%	
77%	155	Alphacrucis International College		59%	
77%	156	The Professional Bar & Restaurant School		58%	
77%	157	Nelson Technical Institute Ltd		58%	
75%	158	East Auckland Performing Arts Limited		58%	
75%	159	BEST Pacific Institute of Education Ltd		57%	
75%	160	Te Kohanga Reo National Trust Board		57%	
75%	161	Te Kura Motuhake o Te Ataarangi Inc		57%	
74%	162	Pacific Training Institute (PTI)		56%	
73%	163	National College of Security Personnel		55%	
73%	164	Royal Business College Limited		55%	
73%	165	Target Education		54%	
72%	166	Future Skills Academy Limited		54%	
72%	167	Elliott Hairdressing Training Centre Ltd		52%	
71%	168	Lifeway College		52%	

Organisation Type: Private Training Establishment Year: 2013 Fund: Student Achievement Component



www.tec.govt.nz

This measure shows the proportion of students in a given year who progress to study at a higher level after completing a qualification at levels 1 - 4.





This measure shows the proportion of students in a given year that complete a qualification or re-enrol at the same tertiary education organisation in the following year.

Median: 77%

		median.	11/0
145	New Zealand School of Education Limited		66%
146	Crown Institute of Studies		66%
147	Taratahi Agricultural Training Centre		66%
148	Fairview Educational Services Limited		65%
149	The Hairdressing Academy & Col of Beauty		65%
150	DAS International Academy		65%
151	Maata Waka Enterprises		65%
152	Waikato Institute of Education		64%
153	The Film School		64%
154	Workforce Development Limited		63%
155	Adventure Education		62%
156	Te Kohanga Reo National Trust Board		62%
157	NZ College of Early Childhood Education		62%
158	Aromaflex Academy		60%
159	East Auckland Performing Arts Limited		60%
159	Te Ata Hou Trust		60%
161	Elite Int School Of Beauty Therapy		59%
162	Queens Academic Group Limited		59%
163	Te Wananga Whare Tapere O Takitimu		59%
164	Te Kura Motuhake o Te Ataarangi Inc		58%
165	EastBay Rural Education Activities Inc.		58%
166	National College of Security Personnel		58%
167	ICL Business School		57%
168	The Professional Bar & Restaurant School		57%



Adventure Education

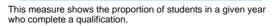
Successful Completion of Courses



Completion of Qualifications

This measure shows the proportion of courses in a given year that are successfully completed.

		Median:	85%		
169	Community Colleges New Zealand Ltd		71%	169	Naturopathic College
170	Premier Hairdressing Academy		71%	170	Queens Academic Gro
171	Agribusiness Training Limited		70%	171	Aperfield Montessori T
172	Te Kohanga Reo National Trust Board		70%	172	Trade Education Limit
173	BEST Pacific Institute of Education Ltd		70%	173	Southern Wings Limite
174	Waikato Aero Club (Inc)		69%	174	HLC
175	The Professional Bar & Restaurant School		68%	175	Bay of Plenty College
176	EastBay Rural Education Activities Inc.		68%	176	Media Design School
177	Future Skills Academy Limited		67%	177	Maata Waka Enterpris
178	Construction Trade Training Unit		67%	178	Success Maker Educa
179	Wellcare Education Limited		67%	179	ІТТІ
180	Success Maker Education Centre		67%	180	Mara Marketing Limite
181	Whitireia New Zealand Limited		66%	181	Aromaflex Academy
182	SENZ Training and Employment Centre		66%	182	New Zealand College
183	Trade Education Limited		65%	183	International Aviation
184	Mara Marketing Limited		65%	184	National Council of YM
185	VETEL		64%	185	Queenstown Resort C
186	ICL Business School		62%	186	Te Wananga Whare T
187	Te Wananga Whare Tapere O Takitimu		61%	187	Travel Careers & Train
188	Elliott Hairdressing Training Centre Ltd		52%	188	Laidlaw College Incorp
189	Pacific Training Institute (PTI)		51%	189	New Zealand Playcen
190	KAAT Trust		50%	190	Airways Training Cent
191	Alphacrucis Limited		43%	190	AMES Training and R
192	The Film School		42%	190	Computer Power (NZ)



Modian: 80%

%			Median:	80%
%	169	Naturopathic College of New Zealand		51%
%	170	Queens Academic Group Limited		49%
%	171	Aperfield Montessori Trust		49%
%	172	Trade Education Limited		46%
%	173	Southern Wings Limited		42%
%	174	HLC		40%
%	175	Bay of Plenty College of Homeopathy Ltd		40%
%	176	Media Design School Limited		39%
%	177	Maata Waka Enterprises		39%
%	178	Success Maker Education Centre		39%
%	179	ІТТІ		38%
%	180	Mara Marketing Limited		37%
%	181	Aromaflex Academy		31%
%	182	New Zealand College of Chinese Medicine		26%
%	183	International Aviation Academy of NZ Ltd		23%
%	184	National Council of YMCAs of New Zealand		23%
%	185	Queenstown Resort College		17%
%	186	Te Wananga Whare Tapere O Takitimu		15%
%	187	Travel Careers & Training Limited		4%
!%	188	Laidlaw College Incorporated		3%
%	189	New Zealand Playcentre Federation Inc		2%
1%	190	Airways Training Centre		
%	190	AMES Training and Resource Centre Ltd		
!%	190	Computer Power (NZ) Ltd (Spherion)		

Organisation Type: **Private Training Establishment** Year: **2013** Fund: **Student Achievement Component**



www.tec.govt.nz

This measure shows the proportion of students in a given year who progress to study at a higher level after completing a qualification at levels 1 - 4.





This measure shows the proportion of students in a given year that complete a qualification or re-enrol at the same tertiary education organisation in the following year.

	Median:	77%
Catholic Institute of Aotearoa NZ		56%
Alphacrucis International College		56%
Aperfield Montessori Trust		53%
Agribusiness Training Limited		52%
Ardmore Flying School		52%
Lotus Holistic Centre		51%
Airways Training Centre		50%
Nelson Technical Institute Ltd		49%
BEST Pacific Institute of Education Ltd		48%
Community Colleges New Zealand Ltd		47%
English Teaching College		47%
Alphacrucis Limited		43%
Mara Marketing Limited		43%
North Shore Language School		43%
Pacific Training Institute (PTI)		42%
The NZ School of Travel & Tourism		40%
Naturopathic College of New Zealand		39%
Advance Training Centres		39%
Stotts Correspondence Education Ltd		37%
Literacy Aotearoa		36%
Success Maker Education Centre		35%
Metro Training Services (MTS)		32%
PEI		29%
EnterpriseMIT		20%



Adventure Education

Organisation Type: Private Training Establishment Year: 2013 Fund: Student Achievement Component


Successful Completion of Courses



Completion of Qualifications

This measure shows the proportion of courses in a given year that are successfully completed.

		Median:	85%	
193	National Council of YMCAs of New Zealand		35%	190
194	AMES Training and Resource Centre Ltd		33%	190
195	Metro Training Services (MTS)		32%	190
196	The NZ School of Travel & Tourism		27%	190
197	Ecumenical Board of Theological Studies		25%	190
198	Travel Careers & Training Limited		4%	190
199	Computer Power (NZ) Ltd (Spherion)		3%	190
200	Ellipse Institute		0%	190
200	Mahurangi Technical Institute		0%	190
200	Plant & Food Research		0%	190
200	Te Kotahitanga Training		0%	190



190	CTC Aviation Training (NZ) Limited
190	Ecumenical Board of Theological Studies
190	Ellipse Institute
190	Helicopter Flight Training Limited
190	Mahurangi Technical Institute
190	Metro Training Services (MTS)
190	New Zealand Inst of Fashion Tech Ltd
190	Plant & Food Research
190	Te Kotahitanga Training
190	The Film School

The NZ School of Travel & Tourism



www.tec.govt.nz

This measure shows the proportion of students in a given year who progress to study at a higher level after completing a qualification at levels 1 - 4.





This measure shows the proportion of students in a given year that complete a qualification or re-enrol at the same tertiary education organisation in the following year.

> Median: 77% 19% 19% 17% 9% 5% 0%

> > 0%

193	New Zealand Playcentre Federation Inc
194	Ellipse Institute
195	Framework Solutions Limited
196	Computer Power (NZ) Ltd (Spherion)
197	Te Whare Wananga O Te Pihopatanga
198	Chubb Training Solutions

- 198 Ecumenical Board of Theological Studies 0%
- 198 Plant & Food Research 0%
- 198 Taranaki Educare 0% 198 0%
- Waikato Aero Club (Inc) 198 Workbase





www.tec.govt.nz/tertiary-sector/performance-information

Adventure Education

Organisation Type: **Private Training Establishment** Year: **2013** Fund: **Youth Guarantee**

Information is not available for this organisation.