

The Private Training Establishment sector

Year: 2013

Fund: Student Achievement



Level 1-2 76% Level 3-4 82% Level 5-6 82% Level 7-8 87%

This measure shows the proportion of courses in a given year that are successfully completed.



Completion of Qualifications

 Level 1-2
 67%

 Level 3-4
 79%

 Level 5-6
 75%

 Level 7-8
 93%

 Level 9-10
 44%

This measure shows the proportion of students in a given year who complete a qualification.



Level 2 25% Level 3 33% Level 4 21%

into maker to net arailable for the level group.

This measure shows the proportion of students in a given year who progress to study at a higher level after completing a qualification at levels 1 - 4.



This measure shows the proportion of students in a given year that complete a qualification or re-enrol at the same tertiary education organisation in the following year.

About the Private Training Establishment sector Government expectations of the Private Training Establishment sector

In 2013 the TEC funded 198 Private Training Establishments (PTEs) through its Student Achievement Component fund...

.The size and characteristics of PTEs vary. Smaller specialised PTEs may offer a single qualification for fewer than 20 equivalent full-time students (EFTS). The largest PTEs may offer a range of qualifications to over a thousand EFTS. For these reasons comparing PTEs may be difficult.

The government expects PTEs to:

- Work with employers to ensure provision meets employment and industry needs
- Get at-risk young people into a career or further education
- Enable Maori and Pasifika learners to progress from foundation level education to higher levels of learning
- Improve adult literacy and numeracy

Tertiary Education Strategy

The Tertiary Education Strategy (TES) sets high expectations for TEO performance and prioritises an outcomes focus especially for industry, Maori and Pasifika learners and at risk young people.

Context

Number of students in total: 48,070

Number of equivalent full- time student places: 27,889

Student ethnicity*		Level of study						
European	53%	Level 1-2	6%					
Maori	29%	Level 3-4	47%					
Pacific	18%	Level 5-6	30%					
Asian	9%	Level 7-8	16%					
Other	4%	Level 9-10	0%					

*Total may exceed 100% as some students identify with more than one ethnicity.

Disclaimer: The results in this report are generated from data submitted by Tertiary Education Organisations. While efforts have been made to verify the information, the Tertiary Education Commission does not attest to the accuracy or completeness of the results.

Report Version: 1
Asset ID: M0001v01





EastBay Rural Education Activities Inc.

Organisation Type: Private Training Establishment Year: 2013 Fund: Student Achievement Component




This measure shows the proportion of courses in a given year that are successfully completed.



This measure shows the proportion of students in a given year who complete a qualification.



This measure shows the proportion of students in a given year who progress to study at a higher level after completing a qualification at levels 1 - 4.



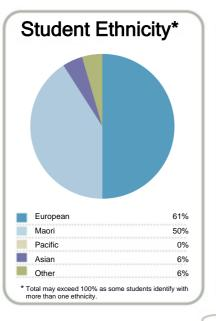
This measure shows the proportion of students in a given year that complete a qualification or re-enrol at the same tertiary education organisation in the following year.

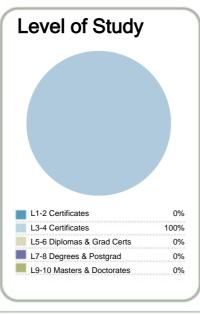
Context

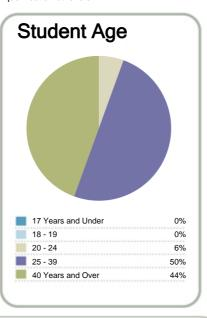
EFTS*: 10 Students: 18

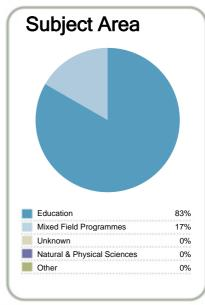
Further information about student characteristics may be available on the organisation's website.

* Number of equivalent full time students











Contacts

http://www.eastbayreap.org.nz

Disclaimer: The results in this report are generated from data submitted by Tertiary Education Organisations. While efforts have been made to verify the information, the Tertiary Education Commission does not attest to the accuracy or completeness of the results.

Report Name: TEC-009967-2013-G001-Educational Performance Indicators-20140623 closed SAC.pdf Report Version: 2 Page Title: Educational Performance & Contextual Information Date/Time Created: 20/07/2014 - 10:55 Asset ID: M0002v02

Cutoff Type: Closed Date Effective: 23 June, 2014





EastBay Rural Education Activities Inc.

Organisation Type: **Private Training Establishment**Year: **2013** Fund: **Student Achievement Component**



This measure shows the proportion of courses in a given year that are successfully completed.



Completion of **Qualifications**

This measure shows the proportion of students in a given year who complete a qualification.



Student Progresssion to Higher Level Study

This measure shows the proportion of students in a given year who progress to study at a higher level after completing a qualification at levels 1 - 4.



This measure shows the proportion of students in a given year that complete a qualification or re-enrol at the same tertiary education organisation in the following year.

							quali	ilicati
	r	Median:	85%		Median	n: 80%		
1	Helicopter Flight Training Limited		100%	1	Agribusiness Training Limited	100%	1	Laid
1	Manaakitanga Aotearoa Charitable Trust		100%	1	Air Hawke's Bay Ltd	100%	2	Man
1	New Zealand School of Radio Limited		100%	1	AIS St Helens	100%	3	Whi
1	New Zealand Training Centre		100%	1	Alphacrucis Limited	100%	4	Pete
1	Palmerston North School of Design Ltd		100%	1	AMS Group Training	100%	5	ACC
1	Pathways Bible and Mission College		100%	1	College of Law NZ	100%	6	NZ S
1	Rapu Ki Rua Institute		100%	1	Eastwest Coll of Intercultural Studies	100%	7	Hun
1	Royal Business College Limited		100%	1	EDENZ Colleges Ltd	100%	8	Patr
1	Safety N Action Limited		100%	1	EnterpriseMIT	100%	9	The
1	Safety 'n Action Limited		100%	1	ICL Business School	100%	10	Alph
1	Taranaki Educare		100%	1	Institute of Professional Legal Studies	100%	11	New
1	Te Ata Hou Trust		100%	1	Kyrewood Equestrian Centre Limited	100%	12	New
13	Eastwest Coll of Intercultural Studies		99%	1	Nelson Aviation College	100%	13	The
14	Techtorium NZ Institute of IT Ltd		99%	1	New Zealand College of Chiropractic	100%	14	Fait
15	NZ School of Outdoor Studies Limited		99%	1	New Zealand Management Academies	100%	14	Lotu
16	Literacy Aotearoa		99%	1	New Zealand School of Radio Limited	100%	14	Te A
17	New Zealand College of Chiropractic		98%	1	New Zealand Tertiary College Limited	100%	17	Te \
18	College of Law NZ		97%	1	New Zealand Training Centre	100%	18	Mar
19	Alpha Training Centre		97%	1	North Shore International Academy (NSIA)	100%	19	Des
20	NZ Inst of Electrolysis & Beauty Therapy		96%	1	North Shore Language School	100%	20	Inter
21	The College of Future Learning NZ Ltd		96%	1	NZ College of Massage	100%	21	Serv
22	South Pacific Bible College		95%	1	NZ School of Acupuncture & TCM	100%	22	Exc
23	Peter Minturn (NZ) Goldsmith School		95%	1	Pacific Int Hotel Management School Ltd	100%	23	Alph
24	Nelson Aviation College		95%	1	Palmerston North School of Design Ltd	100%	24	The

1	Laidlaw College Incorporated	95%	1	Evolution School of Holisti
2	Manaakitanga Aotearoa Charitable Trust	90%	1	KAAT Trust
3	Whitecliffe College of Arts and Design	88%	1	Manaakitanga Aotearoa C
4	Peter Minturn (NZ) Goldsmith School	83%	1	Nelson Aviation College
5	ACG Yoobee School of Design.	81%	1	Skills 4 Work Incorporated
6	NZ School of Outdoor Studies Limited	80%	1	Southern Wings Limited
7	Hungry Creek Art and Crafts School	67%	1	Trinity Methodist Theologi
8	Patricks School of Hairdressing Limited	65%	8	College of Law NZ
9	The Sir Edmund Hillary Outdoor Pursuits	64%	9	New Zealand College of C
10	Alphacrucis Limited	63%	10	NZ School of Outdoor Stu
11	New Zealand Management Academies	58%	11	Techtorium NZ Institute of
12	New Zealand Career College Ltd	57%	12	HLC
13	The Learning Connexion Limited	55%	13	Institute of Professional Le
14	Faith Bible College	50%	14	Air Hawke's Bay Ltd
14	Lotus Holistic Centre	50%	15	Toi Whakaari: NZ Drama
14	Te Ata Hou Trust	50%	16	International Aviation Acad
17	Te Wananga Takiura	49%	17	Mr Barber Training Centre
18	Martin-Hautus	47%	18	EDENZ Colleges Ltd
19	Design and Arts College of NZ Ltd	45%	19	Eastwest Coll of Intercultu
20	International Travel College of NZ	44%	20	Sir George Seymour Colle
21	Servilles Academy Limited	43%	21	Travel Careers & Training
22	Excel Ministries - Performing Arts	42%	22	Kyrewood Equestrian Cer
23	Alphacrucis International College	41%	23	South Seas Film & Televis
24	The Hairdressing College	41%	24	Academy of Diving Trust

euu	cation organisation in the following year.		
		Median:	77%
1	Evolution School of Holistic Therapies		100%
1	KAAT Trust		100%
1	Manaakitanga Aotearoa Charitable Trust		100%
1	Nelson Aviation College		100%
1	Skills 4 Work Incorporated		100%
1	Southern Wings Limited		100%
1	Trinity Methodist Theological College		100%
8	College of Law NZ		98%
9	New Zealand College of Chiropractic		98%
10	NZ School of Outdoor Studies Limited		97%
11	Techtorium NZ Institute of IT Ltd		96%
12	HLC		96%
13	Institute of Professional Legal Studies		96%
14	Air Hawke's Bay Ltd		96%
15	Toi Whakaari: NZ Drama School		95%
16	International Aviation Academy of NZ Ltd		94%
17	Mr Barber Training Centre		93%
18	EDENZ Colleges Ltd		93%
19	Eastwest Coll of Intercultural Studies		93%
20	Sir George Seymour College		93%
21	Travel Careers & Training Limited		93%
22	Kyrewood Equestrian Centre Limited		92%
23	South Seas Film & Television School Ltd		91%

Disclaimer: The results in this report are generated from data submitted by Tertiary Education Organisations. While efforts have been made to verify the information, the Tertiary Education Commission does not attest to the accuracy or completeness of the results.





EastBay Rural Education Activities Inc.

Organisation Type: Private Training Establishment Year: 2013 Fund: Student Achievement Component



This measure shows the proportion of courses in a given year that are successfully completed.



Completion of Qualifications

This measure shows the proportion of students in a given year who complete a qualification.



This measure shows the proportion of students in a given year who progress to study at a higher level after completing a qualification at levels 1 - 4.



This measure shows the proportion of students in a given year that complete a qualification or re-enrol at the same tertiary education organisation in the following year.

		Median:	85%			Median:	80%
25	Institute of Professional Legal Studies		95%	1	Pathways Bible and Mission College		100%
26	Patricks School of Hairdressing Limited		95%	1	Quantum Education Group QT Limited		100%
27	Quantum Education Group Limited		95%	1	Raffles College of Design and Commerce		100%
28	Quantum Education Group QT Limited		95%	1	Rangi Ruru Early Childhood College		100%
29	North Shore International Academy (NSIA)		94%	1	Rapu Ki Rua Institute		100%
30	School of Business Ltd		94%	1	Safety 'n Action Limited		100%
31	Toi Whakaari: NZ Drama School		94%	1	South Pacific Bible College		100%
32	Rangi Ruru Early Childhood College		94%	1	South Pacific College of Natural Medicin		100%
33	North Shore Language School		94%	1	Te Tari Puna Ora O Aotearoa/NZ Childcare		100%
34	Tectra Limited		94%	1	The College of Future Learning NZ Ltd		100%
35	Ardmore Flying School		94%	1	The Cut Above Academy Limited		100%
36	Quantum Education Group ES Ltd		94%	1	Tipu Ora		100%
37	Pacific Int Hotel Management School Ltd		94%	1	Training For You Limited		100%
38	CTC Aviation Training (NZ) Limited		93%	1	Trinity Methodist Theological College		100%
39	EnterpriseMIT		93%	1	Waikato Aero Club (Inc)		100%
40	Martin-Hautus		93%	1	Whitecliffe College of Arts and Design		100%
41	Auckland City Training School		93%	41	NZ School of Outdoor Studies Limited		99%
42	Mr Barber Training Centre		93%	42	Blueprint for Learning		99%
43	New Zealand College of Chinese Medicine		93%	43	Skills 4 Work Incorporated		99%
44	Sir George Seymour College		93%	44	Good Shepherd College - Te Hepara Pai		97%
45	Harrington\Vaughan Academy of Hairdress		92%	45	Sir George Seymour College		97%
46	CPS Training		92%	46	Toi Whakaari: NZ Drama School		96%
47	Whitecliffe College of Arts and Design		92%	47	NZ Inst of Electrolysis & Beauty Therapy		96%
48	South Seas Film & Television School Ltd		92%	48	Patricks School of Hairdressing Limited		96%

	·	Median:	23%		
25	Advanced Training Academy Limited		40%	25	Blueprint fo
25	AIS St Helens		40%	26	The Hairdre
25	Computer Power (NZ) Ltd (Spherion)		40%	27	NZ Inst of I
25	Palmerston North School of Design Ltd		40%	28	School of E
25	Te Kura Motuhake o Te Ataarangi Inc		40%	29	Ministry Tr
30	Academy Group (NZ) Limited		40%	30	The Sir Ed
31	ITTI		39%	31	Harrington'
32	New Zealand Welding School		38%	31	New Zeala
33	Naturopathic College of New Zealand		37%	33	Te Tari Pu
34	Sir George Seymour College		37%	34	Taruna Co
35	Advance Training Centres		36%	35	Queenstov
35	Praxis		36%	36	Waikato So
37	Travel Careers & Training Limited		36%	37	Animation
38	The College of Future Learning NZ Ltd		35%	38	AMES Trai
39	Lifeway College		34%	39	Alpha Trair
40	Workforce Development Limited		34%	40	ITTI
41	BEST Pacific Institute of Education Ltd		34%	41	Pathways I
42	English Teaching College		33%	42	Peter Minto
42	Raffles College of Design and Commerce		33%	43	New Zeala
44	Avonmore Tertiary Institute		32%	44	Rangi Ruru
45	Ministry Training College Of Nz		32%	45	Quantum E
46	Agriculture New Zealand		31%	46	South Paci
47	Turanga Ararau		31%	47	South Paci
48	Evolution School of Holistic Therapies		31%	48	Praxis

Median: 77% for Learning 91% dressing College 91% 91% Electrolysis & Beauty Therapy Business Ltd 90% raining College Of Nz 90% dmund Hillary Outdoor Pursuits n\Vaughan Academy of Hairdress 89% land School of Radio Limited 89% una Ora O Aotearoa/NZ Childcare 89% ollege 89% wn Resort College 89% School of Hairdressing Limited 88% College New Zealand Limited 88% aining and Resource Centre Ltd 88% ining Centre 88% 87% Bible and Mission College turn (NZ) Goldsmith School 86% and Tertiary College Limited 86% ru Early Childhood College 86% Education Group QT Limited 86% cific Bible College cific College of Natural Medicin 86%

Disclaimer: The results in this report are generated from data submitted by Tertiary Education Organisations. While efforts have been made to verify the information, the Tertiary Education Commission does not attest to the accuracy or completeness of the results.





EastBay Rural Education Activities Inc.

Organisation Type: **Private Training Establishment**Year: **2013** Fund: **Student Achievement Component**



This measure shows the proportion of courses in a given year that are successfully completed.



Completion of **Qualifications**

This measure shows the proportion of students in a given year who complete a qualification.



This measure shows the proportion of students in a given year who progress to study at a higher level after completing a qualification at levels 1 - 4.



This measure shows the proportion of students in a given year that complete a qualification or re-enrol at the same tertiary education organisation in the following year.

						qual	ification at levels 1 - 4.		
	Median:	85%		Median	n: 80%		Me	edian:	239
49	New Zealand Inst of Fashion Tech Ltd	92%	49	Anamata PTE - Whakatane	95%	49	Harrington\Vaughan Academy of Hairdress		30%
50	Land Based Training Limited	92%	50	The Learning Connexion Limited	95%	50	Academy of Diving Trust		30%
51	Blueprint for Learning	91%	51	Alpha Training Centre	94%	51	New Zealand School of Education Limited		30%
52	Good Shepherd College - Te Hepara Pai	91%	52	Wellpark College	93%	52	Tipu Ora		29%
53	People Potential Limited	91%	53	ATC New Zealand	93%	53	The Hairdressing Academy & Col of Beauty		29%
54	Kyrewood Equestrian Centre Limited	91%	54	Mr Barber Training Centre	92%	54	Auckland City Training School		28%
55	Air Hawke's Bay Ltd	91%	55	Manaakitanga Aotearoa Charitable Trust	91%	54	New Zealand Inst of Fashion Tech Ltd		289
56	New Zealand Tertiary College Limited	90%	56	Porse ECE Training (NZ) Limited	91%	56	Action Adventure		28%
57	Te Kura Motuhake o Te Ataarangi Inc	90%	57	Land Based Training Limited	91%	57	Mara Marketing Limited		28%
58	Academy of Diving Trust	90%	58	Te Ata Hou Trust	91%	58	EastBay Rural Education Activities Inc.		279
59	Aperfield Montessori Trust	90%	59	Ashton Warner Nanny Academy	91%	59	New Zealand Institute of Sport		279
60	Animation College New Zealand Limited	89%	60	Harrington\Vaughan Academy of Hairdress	91%	60	DAS International Academy		279
61	New Zealand Management Academies	89%	61	Peter Minturn (NZ) Goldsmith School	90%	61	The Cut Above Academy Limited		27%
62	Faith Bible College	89%	62	Auckland City Training School	90%	62	Quantum Education Group ES Ltd		27%
63	South Pacific College of Natural Medicin	89%	63	NZ College of Early Childhood Education	90%	63	Training For You Limited		26%
64	NZ School of Food and Wine Ltd	89%	64	Community Colleges New Zealand Ltd	90%	64	NZ Institute of Education 2007 Limited		26%
65	Southern Wings Limited	89%	65	Advanced Training Academy Limited	88%	65	Onsite Education		25%
66	New Zealand Career College Ltd	89%	66	People Potential Limited	88%	66	Anamata PTE - Whakatane		259
67	Academy Group (NZ) Limited	89%	67	International College of Camille	88%	67	Adventure Education		249
68	EDENZ Colleges Ltd	89%	68	Academy Group (NZ) Limited	88%	68	NZ College of Massage		24%
69	Vineyard College	89%	69	School of Business Ltd	87%	69	The Professional Bar & Restaurant School		24%
70	International Aviation Academy of NZ Ltd	89%	70	Carey Baptist College	87%	70	Corporate Academy Group		23%
71	Evolution School of Holistic Therapies	89%	71	Vineyard College	87%	71	ATC New Zealand		23%
72	Action Adventure	89%	72	Waikato Institute for Leisure and Sport	87%	72	People Potential Limited		23%

•					0		
		Median:	23%			Median:	77%
49	Harrington\Vaughan Academy of Hairdress		30%	49	Porse ECE Training (NZ) Limited		85%
50	Academy of Diving Trust		30%	50	Te Wananga Takiura		85%
51	New Zealand School of Education Limited		30%	51	Solomon Group		85%
52	Tipu Ora		29%	51	Vineyard College		85%
53	The Hairdressing Academy & Col of Beauty		29%	53	International Pacific College NZ		85%
54	Auckland City Training School		28%	54	The Cut Above Academy Limited		84%
54	New Zealand Inst of Fashion Tech Ltd		28%	55	Ashton Warner Nanny Academy		84%
56	Action Adventure		28%	56	Good Shepherd College - Te Hepara Pai		84%
57	Mara Marketing Limited		28%	57	Mahurangi Technical Institute		84%
58	EastBay Rural Education Activities Inc.		27%	58	Tipu Ora		84%
59	New Zealand Institute of Sport		27%	59	New Zealand Inst of Fashion Tech Ltd		83%
60	DAS International Academy		27%	60	Servilles Academy Limited		83%
61	The Cut Above Academy Limited		27%	61	Hair to Train		83%
62	Quantum Education Group ES Ltd		27%	62	NZ Graduate School of Education Limited		83%
63	Training For You Limited		26%	63	ACG Yoobee School of Design.		83%
64	NZ Institute of Education 2007 Limited		26%	64	Safety 'n Action Limited		83%
65	Onsite Education		25%	65	Palmerston North School of Design Ltd		83%
66	Anamata PTE - Whakatane		25%	66	International College of Camille		82%
67	Adventure Education		24%	67	AIS St Helens		82%
68	NZ College of Massage		24%	68	Whitecliffe College of Arts and Design		82%
69	The Professional Bar & Restaurant School		24%	69	Media Design School Limited		82%
70	Corporate Academy Group		23%	70	People Potential Limited		82%
71	ATC New Zealand		23%	71	New Zealand Career College Ltd		82%
72	People Potential Limited		23%	72	AMS Group Training		82%

Disclaimer: The results in this report are generated from data submitted by Tertiary Education Organisations. While efforts have been made to verify the information, the Tertiary Education Commission does not attest to the accuracy or completeness of the results.

Date Effective: 23 June, 2014 Date/Time Created: 20/07/2014 - 10:55

Cutoff Type: Closed





EastBay Rural Education Activities Inc.

Organisation Type: Private Training Establishment Year: 2013 Fund: Student Achievement Component



This measure shows the proportion of courses in a given year that are successfully completed.



Completion of Qualifications

This measure shows the proportion of students in a given year who complete a qualification.



This measure shows the proportion of students in a given year who progress to study at a higher level after completing a qualification at levels 1 - 4.



This measure shows the proportion of students in a given year that complete a qualification or re-enrol at the same tertiary education organisation in the following year.

Median: 77% 82%

> 82% 82%

> 82% 82%

> 82% 82% 81%

81% 81%

80% 80% 80% 79% 79% 79% 79%

78%

78%

	Me	edian:	85%		Medi	an: 80%
73	Crown Institute of Studies		89%	73	Excel Ministries - Performing Arts	86%
74	Ashton Warner Nanny Academy		89%	74	NZ School of Food and Wine Ltd	86%
75	Bethlehem Institute Limited		88%	75	International Travel College of NZ	86%
76	Tipu Ora		88%	76	Academy of Diving Trust	86%
77	Queens Academic Group Limited		88%	77	Te Wananga Takiura	86%
78	The Cut Above Academy Limited		88%	78	New Zealand Career College Ltd	86%
79	Te Wananga Takiura		88%	79	Corporate Academy Group	86%
80	Te Tari Puna Ora O Aotearoa/NZ Childcare		88%	80	Taruna College	86%
81	Sue's Computer Training Company		87%	81	Quantum Education Group ES Ltd	85%
82	Praxis		87%	82	Aronui Technical Training Centre	85%
83	International College of Camille		87%	83	South Seas Film & Television School Ltd	85%
84	Laidlaw College Incorporated		87%	84	Animation College New Zealand Limited	85%
85	Waikato School of Hairdressing Limited		87%	85	Ministry Training College Of Nz	85%
86	New Zealand Skydiving School Ltd		86%	86	ACG Yoobee School of Design.	83%
87	New Zealand Institute of Sport		86%	87	Faith Bible College	83%
88	Raffles College of Design and Commerce		86%	88	Sue's Computer Training Company	83%
89	Waikato Institute for Leisure and Sport		86%	89	The Hairdressing College	83%
90	Air New Zealand Aviation Institute		86%	90	Waikato School of Hairdressing Limited	83%
91	Carey Baptist College		86%	91	EastBay Rural Education Activities Inc.	81%
92	Advanced Training Academy Limited		86%	92	New Zealand Skydiving School Ltd	81%
93	The Sir Edmund Hillary Outdoor Pursuits		86%	93	NZ Institute of Education 2007 Limited	81%
94	International Pacific College NZ		86%	94	New Zealand Institute of Sport	81%
95	HLC		86%	95	Praxis	80%
96	Trinity Methodist Theological College		86%	96	G & H Training	80%

	M	ledian:	23%		
73	Auckland Hotel & Chefs Training School		22%	73	MSL Training Ltd
73	MSL Training Ltd		22%	73	NZ School of Food and Wine Ltd
73	New Zealand College of Chinese Medicine		22%	73	Te Roopu A Iwi o Te Arawa
73	Te Roopu A Iwi o Te Arawa		22%	76	NZ School of Acupuncture & TCM
73	Wellington Nannies College Limited		22%	77	Construction Trade Training Unit
78	Quantum Education Group Limited		22%	78	Gestalt Institute of NZ
79	Hair to Train		22%	79	Excel Ministries - Performing Arts
80	Ashton Warner Nanny Academy		21%	80	Academy Group (NZ) Limited
81	Learning Post Ltd		20%	81	Land Based Training Limited
82	Netcor Campus (NZ Education & Tourism)		19%	81	Pacific Int Hotel Management School Ltd
83	PEI		19%	83	Bethlehem Institute Limited
84	Elliott Hairdressing Training Centre Ltd		18%	83	Hungry Creek Art and Crafts School
85	Quantum Education Group QT Limited		18%	85	Air New Zealand Aviation Institute
86	Metro Training Services (MTS)		18%	86	Wellcare Education Limited
87	North Shore Language School		18%	87	Target Education
88	Waikato School of Hairdressing Limited		17%	88	Ag Challenge Limited
89	Rapu Ki Rua Institute		16%	89	Wellington Nannies College Limited
90	EDENZ Colleges Ltd		15%	90	New Zealand Training Centre
91	Te Kohanga Reo National Trust Board		15%	91	Action Adventure
92	Tectra Limited		15%	92	The National School of Aesthetics
93	Taratahi Agricultural Training Centre		15%	93	Wellpark College
94	Vineyard College		14%	94	Lifeway College
95	Waikato Institute for Leisure and Sport		14%	95	Faith Bible College
96	Aromaflex Academy		14%	96	Anamata PTE - Whakatane

Disclaimer: The results in this report are generated from data submitted by Tertiary Education Organisations. While efforts have been made to verify the information, the Tertiary Education Commission does not attest to the accuracy or completeness of the results.

Report Name: TEC-009967-2013-G001-Educational Performance Indicators-20140623 closed SAC.pdf Report Version: 2 Page Title: Educational Performance & Contextual Information Asset ID: M0004v02 Date/Time Created: 20/07/2014 - 10:55

Cutoff Type: Closed Date Effective: 23 June, 2014





EastBay Rural Education Activities Inc.

Organisation Type: Private Training Establishment Year: 2013 Fund: Student Achievement Component



This measure shows the proportion of courses in a given year that are successfully completed.



Completion of Qualifications

This measure shows the proportion of students in a given year who complete a qualification.



This measure shows the proportion of students in a given year who progress to study at a higher level after completing a



This measure shows the proportion of students in a given year that complete a qualification or re-enrol at the same tertiary

							qual	ification at levels 1 - 4.			edu	ucation organisation in the following year.		
	Media	an: 85%		I	Median:	80%			Median:	23%			Median:	77%
97	Catholic Institute of Aotearoa NZ	86%	97	Taranaki Educare		80%	97	Crown Institute of Studies		13%	97	CPS Training		78%
98	AMS Group Training	86%	98	Auckland Hotel & Chefs Training School		79%	98	Whitireia New Zealand Limited		13%	98	North Shore International Academy (NSIA)		78%
99	NZ School of Acupuncture & TCM	86%	99	New Zealand Welding School		79%	99	Agribusiness Training Limited		12%	99	NZ Institute of Education 2007 Limited		78%
100	NZ Institute of Education 2007 Limited	86%	100	Air New Zealand Aviation Institute		79%	100	National College of Security Personnel		11%	100	Rapu Ki Rua Institute		77%
101	Airways Training Centre	85%	101	Advance Training Centres		79%	101	School of Business Ltd		11%	101	Auckland Hotel & Chefs Training School		77%
102	The Learning Connexion Limited	85%	102	Bethlehem Institute Limited		79%	102	Nelson Technical Institute Ltd		11%	102	Quantum Education Group Limited		77%
103	Porse ECE Training (NZ) Limited	85%	103	Waikato Institute of Education		79%	103	Samala Robinson Academy Ltd		10%	103	Laidlaw College Incorporated		77%
104	Servilles Academy Limited	85%	104	MSL Training Ltd		79%	104	Polyethnic Institute of Studies		10%	104	Polyethnic Institute of Studies		76%
105	International Travel College of NZ	85%	105	Quantum Education Group Limited		78%	104	Stotts Correspondence Education Ltd		10%	105	New Zealand Institute of Sport		76%
106	Taruna College	84%	106	Avonmore Tertiary Institute		78%	106	Air New Zealand Aviation Institute		10%	106	ATC New Zealand		76%
107	Bay of Plenty College of Homeopathy Ltd	84%	107	Servilles Academy Limited		78%	107	Waikato Institute of Education		10%	107	International Travel College of NZ		76%
108	Fairview Educational Services Limited	84%	108	NZ Graduate School of Education Limited		77%	108	Kyrewood Equestrian Centre Limited		9%	108	Netcor Campus (NZ Education & Tourism)		76%
109	Ag Challenge Limited	84%	109	Agriculture New Zealand		77%	108	NZ Inst of Electrolysis & Beauty Therapy		9%	109	The College of Future Learning NZ Ltd		76%
110	Maata Waka Enterprises	84%	110	Martin-Hautus		77%	108	Solomon Group		9%	110	Tectra Limited		76%
111	MSL Training Ltd	84%	111	SAE Institute		76%	111	New Zealand School of Radio Limited		8%	111	New Zealand College of Chinese Medicine		75%
112	Wellpark College	83%	112	Adventure Education		75%	112	Ag Challenge Limited		8%	112	New Zealand Management Academies		75%
113	The Hairdressing College	83%	113	Hungry Creek Art and Crafts School		75%	112	Elite Int School Of Beauty Therapy		8%	113	Corporate Academy Group		75%
114	Excel Ministries - Performing Arts	83%	114	Turanga Ararau		75%	114	Mahurangi Technical Institute		8%	113	CTC Aviation Training (NZ) Limited		75%
115	New Zealand Playcentre Federation Inc	83%	115	Catholic Institute of Aotearoa NZ		75%	115	Land Based Training Limited		7%	113	Martin-Hautus		75%
116	Queenstown Resort College	83%	116	The National School of Aesthetics		75%	116	Trade Education Limited		7%	113	Trade Education Limited		75%
117	AIS St Helens	83%	117	KAAT Trust		75%	117	Aronui Technical Training Centre		7%	117	Auckland City Training School		74%
118	Media Design School Limited	82%	118	English Teaching College		75%	118	NZ School of Food and Wine Ltd		7%	118	Royal Business College Limited		74%
119	Hungry Creek Art and Crafts School	82%	119	Polyethnic Institute of Studies		74%	119	Community Colleges New Zealand Ltd		6%	119	Turanga Ararau		74%
120	English Teaching College	82%	120	Ag Challenge Limited		74%	120	Porse ECE Training (NZ) Limited		6%	120	New Zealand Skydiving School Ltd		73%

Disclaimer: The results in this report are generated from data submitted by Tertiary Education Organisations. While efforts have been made to verify the information, the Tertiary Education Commission does not attest to the accuracy or completeness of the results.

Report Version: 2 Page Title: Educational Performance & Contextual Information Asset ID: M0004v02





EastBay Rural Education Activities Inc.

Organisation Type: Private Training Establishment Year: 2013 Fund: Student Achievement Component



This measure shows the proportion of courses in a given year that are successfully completed.



Completion of Qualifications

This measure shows the proportion of students in a given year who complete a qualification.

Student Progresssion to Higher Level Study

This measure shows the proportion of students in a given year who progress to study at a higher level after completing a qualification at levels 1 - 4.



This measure shows the proportion of students in a given year that complete a qualification or re-enrol at the same tertiary education organisation in the following year.

		Median:	85%			Median:	80%
121	Turanga Ararau		82%	121	Techtorium NZ Institute of IT Ltd		73%
122	NZ College of Massage		82%	122	Literacy Aotearoa		73%
123	Aromaflex Academy		82%	123	Te Roopu A Iwi o Te Arawa		73%
124	ACG Yoobee School of Design.		82%	124	Taratahi Agricultural Training Centre		72%
125	Auckland Hotel & Chefs Training School		82%	125	Construction Trade Training Unit		72%
126	The National School of Aesthetics		81%	126	Workforce Development Limited		71%
127	Target Education		81%	127	Fairview Educational Services Limited		71%
128	Advance Training Centres		81%	128	Premier Hairdressing Academy		71%
129	Skills 4 Work Incorporated		81%	129	Lotus Holistic Centre		71%
130	Corporate Academy Group		81%	130	Solomon Group		71%
131	NZ Graduate School of Education Limited		81%	131	Tectra Limited		70%
132	Taratahi Agricultural Training Centre		81%	132	The Sir Edmund Hillary Outdoor Pursuits		70%
133	Solomon Group		81%	133	Evolution School of Holistic Therapies		70%
134	Ministry Training College Of Nz		81%	134	Netcor Campus (NZ Education & Tourism)		70%
135	Nelson Technical Institute Ltd		81%	135	Onsite Education		70%
136	Agriculture New Zealand		81%	136	The Hairdressing Academy & Col of Beauty		69%
137	Design and Arts College of NZ Ltd		81%	137	Design and Arts College of NZ Ltd		68%
138	NZ College of Early Childhood Education		80%	138	Elite Int School Of Beauty Therapy		68%
139	Waikato Institute of Education		80%	139	New Zealand School of Education Limited		68%
140	Adventure Education		80%	140	Hair to Train		67%
141	Naturopathic College of New Zealand		80%	141	CPS Training		67%
142	New Zealand School of Education Limited		80%	142	Ardmore Flying School		66%
143	Te Roopu A Iwi o Te Arawa		80%	143	Whitireia New Zealand Limited		65%
144	Polyethnic Institute of Studies		80%	144	Safety N Action Limited		65%

	Median	: 23%
121	Taruna College	5%
122	Blueprint for Learning	5%
123	Target Education	5%
124	Premier Hairdressing Academy	5%
125	Safety 'n Action Limited	5%
126	Mr Barber Training Centre	5%
127	Wellcare Education Limited	4%
128	AMS Group Training	4%
129	International College of Camille	3%
130	Construction Trade Training Unit	3%
131	G & H Training	2%
132	Alpha Training Centre	0%
132	Ellipse Institute	0%
132	Fairview Educational Services Limited	0%
132	Framework Solutions Limited	0%
132	HLC	0%
132	New Zealand Tertiary College Limited	0%
132	Pacific Training Institute (PTI)	0%
132	Plant & Food Research	0%
132	Success Maker Education Centre	0%

eat	ication organisation in the following year.		
		Median:	77%
121	Premier Hairdressing Academy		73%
122	Quantum Education Group ES Ltd		73%
123	Design and Arts College of NZ Ltd		73%
124	Aronui Technical Training Centre		73%
125	NZ College of Massage		72%
126	Elliott Hairdressing Training Centre Ltd		72%
127	Avonmore Tertiary Institute		72%
128	Agriculture New Zealand		72%
129	Bay of Plenty College of Homeopathy Ltd		71%
129	Onsite Education		71%
129	Sue's Computer Training Company		71%
132	Carey Baptist College		71%
133	Training For You Limited		71%
134	Patricks School of Hairdressing Limited		71%
134	Vet Nurse plus Limited		71%
136	New Zealand Welding School		71%
137	Waikato Institute for Leisure and Sport		71%
138	Samala Robinson Academy Ltd		71%
139	Raffles College of Design and Commerce		71%
140	G & H Training		71%
141	Whitireia New Zealand Limited		70%
142	SAE Institute		69%
143	The Learning Connexion Limited		68%
144	Advanced Training Academy Limited		68%

Disclaimer: The results in this report are generated from data submitted by Tertiary Education Organisations. While efforts have been made to verify the information, the Tertiary Education Commission does not attest to the accuracy or completeness of the results.

Report Name: TEC-009967-2013-G001-Educational Performance Indicators-20140623 closed SAC.pdf Report Version: 2 Page Title: Educational Performance & Contextual Information Asset ID: M0004v02





EastBay Rural Education Activities Inc.

Organisation Type: Private Training Establishment Year: 2013 Fund: Student Achievement Component



This measure shows the proportion of courses in a given year that are successfully completed.



Completion of Qualifications

This measure shows the proportion of students in a given year who complete a qualification.

		Median:	85%			Median:	80%
145	Elite Int School Of Beauty Therapy		80%	145	DAS International Academy		65%
146	New Zealand Welding School		80%	146	Gestalt Institute of NZ		65%
147	Onsite Education		79%	147	SENZ Training and Employment Centre		65%
148	The Hairdressing Academy & Col of Beauty		79%	148	International Pacific College NZ		65%
149	ATC New Zealand		79%	149	Vet Nurse plus Limited		65%
150	East Auckland Performing Arts Limited		78%	150	Crown Institute of Studies		64%
151	SAE Institute		78%	151	VETEL		64%
152	Aronui Technical Training Centre		78%	152	Action Adventure		62%
153	Lotus Holistic Centre		78%	153	Samala Robinson Academy Ltd		61%
154	Samala Robinson Academy Ltd		78%	154	Wellcare Education Limited		61%
155	Lifeway College		77%	155	Alphacrucis International College		59%
156	G & H Training		77%	156	The Professional Bar & Restaurant School		58%
157	Training For You Limited		77%	157	Nelson Technical Institute Ltd		58%
158	National College of Security Personnel		75%	158	East Auckland Performing Arts Limited		58%
159	Anamata PTE - Whakatane		75%	159	BEST Pacific Institute of Education Ltd		57%
160	ΙΤΤΙ		75%	160	Te Kohanga Reo National Trust Board		57%
161	Netcor Campus (NZ Education & Tourism)		75%	161	Te Kura Motuhake o Te Ataarangi Inc		57%
162	Hair to Train		74%	162	Pacific Training Institute (PTI)		56%
163	Avonmore Tertiary Institute		73%	163	National College of Security Personnel		55%
164	Workforce Development Limited		73%	164	Royal Business College Limited		55%
165	DAS International Academy		73%	165	Target Education		54%
166	Gestalt Institute of NZ		72%	166	Future Skills Academy Limited		54%
167	Alphacrucis International College		72%	167	Elliott Hairdressing Training Centre Ltd		52%
168	Vet Nurse plus Limited		71%	168	Lifeway College		52%

Report Name: TEC-009967-2013-G001-Educational Performance Indicators-20140623 closed SAC.pdf



This measure shows the proportion of students in a given year who progress to study at a higher level after completing a qualification at levels 1 - 4.



This measure shows the proportion of students in a given year that complete a qualification or re-enrol at the same tertiary education organisation in the following year.

Median: 77% New Zealand School of Education Limited 66% Crown Institute of Studies 66% Taratahi Agricultural Training Centre 66% Fairview Educational Services Limited 65% The Hairdressing Academy & Col of Beauty 65% DAS International Academy Maata Waka Enterprises 65% Waikato Institute of Education 64% The Film School 64% Workforce Development Limited 63% Adventure Education 62% Te Kohanga Reo National Trust Board 62% NZ College of Early Childhood Education 62% Aromaflex Academy 60% East Auckland Performing Arts Limited 60% Te Ata Hou Trust 60% Elite Int School Of Beauty Therapy 59% Queens Academic Group Limited 59% Te Wananga Whare Tapere O Takitimu 59% Te Kura Motuhake o Te Ataarangi Inc EastBay Rural Education Activities Inc. 58% National College of Security Personnel ICL Business School 57% 168 The Professional Bar & Restaurant School

Disclaimer: The results in this report are generated from data submitted by Tertiary Education Organisations. While efforts have been made to verify the information, the Tertiary Education Commission does not attest to the accuracy or completeness of the results.

Report Version: 2 Asset ID: M0004v02





EastBay Rural Education Activities Inc.

Organisation Type: **Private Training Establishment**Year: **2013** Fund: **Student Achievement Component**



This measure shows the proportion of courses in a given year that are successfully completed.



Completion of Qualifications

This measure shows the proportion of students in a given year who complete a qualification.

		Median:	85%			Median:	80%
169	Community Colleges New Zealand Ltd		71%	169	Naturopathic College of New Zealand		51%
170	Premier Hairdressing Academy		71%	170	Queens Academic Group Limited		49%
171	Agribusiness Training Limited		70%	171	Aperfield Montessori Trust		49%
172	Te Kohanga Reo National Trust Board		70%	172	Trade Education Limited		46%
173	BEST Pacific Institute of Education Ltd		70%	173	Southern Wings Limited		42%
174	Waikato Aero Club (Inc)		69%	174	HLC		40%
175	The Professional Bar & Restaurant School		68%	175	Bay of Plenty College of Homeopathy Ltd		40%
176	EastBay Rural Education Activities Inc.		68%	176	Media Design School Limited		39%
177	Future Skills Academy Limited		67%	177	Maata Waka Enterprises		39%
178	Construction Trade Training Unit		67%	178	Success Maker Education Centre		39%
179	Wellcare Education Limited		67%	179	ITTI		38%
180	Success Maker Education Centre		67%	180	Mara Marketing Limited		37%
181	Whitireia New Zealand Limited		66%	181	Aromaflex Academy		31%
182	SENZ Training and Employment Centre		66%	182	New Zealand College of Chinese Medicine		26%
183	Trade Education Limited		65%	183	International Aviation Academy of NZ Ltd		23%
184	Mara Marketing Limited		65%	184	National Council of YMCAs of New Zealand		23%
185	VETEL		64%	185	Queenstown Resort College		17%
186	ICL Business School		62%	186	Te Wananga Whare Tapere O Takitimu		15%
187	Te Wananga Whare Tapere O Takitimu		61%	187	Travel Careers & Training Limited		4%
188	Elliott Hairdressing Training Centre Ltd		52%	188	Laidlaw College Incorporated		3%
189	Pacific Training Institute (PTI)		51%	189	New Zealand Playcentre Federation Inc		2%
190	KAAT Trust		50%	190	Airways Training Centre		
191	Alphacrucis Limited		43%	190	AMES Training and Resource Centre Ltd		
192	The Film School		42%	190	Computer Power (NZ) Ltd (Spherion)		



This measure shows the proportion of students in a given year who progress to study at a higher level after completing a qualification at levels 1 - 4.



This measure shows the proportion of students in a given year that complete a qualification or re-enrol at the same tertiary education organisation in the following year.

ouu	oation organication in the following your.		
		Median:	77%
169	Catholic Institute of Aotearoa NZ		56%
170	Alphacrucis International College		56%
171	Aperfield Montessori Trust		53%
172	Agribusiness Training Limited		52%
173	Ardmore Flying School		52%
174	Lotus Holistic Centre		51%
175	Airways Training Centre		50%
176	Nelson Technical Institute Ltd		49%
177	BEST Pacific Institute of Education Ltd		48%
178	Community Colleges New Zealand Ltd		47%
179	English Teaching College		47%
180	Alphacrucis Limited		43%
181	Mara Marketing Limited		43%
182	North Shore Language School		43%
183	Pacific Training Institute (PTI)		42%
184	The NZ School of Travel & Tourism		40%
185	Naturopathic College of New Zealand		39%
186	Advance Training Centres		39%
187	Stotts Correspondence Education Ltd		37%
188	Literacy Aotearoa		36%
189	Success Maker Education Centre		35%
190	Metro Training Services (MTS)		32%
191	PEI		29%
192	EnterpriseMIT		20%

Disclaimer: The results in this report are generated from data submitted by Tertiary Education Organisations. While efforts have been made to verify the information, the Tertiary Education Commission does not attest to the accuracy or completeness of the results.

Report Name: TEC-009967-2013-G001-Educational_Performance_Indicators-20140623_closed_SAC.pdf

Report Version: 2

Asset ID: M0004v02

Report Name: TEC-009967-2013-G001-Educational_Performance_Indicators-20140623_closed_SAC.pdf

Page Title: Educational Performance & Contextual Information





EastBay Rural Education Activities Inc.

Median:

Organisation Type: Private Training Establishment

Year: 2013 Fund: Student Achievement Component



This measure shows the proportion of courses in a given year that are successfully completed.

National Council of YMCAs of New Zealand
AMES Training and Resource Centre Ltd
Metro Training Services (MTS)
The NZ School of Travel & Tourism
Ecumenical Board of Theological Studies
Travel Careers & Training Limited
Computer Power (NZ) Ltd (Spherion)

Ellipse Institute

200 Mahurangi Technical Institute200 Plant & Food Research200 Te Kotahitanga Training



This measure shows the proportion of students in a given year who complete a qualification.

85%			Median:	80%
35%	190	CTC Aviation Training (NZ) Limited		
33%	190	Ecumenical Board of Theological Studies		
32%	190	Ellipse Institute		
27%	190	Helicopter Flight Training Limited		
25%	190	Mahurangi Technical Institute		
4%	190	Metro Training Services (MTS)		
3%	190	New Zealand Inst of Fashion Tech Ltd		
0%	190	Plant & Food Research		
0%	190	Te Kotahitanga Training		
0%	190	The Film School		

The NZ School of Travel & Tourism



This measure shows the proportion of students in a given year who progress to study at a higher level after completing a qualification at levels 1 - 4.



This measure shows the proportion of students in a given year that complete a qualification or re-enrol at the same tertiary education organisation in the following year.

	Median	: 77%
193	New Zealand Playcentre Federation Inc	19%
194	Ellipse Institute	19%
195	Framework Solutions Limited	17%
196	Computer Power (NZ) Ltd (Spherion)	9%
197	Te Whare Wananga O Te Pihopatanga	5%
198	Chubb Training Solutions	0%
198	Ecumenical Board of Theological Studies	0%
198	Plant & Food Research	0%
198	Taranaki Educare	0%
198	Waikato Aero Club (Inc)	0%
198	Workbase	0%

Disclaimer: The results in this report are generated from data submitted by Tertiary Education Organisations. While efforts have been made to verify the information, the Tertiary Education Commission does not attest to the accuracy or completeness of the results.

Report Version: 2
Asset ID: M0004v02