

### The Private Training Establishment sector

Year: 2013

Fund: Student Achievement



Level 1-2 Level 3-4 82% Level 5-6 82% Level 7-8 87%

This measure shows the proportion of courses in a given year that are successfully completed.



#### Completion of Qualifications

Level 1-2 67% Level 3-4 Level 5-6 Level 7-8 Level 9-10 44%

This measure shows the proportion of students in a given year who complete a qualification.



21%

Level 4

This measure shows the proportion of students in a given year who progress to study at a higher level after completing a qualification at levels 1 - 4.



This measure shows the proportion of students in a given year that complete a qualification or re-enrol at the same tertiary education organisation in the following year.

Level 9-10

#### About the Private Training Establishment sector Government expectations of the Private **Training Establishment sector**

In 2013 the TEC funded 198 Private Training Establishments (PTEs) through its Student Achievement Component fund...

.The size and characteristics of PTEs vary. Smaller specialised PTEs may offer a single qualification for fewer than 20 equivalent full-time students (EFTS). The largest PTEs may offer a range of qualifications to over a thousand EFTS. For these reasons comparing PTEs may be difficult.

The government expects PTEs to:

- Work with employers to ensure provision meets employment and
- Get at-risk young people into a career or further education
- Enable Maori and Pasifika learners to progress from foundation level education to higher levels of learning
- Improve adult literacy and numeracy

#### **Tertiary Education Strategy**

The Tertiary Education Strategy (TES) sets high expectations for TEO performance and prioritises an outcomes focus especially for industry, Maori and Pasifika learners and at risk young people.

#### Context

Number of students in total: 48.070 27.889 Number of equivalent full-time student places:

Student ethnicity\* Level of study Level 1-2 European 53% 6% Maori 29% Level 3-4 47% Pacific 18% Level 5-6 30% Asian Level 7-8 16% Other Level 9-10 0%

\*Total may exceed 100% as some students identify with more than one ethnicity.

Disclaimer: The results in this report are generated from data submitted by Tertiary Education Organisations. While efforts have been made to verify the information, the Tertiary Education Commission does not attest to the accuracy or completeness of the results

Report Version: 1 Asset ID: M0001v01





### **Patricks School of Hairdressing Limited**

Organisation Type: Private Training Establishment

Year: 2013 Fund: Student Achievement Component



This measure shows the proportion of courses in a given year that are successfully completed.



This measure shows the proportion of students in a given year who complete a qualification.



This measure shows the proportion of students in a given year who progress to study at a higher level after completing a qualification at levels 1 - 4.



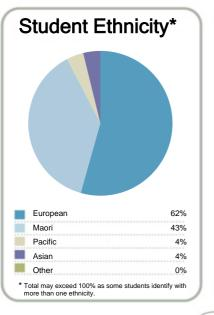
This measure shows the proportion of students in a given year that complete a qualification or re-enrol at the same tertiary education organisation in the following year.

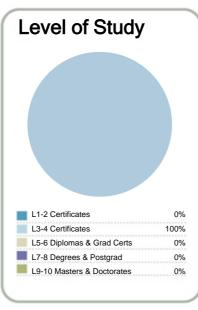
#### Context

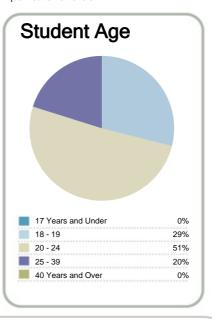
EFTS\*: 20 Students: 21

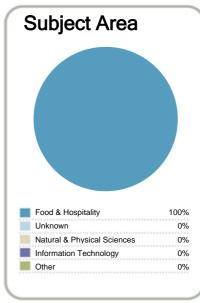
Further information about student characteristics may be available on the organisation's website.

\* Number of equivalent full time students.











Contacts

PO Box 19201 Hamilton 3244 New Zealand 07 839 2397

http://www.patricks.co.nz

Disclaimer: The results in this report are generated from data submitted by Tertiary Education Organisations. While efforts have been made to verify the information, the Tertiary Education Commission does not attest to the accuracy or completeness of the results.

Report Name: TEC-009359-2013-G001-Educational\_Performance\_Indicators-20140623\_closed\_SAC.pdf





### **Patricks School of Hairdressing Limited**

Organisation Type: **Private Training Establishment**Year: **2013** Fund: **Student Achievement Component** 



This measure shows the proportion of courses in a given year that are successfully completed.



# Completion of **Qualifications**

This measure shows the proportion of students in a given year who complete a qualification.



# Student Progresssion to Higher Level Study

This measure shows the proportion of students in a given year who progress to study at a higher level after completing a qualification at levels 1 - 4.



This measure shows the proportion of students in a given year that complete a qualification or re-enrol at the same tertiary education organisation in the following year.

							quaii	ilication at levels 1 - 4.		Guu	callon organisa
	Median	85%		M	ledian:	80%		Median	n: 23%		
1	Helicopter Flight Training Limited	100%	1	Agribusiness Training Limited		100%	1	Laidlaw College Incorporated	95%	1	Evolution School
1	Manaakitanga Aotearoa Charitable Trust	100%	1	Air Hawke's Bay Ltd		100%	2	Manaakitanga Aotearoa Charitable Trust	90%	1	KAAT Trust
1	New Zealand School of Radio Limited	100%	1	AIS St Helens		100%	3	Whitecliffe College of Arts and Design	88%	1	Manaakitanga Ad
1	New Zealand Training Centre	100%	1	Alphacrucis Limited		100%	4	Peter Minturn (NZ) Goldsmith School	83%	1	Nelson Aviation (
1	Palmerston North School of Design Ltd	100%	1	AMS Group Training		100%	5	ACG Yoobee School of Design.	81%	1	Skills 4 Work Inco
1	Pathways Bible and Mission College	100%	1	College of Law NZ		100%	6	NZ School of Outdoor Studies Limited	80%	1	Southern Wings
1	Rapu Ki Rua Institute	100%	1	Eastwest Coll of Intercultural Studies		100%	7	Hungry Creek Art and Crafts School	67%	1	Trinity Methodist
1	Royal Business College Limited	100%	1	EDENZ Colleges Ltd		100%	8	Patricks School of Hairdressing Limited	65%	8	College of Law N
1	Safety N Action Limited	100%	1	EnterpriseMIT		100%	9	The Sir Edmund Hillary Outdoor Pursuits	64%	9	New Zealand Co
1	Safety 'n Action Limited	100%	1	ICL Business School		100%	10	Alphacrucis Limited	63%	10	NZ School of Ou
1	Taranaki Educare	100%	1	Institute of Professional Legal Studies		100%	11	New Zealand Management Academies	58%	11	Techtorium NZ Ir
1	Te Ata Hou Trust	100%	1	Kyrewood Equestrian Centre Limited		100%	12	New Zealand Career College Ltd	57%	12	HLC
13	Eastwest Coll of Intercultural Studies	99%	1	Nelson Aviation College		100%	13	The Learning Connexion Limited	55%	13	Institute of Profes
14	Techtorium NZ Institute of IT Ltd	99%	1	New Zealand College of Chiropractic		100%	14	Faith Bible College	50%	14	Air Hawke's Bay
15	NZ School of Outdoor Studies Limited	99%	1	New Zealand Management Academies		100%	14	Lotus Holistic Centre	50%	15	Toi Whakaari: NZ
16	Literacy Aotearoa	99%	1	New Zealand School of Radio Limited		100%	14	Te Ata Hou Trust	50%	16	International Avia
17	New Zealand College of Chiropractic	98%	1	New Zealand Tertiary College Limited		100%	17	Te Wananga Takiura	49%	17	Mr Barber Trainir
18	College of Law NZ	97%	1	New Zealand Training Centre		100%	18	Martin-Hautus	47%	18	EDENZ Colleges
19	Alpha Training Centre	97%	1	North Shore International Academy (NSIA)		100%	19	Design and Arts College of NZ Ltd	45%	19	Eastwest Coll of
20	NZ Inst of Electrolysis & Beauty Therapy	96%	1	North Shore Language School		100%	20	International Travel College of NZ	44%	20	Sir George Seym
21	The College of Future Learning NZ Ltd	96%	1	NZ College of Massage		100%	21	Servilles Academy Limited	43%	21	Travel Careers &
22	South Pacific Bible College	95%	1	NZ School of Acupuncture & TCM		100%	22	Excel Ministries - Performing Arts	42%	22	Kyrewood Eques
23	Peter Minturn (NZ) Goldsmith School	95%	1	Pacific Int Hotel Management School Ltd		100%	23	Alphacrucis International College	41%	23	South Seas Film
24	Nelson Aviation College	95%	1	Palmerston North School of Design Ltd		100%	24	The Hairdressing College	41%	24	Academy of Divir

Median: 77% ool of Holistic Therapies 100% 100% Aotearoa Charitable Trust 100% n College 100% 100% ncorporated as Limited 100% 100% ist Theological College ۷NZ 98% College of Chiropractic 98% Outdoor Studies Limited 97% Z Institute of IT Ltd 96% fessional Legal Studies 96% ay Ltd 96% NZ Drama School 95% viation Academy of NZ Ltd 94% 93% ining Centre es Ltd 93% of Intercultural Studies 93% ymour College 93% 93% s & Training Limited estrian Centre Limited 92% Im & Television School Ltd 91% iving Trust 91%

Disclaimer: The results in this report are generated from data submitted by Tertiary Education Organisations. While efforts have been made to verify the information, the Tertiary Education Commission does not attest to the accuracy or completeness of the results.





# **Patricks School of Hairdressing Limited**

Organisation Type: Private Training Establishment

Year: 2013 Fund: Student Achievement Component



This measure shows the proportion of courses in a given year that are successfully completed.



#### Completion of Qualifications

This measure shows the proportion of students in a given year who complete a qualification.



This measure shows the proportion of students in a given year who progress to study at a higher level after completing a



This measure shows the proportion of students in a given year that complete a qualification or re-enrol at the same tertiary education organisation in the following year.

Median: 77%

91% 91% 90% 90%

89%

89%

89%

89% 88%

88% 88%

87% 86% 86%

								quali	fication at levels 1 - 4.		
	Me	edian:	85%		ı	Median:	80%			Median:	23
25	Institute of Professional Legal Studies		95%	1	Pathways Bible and Mission College		100%	25	Advanced Training Academy Limited		409
26	Patricks School of Hairdressing Limited		95%	1	Quantum Education Group QT Limited		100%	25	AIS St Helens		409
27	Quantum Education Group Limited		95%	1	Raffles College of Design and Commerce		100%	25	Computer Power (NZ) Ltd (Spherion)		409
28	Quantum Education Group QT Limited		95%	1	Rangi Ruru Early Childhood College		100%	25	Palmerston North School of Design Ltd		409
29	North Shore International Academy (NSIA)		94%	1	Rapu Ki Rua Institute		100%	25	Te Kura Motuhake o Te Ataarangi Inc		409
30	School of Business Ltd		94%	1	Safety 'n Action Limited		100%	30	Academy Group (NZ) Limited		409
31	Toi Whakaari: NZ Drama School		94%	1	South Pacific Bible College		100%	31	ІТТІ		399
32	Rangi Ruru Early Childhood College		94%	1	South Pacific College of Natural Medicin		100%	32	New Zealand Welding School		38
33	North Shore Language School		94%	1	Te Tari Puna Ora O Aotearoa/NZ Childcare		100%	33	Naturopathic College of New Zealand		37
34	Tectra Limited		94%	1	The College of Future Learning NZ Ltd		100%	34	Sir George Seymour College		379
35	Ardmore Flying School		94%	1	The Cut Above Academy Limited		100%	35	Advance Training Centres		36
36	Quantum Education Group ES Ltd		94%	1	Tipu Ora		100%	35	Praxis		369
37	Pacific Int Hotel Management School Ltd		94%	1	Training For You Limited		100%	37	Travel Careers & Training Limited		369
38	CTC Aviation Training (NZ) Limited		93%	1	Trinity Methodist Theological College		100%	38	The College of Future Learning NZ Ltd		35
39	EnterpriseMIT		93%	1	Waikato Aero Club (Inc)		100%	39	Lifeway College		349
40	Martin-Hautus		93%	1	Whitecliffe College of Arts and Design		100%	40	Workforce Development Limited		349
41	Auckland City Training School		93%	41	NZ School of Outdoor Studies Limited		99%	41	BEST Pacific Institute of Education Ltd		349
42	Mr Barber Training Centre		93%	42	Blueprint for Learning		99%	42	English Teaching College		33
43	New Zealand College of Chinese Medicine		93%	43	Skills 4 Work Incorporated		99%	42	Raffles College of Design and Commerce		339
44	Sir George Seymour College		93%	44	Good Shepherd College - Te Hepara Pai		97%	44	Avonmore Tertiary Institute		329
45	Harrington\Vaughan Academy of Hairdress		92%	45	Sir George Seymour College		97%	45	Ministry Training College Of Nz		329
46	CPS Training		92%	46	Toi Whakaari: NZ Drama School		96%	46	Agriculture New Zealand		31
47	Whitecliffe College of Arts and Design		92%	47	NZ Inst of Electrolysis & Beauty Therapy		96%	47	Turanga Ararau		319
48	South Seas Film & Television School Ltd		92%	48	Patricks School of Hairdressing Limited		96%	48	Evolution School of Holistic Therapies		319
4											

	Median:	23%		
25	Advanced Training Academy Limited	40%	25	Blueprint for Learning
25	AIS St Helens	40%	26	The Hairdressing College
25	Computer Power (NZ) Ltd (Spherion)	40%	27	NZ Inst of Electrolysis & Beauty Therapy
25	Palmerston North School of Design Ltd	40%	28	School of Business Ltd
25	Te Kura Motuhake o Te Ataarangi Inc	40%	29	Ministry Training College Of Nz
30	Academy Group (NZ) Limited	40%	30	The Sir Edmund Hillary Outdoor Pursuits
31	ITTI	39%	31	Harrington\Vaughan Academy of Hairdress
32	New Zealand Welding School	38%	31	New Zealand School of Radio Limited
33	Naturopathic College of New Zealand	37%	33	Te Tari Puna Ora O Aotearoa/NZ Childcare
34	Sir George Seymour College	37%	34	Taruna College
35	Advance Training Centres	36%	35	Queenstown Resort College
35	Praxis	36%	36	Waikato School of Hairdressing Limited
37	Travel Careers & Training Limited	36%	37	Animation College New Zealand Limited
38	The College of Future Learning NZ Ltd	35%	38	AMES Training and Resource Centre Ltd
39	Lifeway College	34%	39	Alpha Training Centre
40	Workforce Development Limited	34%	40	ITTI
41	BEST Pacific Institute of Education Ltd	34%	41	Pathways Bible and Mission College
42	English Teaching College	33%	42	Peter Minturn (NZ) Goldsmith School
42	Raffles College of Design and Commerce	33%	43	New Zealand Tertiary College Limited
44	Avonmore Tertiary Institute	32%	44	Rangi Ruru Early Childhood College
45	Ministry Training College Of Nz	32%	45	Quantum Education Group QT Limited
46	Agriculture New Zealand	31%	46	South Pacific Bible College
47	Turanga Ararau	31%	47	South Pacific College of Natural Medicin
48	Evolution School of Holistic Therapies	31%	48	Praxis

Disclaimer: The results in this report are generated from data submitted by Tertiary Education Organisations. While efforts have been made to verify the information, the Tertiary Education Commission does not attest to the accuracy or completeness of the results.





# **Patricks School of Hairdressing Limited**

Organisation Type: Private Training Establishment

Year: 2013 Fund: Student Achievement Component



This measure shows the proportion of courses in a given year that are successfully completed.



# Completion of **Qualifications**

This measure shows the proportion of students in a given year who complete a qualification.



This measure shows the proportion of students in a given year who progress to study at a higher level after completing a qualification at levels 1 - 4.



This measure shows the proportion of students in a given year that complete a qualification or re-enrol at the same tertiary education organisation in the following year.

						quai	ilication at levels 1 - 4.		
	Median:	85%		Media	an: 80%			Median:	23%
49	New Zealand Inst of Fashion Tech Ltd	92%	49	Anamata PTE - Whakatane	959	6 49	Harrington\Vaughan Academy of Hairdress		30%
50	Land Based Training Limited	92%	50	The Learning Connexion Limited	959	6 50	Academy of Diving Trust		30%
51	Blueprint for Learning	91%	51	Alpha Training Centre	949	6 51	New Zealand School of Education Limited		30%
52	Good Shepherd College - Te Hepara Pai	91%	52	Wellpark College	939	6 52	Tipu Ora		29%
53	People Potential Limited	91%	53	ATC New Zealand	939	6 53	The Hairdressing Academy & Col of Beauty		29%
54	Kyrewood Equestrian Centre Limited	91%	54	Mr Barber Training Centre	929	6 54	Auckland City Training School		28%
55	Air Hawke's Bay Ltd	91%	55	Manaakitanga Aotearoa Charitable Trust	919	6 54	New Zealand Inst of Fashion Tech Ltd		28%
56	New Zealand Tertiary College Limited	90%	56	Porse ECE Training (NZ) Limited	919	6 56	Action Adventure		28%
57	Te Kura Motuhake o Te Ataarangi Inc	90%	57	Land Based Training Limited	919	6 57	Mara Marketing Limited		28%
58	Academy of Diving Trust	90%	58	Te Ata Hou Trust	919	6 58	EastBay Rural Education Activities Inc.		27%
59	Aperfield Montessori Trust	90%	59	Ashton Warner Nanny Academy	919	6 59	New Zealand Institute of Sport		27%
60	Animation College New Zealand Limited	89%	60	Harrington\Vaughan Academy of Hairdress	919	60	DAS International Academy		27%
61	New Zealand Management Academies	89%	61	Peter Minturn (NZ) Goldsmith School	909	6 61	The Cut Above Academy Limited		27%
62	Faith Bible College	89%	62	Auckland City Training School	909	62	Quantum Education Group ES Ltd		27%
63	South Pacific College of Natural Medicin	89%	63	NZ College of Early Childhood Education	909	63	Training For You Limited		26%
64	NZ School of Food and Wine Ltd	89%	64	Community Colleges New Zealand Ltd	909	64	NZ Institute of Education 2007 Limited		26%
65	Southern Wings Limited	89%	65	Advanced Training Academy Limited	889	65	Onsite Education		25%
66	New Zealand Career College Ltd	89%	66	People Potential Limited	889	66	Anamata PTE - Whakatane		25%
67	Academy Group (NZ) Limited	89%	67	International College of Camille	889	67	Adventure Education		24%
68	EDENZ Colleges Ltd	89%	68	Academy Group (NZ) Limited	889	68	NZ College of Massage		24%
69	Vineyard College	89%	69	School of Business Ltd	879	69	The Professional Bar & Restaurant School		24%
70	International Aviation Academy of NZ Ltd	89%	70	Carey Baptist College	879	6 70	Corporate Academy Group		23%
71	Evolution School of Holistic Therapies	89%	71	Vineyard College	879	6 71	ATC New Zealand		23%
72	Action Adventure	89%	72	Waikato Institute for Leisure and Sport	879	6 72	People Potential Limited		23%

euu	cation organisation in the following year.		
		Median:	779
49	Porse ECE Training (NZ) Limited		85%
50	Te Wananga Takiura		85%
51	Solomon Group		85%
51	Vineyard College		85%
53	International Pacific College NZ		85%
54	The Cut Above Academy Limited		84%
55	Ashton Warner Nanny Academy		84%
56	Good Shepherd College - Te Hepara Pai		84%
57	Mahurangi Technical Institute		84%
58	Tipu Ora		84%
59	New Zealand Inst of Fashion Tech Ltd		83%
60	Servilles Academy Limited		83%
61	Hair to Train		83%
62	NZ Graduate School of Education Limited		83%
63	ACG Yoobee School of Design.		83%
64	Safety 'n Action Limited		83%
65	Palmerston North School of Design Ltd		83%
66	International College of Camille		82%
67	AIS St Helens		82%
68	Whitecliffe College of Arts and Design		82%
69	Media Design School Limited		82%
70	People Potential Limited		82%
71	New Zealand Career College Ltd		82%
72	AMS Group Training		82%

Disclaimer: The results in this report are generated from data submitted by Tertiary Education Organisations. While efforts have been made to verify the information, the Tertiary Education Commission does not attest to the accuracy or completeness of the results.





# **Patricks School of Hairdressing Limited**

Organisation Type: Private Training Establishment

Year: 2013 Fund: Student Achievement Component



This measure shows the proportion of courses in a given year that are successfully completed.



# Completion of **Qualifications**

This measure shows the proportion of students in a given year who complete a qualification.



This measure shows the proportion of students in a given year who progress to study at a higher level after completing a qualification at levels 1 - 4.



This measure shows the proportion of students in a given year that complete a qualification or re-enrol at the same tertiary education organisation in the following year.

								quaii	lication at leve
	Me	edian:	85%			Median:	80%		
73	Crown Institute of Studies		89%	73	Excel Ministries - Performing Arts		86%	73	Auckland Hotel
74	Ashton Warner Nanny Academy		89%	74	NZ School of Food and Wine Ltd		86%	73	MSL Training L
75	Bethlehem Institute Limited		88%	75	International Travel College of NZ		86%	73	New Zealand C
76	Tipu Ora		88%	76	Academy of Diving Trust		86%	73	Te Roopu A Iwi
77	Queens Academic Group Limited		88%	77	Te Wananga Takiura		86%	73	Wellington Nan
78	The Cut Above Academy Limited		88%	78	New Zealand Career College Ltd		86%	78	Quantum Educ
79	Te Wananga Takiura		88%	79	Corporate Academy Group		86%	79	Hair to Train
80	Te Tari Puna Ora O Aotearoa/NZ Childcare		88%	80	Taruna College		86%	80	Ashton Warner
81	Sue's Computer Training Company		87%	81	Quantum Education Group ES Ltd		85%	81	Learning Post L
82	Praxis		87%	82	Aronui Technical Training Centre		85%	82	Netcor Campus
83	International College of Camille		87%	83	South Seas Film & Television School Ltd		85%	83	PEI
84	Laidlaw College Incorporated		87%	84	Animation College New Zealand Limited		85%	84	Elliott Hairdress
85	Waikato School of Hairdressing Limited		87%	85	Ministry Training College Of Nz		85%	85	Quantum Educ
86	New Zealand Skydiving School Ltd		86%	86	ACG Yoobee School of Design.		83%	86	Metro Training
87	New Zealand Institute of Sport		86%	87	Faith Bible College		83%	87	North Shore La
88	Raffles College of Design and Commerce		86%	88	Sue's Computer Training Company		83%	88	Waikato Schoo
89	Waikato Institute for Leisure and Sport		86%	89	The Hairdressing College		83%	89	Rapu Ki Rua In
90	Air New Zealand Aviation Institute		86%	90	Waikato School of Hairdressing Limited		83%	90	EDENZ College
91	Carey Baptist College		86%	91	EastBay Rural Education Activities Inc.		81%	91	Te Kohanga Re
92	Advanced Training Academy Limited		86%	92	New Zealand Skydiving School Ltd		81%	92	Tectra Limited
93	The Sir Edmund Hillary Outdoor Pursuits		86%	93	NZ Institute of Education 2007 Limited		81%	93	Taratahi Agricu
94	International Pacific College NZ		86%	94	New Zealand Institute of Sport		81%	94	Vineyard Collec
95	HLC		86%	95	Praxis		80%	95	Waikato Institut
96	Trinity Methodist Theological College		86%	96	G & H Training		80%	96	Aromaflex Acad

	Me	dian:	23%		
73	Auckland Hotel & Chefs Training School		22%	73	MSL Training Lt
73	MSL Training Ltd		22%	73	NZ School of Fo
73	New Zealand College of Chinese Medicine		22%	73	Te Roopu A Iwi
73	Te Roopu A Iwi o Te Arawa		22%	76	NZ School of Ad
73	Wellington Nannies College Limited		22%	77	Construction Tra
78	Quantum Education Group Limited		22%	78	Gestalt Institute
79	Hair to Train		22%	79	Excel Ministries
80	Ashton Warner Nanny Academy		21%	80	Academy Group
81	Learning Post Ltd		20%	81	Land Based Tra
82	Netcor Campus (NZ Education & Tourism)		19%	81	Pacific Int Hotel
83	PEI		19%	83	Bethlehem Insti
84	Elliott Hairdressing Training Centre Ltd		18%	83	Hungry Creek A
85	Quantum Education Group QT Limited		18%	85	Air New Zealand
86	Metro Training Services (MTS)		18%	86	Wellcare Educa
87	North Shore Language School		18%	87	Target Education
88	Waikato School of Hairdressing Limited		17%	88	Ag Challenge Li
89	Rapu Ki Rua Institute		16%	89	Wellington Nani
90	EDENZ Colleges Ltd		15%	90	New Zealand Tr
91	Te Kohanga Reo National Trust Board		15%	91	Action Adventur
92	Tectra Limited		15%	92	The National So
93	Taratahi Agricultural Training Centre		15%	93	Wellpark Colleg
94	Vineyard College		14%	94	Lifeway College
95	Waikato Institute for Leisure and Sport		14%	95	Faith Bible Colle
96	Aromaflex Academy		14%	96	Anamata PTE -

Median: 77% 82% Food and Wine Ltd 82% 82% vi o Te Arawa Acupuncture & TCM 82% 82% rade Training Unit e of NZ s - Performing Arts 82% up (NZ) Limited 82% raining Limited 81% el Management School Ltd 81% titute Limited 81% Art and Crafts School 81% nd Aviation Institute ation Limited 80% 80% Limited 80% 79% nnies College Limited 79% Training Centre 79% 79% School of Aesthetics 78% llege 78% - Whakatane

Disclaimer: The results in this report are generated from data submitted by Tertiary Education Organisations. While efforts have been made to verify the information, the Tertiary Education Commission does not attest to the accuracy or completeness of the results.





# **Patricks School of Hairdressing Limited**

Organisation Type: Private Training Establishment

Year: 2013 Fund: Student Achievement Component



This measure shows the proportion of courses in a given year that are successfully completed.



# Completion of **Qualifications**

This measure shows the proportion of students in a given year who complete a qualification.



This measure shows the proportion of students in a given year who progress to study at a higher level after completing a



This measure shows the proportion of students in a given year that complete a qualification or re-enrol at the same tertiary education organisation in the following year.

				,				ification at levels 1 - 4.			edu	cation organisation in the following year.	,	,
	Med	dian: 85%		ı	Median:	80%			Median:	23%			Median:	77%
97	Catholic Institute of Aotearoa NZ	86%	97	Taranaki Educare		80%	97	Crown Institute of Studies		13%	97	CPS Training		78%
98	AMS Group Training	86%	98	Auckland Hotel & Chefs Training School		79%	98	Whitireia New Zealand Limited		13%	98	North Shore International Academy (NSIA)		78%
99	NZ School of Acupuncture & TCM	86%	99	New Zealand Welding School		79%	99	Agribusiness Training Limited		12%	99	NZ Institute of Education 2007 Limited		78%
100	NZ Institute of Education 2007 Limited	86%	100	Air New Zealand Aviation Institute		79%	100	National College of Security Personnel		11%	100	Rapu Ki Rua Institute		77%
101	Airways Training Centre	85%	101	Advance Training Centres		79%	101	School of Business Ltd		11%	101	Auckland Hotel & Chefs Training School		77%
102	The Learning Connexion Limited	85%	102	Bethlehem Institute Limited		79%	102	Nelson Technical Institute Ltd		11%	102	Quantum Education Group Limited		77%
103	Porse ECE Training (NZ) Limited	85%	103	Waikato Institute of Education		79%	103	Samala Robinson Academy Ltd		10%	103	Laidlaw College Incorporated		77%
104	Servilles Academy Limited	85%	104	MSL Training Ltd		79%	104	Polyethnic Institute of Studies		10%	104	Polyethnic Institute of Studies		76%
105	International Travel College of NZ	85%	105	Quantum Education Group Limited		78%	104	Stotts Correspondence Education Ltd		10%	105	New Zealand Institute of Sport		76%
106	Taruna College	84%	106	Avonmore Tertiary Institute		78%	106	Air New Zealand Aviation Institute		10%	106	ATC New Zealand		76%
107	Bay of Plenty College of Homeopathy Ltd	84%	107	Servilles Academy Limited		78%	107	Waikato Institute of Education		10%	107	International Travel College of NZ		76%
108	Fairview Educational Services Limited	84%	108	NZ Graduate School of Education Limited		77%	108	Kyrewood Equestrian Centre Limited		9%	108	Netcor Campus (NZ Education & Tourism)		76%
109	Ag Challenge Limited	84%	109	Agriculture New Zealand		77%	108	NZ Inst of Electrolysis & Beauty Therapy		9%	109	The College of Future Learning NZ Ltd		76%
110	Maata Waka Enterprises	84%	110	Martin-Hautus		77%	108	Solomon Group		9%	110	Tectra Limited		76%
111	MSL Training Ltd	84%	111	SAE Institute		76%	111	New Zealand School of Radio Limited		8%	111	New Zealand College of Chinese Medicine		75%
112	Wellpark College	83%	112	Adventure Education		75%	112	Ag Challenge Limited		8%	112	New Zealand Management Academies		75%
113	The Hairdressing College	83%	113	Hungry Creek Art and Crafts School		75%	112	Elite Int School Of Beauty Therapy		8%	113	Corporate Academy Group		75%
114	Excel Ministries - Performing Arts	83%	114	Turanga Ararau		75%	114	Mahurangi Technical Institute		8%	113	CTC Aviation Training (NZ) Limited		75%
115	New Zealand Playcentre Federation Inc	83%	115	Catholic Institute of Aotearoa NZ		75%	115	Land Based Training Limited		7%	113	Martin-Hautus		75%
116	Queenstown Resort College	83%	116	The National School of Aesthetics		75%	116	Trade Education Limited		7%	113	Trade Education Limited		75%
117	AIS St Helens	83%	117	KAAT Trust		75%	117	Aronui Technical Training Centre		7%	117	Auckland City Training School		74%
118	Media Design School Limited	82%	118	English Teaching College		75%	118	NZ School of Food and Wine Ltd		7%	118	Royal Business College Limited		74%
119	Hungry Creek Art and Crafts School	82%	119	Polyethnic Institute of Studies		74%	119	Community Colleges New Zealand Ltd		6%	119	Turanga Ararau		74%
120	English Teaching College	82%	120	Ag Challenge Limited		74%	120	Porse ECE Training (NZ) Limited		6%	120	New Zealand Skydiving School Ltd		73%

Disclaimer: The results in this report are generated from data submitted by Tertiary Education Organisations. While efforts have been made to verify the information, the Tertiary Education Commission does not attest to the accuracy or completeness of the results.

Cutoff Type: Closed Date Effective: 23 June, 2014 Date/Time Created: 20/07/2014 - 10:47

Report Version: 2
Asset ID: M0004v02

Page Title: Educational Performance & Contextual Information





# **Patricks School of Hairdressing Limited**

Organisation Type: Private Training Establishment Year: 2013 Fund: Student Achievement Component



This measure shows the proportion of courses in a given year that are successfully completed.



#### Completion of Qualifications

This measure shows the proportion of students in a given year who complete a qualification.



This measure shows the proportion of students in a given year who progress to study at a higher level after completing a qualification at levels 1 - 4.



This measure shows the proportion of students in a given year that complete a qualification or re-enrol at the same tertiary education organisation in the following year.

		Median:	85%		ı	Median:	80%
121	Turanga Ararau		82%	121	Techtorium NZ Institute of IT Ltd		73%
122	NZ College of Massage		82%	122	Literacy Aotearoa		73%
123	Aromaflex Academy		82%	123	Te Roopu A Iwi o Te Arawa		73%
124	ACG Yoobee School of Design.		82%	124	Taratahi Agricultural Training Centre		72%
125	Auckland Hotel & Chefs Training School		82%	125	Construction Trade Training Unit		72%
126	The National School of Aesthetics		81%	126	Workforce Development Limited		71%
127	Target Education		81%	127	Fairview Educational Services Limited		71%
128	Advance Training Centres		81%	128	Premier Hairdressing Academy		71%
129	Skills 4 Work Incorporated		81%	129	Lotus Holistic Centre		71%
130	Corporate Academy Group		81%	130	Solomon Group		71%
131	NZ Graduate School of Education Limited		81%	131	Tectra Limited		70%
132	Taratahi Agricultural Training Centre		81%	132	The Sir Edmund Hillary Outdoor Pursuits		70%
133	Solomon Group		81%	133	Evolution School of Holistic Therapies		70%
134	Ministry Training College Of Nz		81%	134	Netcor Campus (NZ Education & Tourism)		70%
135	Nelson Technical Institute Ltd		81%	135	Onsite Education		70%
136	Agriculture New Zealand		81%	136	The Hairdressing Academy & Col of Beauty		69%
137	Design and Arts College of NZ Ltd		81%	137	Design and Arts College of NZ Ltd		68%
138	NZ College of Early Childhood Education		80%	138	Elite Int School Of Beauty Therapy		68%
139	Waikato Institute of Education		80%	139	New Zealand School of Education Limited		68%
140	Adventure Education		80%	140	Hair to Train		67%
141	Naturopathic College of New Zealand		80%	141	CPS Training		67%
142	New Zealand School of Education Limited		80%	142	Ardmore Flying School		66%
143	Te Roopu A Iwi o Te Arawa		80%	143	Whitireia New Zealand Limited		65%
144	Polyethnic Institute of Studies		80%	144	Safety N Action Limited		65%

	Me	edian:	23%	
121	Taruna College		5%	1
122	Blueprint for Learning		5%	1
123	Target Education		5%	1
124	Premier Hairdressing Academy		5%	1
125	Safety 'n Action Limited		5%	1
126	Mr Barber Training Centre		5%	1
127	Wellcare Education Limited		4%	1
128	AMS Group Training		4%	1
129	International College of Camille		3%	1
130	Construction Trade Training Unit		3%	1
131	G & H Training		2%	1
132	Alpha Training Centre		0%	1
132	Ellipse Institute		0%	1
132	Fairview Educational Services Limited		0%	1
132	Framework Solutions Limited		0%	1
132	HLC		0%	1
132	New Zealand Tertiary College Limited		0%	1
132	Pacific Training Institute (PTI)		0%	1
132	Plant & Food Research		0%	1
132	Success Maker Education Centre		0%	1
				1

eau	cation organisation in the following year.	
	Median	77%
121	Premier Hairdressing Academy	73%
122	Quantum Education Group ES Ltd	73%
123	Design and Arts College of NZ Ltd	73%
124	Aronui Technical Training Centre	73%
125	NZ College of Massage	72%
126	Elliott Hairdressing Training Centre Ltd	72%
127	Avonmore Tertiary Institute	72%
128	Agriculture New Zealand	72%
129	Bay of Plenty College of Homeopathy Ltd	71%
129	Onsite Education	71%
129	Sue's Computer Training Company	71%
132	Carey Baptist College	71%
133	Training For You Limited	71%
134	Patricks School of Hairdressing Limited	71%
134	Vet Nurse plus Limited	71%
136	New Zealand Welding School	71%
137	Waikato Institute for Leisure and Sport	71%
138	Samala Robinson Academy Ltd	71%
139	Raffles College of Design and Commerce	71%
140	G & H Training	71%
141	Whitireia New Zealand Limited	70%
142	SAE Institute	69%
143	The Learning Connexion Limited	68%
144	Advanced Training Academy Limited	68%

Disclaimer: The results in this report are generated from data submitted by Tertiary Education Organisations. While efforts have been made to verify the information, the Tertiary Education Commission does not attest to the accuracy or completeness of the results.

Report Name: TEC-009359-2013-G001-Educational Performance Indicators-20140623 closed SAC.pdf Report Version: 2 Page Title: Educational Performance & Contextual Information Asset ID: M0004v02





# **Patricks School of Hairdressing Limited**

Organisation Type: Private Training Establishment

Median: 23%

Year: 2013 Fund: Student Achievement Component



This measure shows the proportion of courses in a given year that are successfully completed.



#### Completion of Qualifications

This measure shows the proportion of students in a given year who complete a qualification.

	M	edian:	85%		Media	n: 80%
145	Elite Int School Of Beauty Therapy		80%	145	DAS International Academy	65%
146	New Zealand Welding School		80%	146	Gestalt Institute of NZ	65%
147	Onsite Education		79%	147	SENZ Training and Employment Centre	65%
148	The Hairdressing Academy & Col of Beauty		79%	148	International Pacific College NZ	65%
149	ATC New Zealand		79%	149	Vet Nurse plus Limited	65%
150	East Auckland Performing Arts Limited		78%	150	Crown Institute of Studies	64%
151	SAE Institute		78%	151	VETEL	64%
152	Aronui Technical Training Centre		78%	152	Action Adventure	62%
153	Lotus Holistic Centre		78%	153	Samala Robinson Academy Ltd	61%
154	Samala Robinson Academy Ltd		78%	154	Wellcare Education Limited	61%
155	Lifeway College		77%	155	Alphacrucis International College	59%
156	G & H Training		77%	156	The Professional Bar & Restaurant School	58%
157	Training For You Limited		77%	157	Nelson Technical Institute Ltd	58%
158	National College of Security Personnel		75%	158	East Auckland Performing Arts Limited	58%
159	Anamata PTE - Whakatane		75%	159	BEST Pacific Institute of Education Ltd	57%
160	ITTI		75%	160	Te Kohanga Reo National Trust Board	57%
161	Netcor Campus (NZ Education & Tourism)		75%	161	Te Kura Motuhake o Te Ataarangi Inc	57%
162	Hair to Train		74%	162	Pacific Training Institute (PTI)	56%
163	Avonmore Tertiary Institute		73%	163	National College of Security Personnel	55%
164	Workforce Development Limited		73%	164	Royal Business College Limited	55%
165	DAS International Academy		73%	165	Target Education	54%
166	Gestalt Institute of NZ		72%	166	Future Skills Academy Limited	54%
167	Alphacrucis International College		72%	167	Elliott Hairdressing Training Centre Ltd	52%
168	Vet Nurse plus Limited		71%	168	Lifeway College	52%



This measure shows the proportion of students in a given year who progress to study at a higher level after completing a qualification at levels 1 - 4.



This measure shows the proportion of students in a given year that complete a qualification or re-enrol at the same tertiary education organisation in the following year.

ouu	oddon organioddon in tho following your.		
		Median:	77%
145	New Zealand School of Education Limited		66%
146	Crown Institute of Studies		66%
147	Taratahi Agricultural Training Centre		66%
148	Fairview Educational Services Limited		65%
149	The Hairdressing Academy & Col of Beauty		65%
150	DAS International Academy		65%
151	Maata Waka Enterprises		65%
152	Waikato Institute of Education		64%
153	The Film School		64%
154	Workforce Development Limited		63%
155	Adventure Education		62%
156	Te Kohanga Reo National Trust Board		62%
157	NZ College of Early Childhood Education		62%
158	Aromaflex Academy		60%
159	East Auckland Performing Arts Limited		60%
159	Te Ata Hou Trust		60%
161	Elite Int School Of Beauty Therapy		59%
162	Queens Academic Group Limited		59%
163	Te Wananga Whare Tapere O Takitimu		59%
164	Te Kura Motuhake o Te Ataarangi Inc		58%
165	EastBay Rural Education Activities Inc.		58%
166	National College of Security Personnel		58%
167	ICL Business School		57%
168	The Professional Bar & Restaurant School		57%

Disclaimer: The results in this report are generated from data submitted by Tertiary Education Organisations. While efforts have been made to verify the information, the Tertiary Education Commission does not attest to the accuracy or completeness of the results.

Report Name: TEC-009359-2013-G001-Educational Performance Indicators-20140623 closed SAC.pdf Report Version: 2 Page Title: Educational Performance & Contextual Information Asset ID: M0004v02





### **Patricks School of Hairdressing Limited**

Organisation Type: Private Training Establishment Year: 2013 Fund: Student Achievement Component



This measure shows the proportion of courses in a given year that are successfully completed.



#### Completion of Qualifications

This measure shows the proportion of students in a given year who complete a qualification.

		Median:	85%			Median:	80%
169	Community Colleges New Zealand Ltd		71%	169	Naturopathic College of New Zealand		51%
170	Premier Hairdressing Academy		71%	170	Queens Academic Group Limited		49%
171	Agribusiness Training Limited		70%	171	Aperfield Montessori Trust		49%
172	Te Kohanga Reo National Trust Board		70%	172	Trade Education Limited		46%
173	BEST Pacific Institute of Education Ltd		70%	173	Southern Wings Limited		42%
174	Waikato Aero Club (Inc)		69%	174	HLC		40%
175	The Professional Bar & Restaurant School		68%	175	Bay of Plenty College of Homeopathy Ltd		40%
176	EastBay Rural Education Activities Inc.		68%	176	Media Design School Limited		39%
177	Future Skills Academy Limited		67%	177	Maata Waka Enterprises		39%
178	Construction Trade Training Unit		67%	178	Success Maker Education Centre		39%
179	Wellcare Education Limited		67%	179	ITTI		38%
180	Success Maker Education Centre		67%	180	Mara Marketing Limited		37%
181	Whitireia New Zealand Limited		66%	181	Aromaflex Academy		31%
182	SENZ Training and Employment Centre		66%	182	New Zealand College of Chinese Medicine		26%
183	Trade Education Limited		65%	183	International Aviation Academy of NZ Ltd		23%
184	Mara Marketing Limited		65%	184	National Council of YMCAs of New Zealand		23%
185	VETEL		64%	185	Queenstown Resort College		17%
186	ICL Business School		62%	186	Te Wananga Whare Tapere O Takitimu		15%
187	Te Wananga Whare Tapere O Takitimu		61%	187	Travel Careers & Training Limited		4%
188	Elliott Hairdressing Training Centre Ltd		52%	188	Laidlaw College Incorporated		3%
189	Pacific Training Institute (PTI)		51%	189	New Zealand Playcentre Federation Inc		2%
190	KAAT Trust		50%	190	Airways Training Centre		
191	Alphacrucis Limited		43%	190	AMES Training and Resource Centre Ltd		
192	The Film School		42%	190	Computer Power (NZ) Ltd (Spherion)		



This measure shows the proportion of students in a given year who progress to study at a higher level after completing a qualification at levels 1 - 4.



This measure shows the proportion of students in a given year that complete a qualification or re-enrol at the same tertiary education organisation in the following year.

Median: 77% Catholic Institute of Aotearoa NZ 56% Alphacrucis International College 56% Aperfield Montessori Trust 53% Agribusiness Training Limited 52% Ardmore Flying School 52% Lotus Holistic Centre Airways Training Centre 50% Nelson Technical Institute Ltd 49% **BEST Pacific Institute of Education Ltd** 48% Community Colleges New Zealand Ltd 47% **English Teaching College** 47% Alphacrucis Limited 43% Mara Marketing Limited 43% North Shore Language School 43% Pacific Training Institute (PTI) 42% The NZ School of Travel & Tourism 40% Naturopathic College of New Zealand 39% Advance Training Centres 39% Stotts Correspondence Education Ltd 37% Literacy Aotearoa 36% Success Maker Education Centre 35% Metro Training Services (MTS) 191 29% 192 EnterpriseMIT

Disclaimer: The results in this report are generated from data submitted by Tertiary Education Organisations. While efforts have been made to verify the information, the Tertiary Education Commission does not attest to the accuracy or completeness of the results.

Report Name: TEC-009359-2013-G001-Educational Performance Indicators-20140623 closed SAC.pdf Report Version: 2 Page Title: Educational Performance & Contextual Information Asset ID: M0004v02





### **Patricks School of Hairdressing Limited**

Median:

Organisation Type: Private Training Establishment

Year: 2013 Fund: Student Achievement Component



This measure shows the proportion of courses in a given year that are successfully completed.

National Council of YMCAs of New Zealand AMES Training and Resource Centre Ltd Metro Training Services (MTS) The NZ School of Travel & Tourism Ecumenical Board of Theological Studies Travel Careers & Training Limited Computer Power (NZ) Ltd (Spherion)

Ellipse Institute

Mahurangi Technical Institute Plant & Food Research 200 Te Kotahitanga Training



#### Completion of Qualifications

This measure shows the proportion of students in a given year who complete a qualification.

85%			Median:	80%
35%	190	CTC Aviation Training (NZ) Limited		
33%	190	Ecumenical Board of Theological Studies		
32%	190	Ellipse Institute		
27%	190	Helicopter Flight Training Limited		
25%	190	Mahurangi Technical Institute		
4%	190	Metro Training Services (MTS)		
3%	190	New Zealand Inst of Fashion Tech Ltd		
0%	190	Plant & Food Research		
0%	190	Te Kotahitanga Training		
00/	100	The Film School		

The NZ School of Travel & Tourism



This measure shows the proportion of students in a given year who progress to study at a higher level after completing a qualification at levels 1 - 4.



This measure shows the proportion of students in a given year that complete a qualification or re-enrol at the same tertiary education organisation in the following year.

	Median	: 77%
193	New Zealand Playcentre Federation Inc	19%
194	Ellipse Institute	19%
195	Framework Solutions Limited	17%
196	Computer Power (NZ) Ltd (Spherion)	9%
197	Te Whare Wananga O Te Pihopatanga	5%
198	Chubb Training Solutions	0%
198	Ecumenical Board of Theological Studies	0%
198	Plant & Food Research	0%
198	Taranaki Educare	0%
198	Waikato Aero Club (Inc)	0%
198	Workhase	0%

Disclaimer: The results in this report are generated from data submitted by Tertiary Education Organisations. While efforts have been made to verify the information, the Tertiary Education Commission does not attest to the accuracy or completeness of the results.

Report Name: TEC-009359-2013-G001-Educational Performance Indicators-20140623 closed SAC.pdf Report Version: 2 Date Effective: 23 June, 2014 Page Title: Educational Performance & Contextual Information Asset ID: M0004v02 Date/Time Created: 20/07/2014 - 10:47