

Tertiary Education Commission Te Amorangi Mātauranga Matua

The Private Training Establishment sector

Year: 2013 Fund: Student Achievement

	Successful Co Courses			Completion Qualifica			Student P Higher				Students Retaine	d in Stud
	Level 1-2	76%		Level 1-2	67%	L	Level 1	* %			Level 1-2	64%
	Level 3-4	82%		Level 3-4	79%		Level 2	25%			Level 3-4	67%
	Level 5-6 Level 7-8	82%		Level 5-6	75%		Level 3	33% 21%			Level 5-6 Level 7-8	60%
	Level 7-8	87%		Level 7-8 Level 9-10	93% 44%		Level 4	21%			Level 7-8 Level 9-10	81% 69%
				Level 9-10	4470			ailable for this level	group.		Level 3-10	0970
			-			a qualification	at levels 1 - 4.	-	l after completing	tertiary education	n organisation in th	e following year.
hout	the Private Trai	ning Establish	ment sector	Government	expectations of t	ho Privato						
About	the Private Trai	ning Establish	ment sector		expectations of t ablishment sector				Context			
n 2013 t	he TEC funded 198 F	Private Training Esta	ablishments	Training Esta						udents in total:		48,07
n 2013 t		Private Training Esta	ablishments	Training Esta	ablishment sector	r		tand	Number of stu	udents in total: quivalent full- time	e student places:	- / -
n 2013 t PTEs) th The size pecialis	he TEC funded 198 F nrough its Student Ac and characteristics of ed PTEs may offer a	Private Training Esta hievement Compon of PTEs vary. Small single qualification f	ablishments ent fund,. er for fewer	Training Esta The government • Work w industry	ablishment sector t expects PTEs to: rith employers to ensur- r needs	r e provision meets		t and	Number of stu	uivalent full- time	e student places: Level of stu	
2013 t PTEs) th The size Decialis Decialise Decialise Decialise Decialise Decialise Decialise De	he TEC funded 198 F prough its Student Ac and characteristics of ed PTEs may offer a equivalent full-time stu r a range of qualificat	Private Training Esta hievement Compon of PTEs vary. Small single qualification f udents (EFTS). The ions to over a thous	ablishments ent fund,. er or fewer largest PTEs and EFTS.	Training Esta The government • Work w industry • Get at-r • Enable	ablishment sector t expects PTEs to: ith employers to ensur- / needs risk young people into a Maori and Pasifika lea	r e provision meets a career or furthe rners to progress	er education		Number of stu Number of eq	uivalent full- time	Level of stu	27,88 Idy
2013 t PTEs) th The size Decialis Decialise Decialise Decialise Decialise Decialise Decialise De	he TEC funded 198 F nrough its Student Ac and characteristics of ed PTEs may offer a equivalent full-time stu	Private Training Esta hievement Compon of PTEs vary. Small single qualification f udents (EFTS). The ions to over a thous	ablishments ent fund,. er or fewer largest PTEs and EFTS.	Training Esta The government • Work w industry • Get at-r • Enable educatio	ablishment sector t expects PTEs to: ith employers to ensur / needs risk young people into a	r e provision meets a career or furthe rners to progress earning	er education		Number of stu Number of eq Student ethn	uivalent full- time	Level of stu Level 1-2	27,88 Idy 69
2013 t PTEs) th The size pecialis nan 20 e nay offe	he TEC funded 198 F prough its Student Ac and characteristics of ed PTEs may offer a equivalent full-time stu r a range of qualificat	Private Training Esta hievement Compon of PTEs vary. Small single qualification f udents (EFTS). The ions to over a thous	ablishments ent fund,. er or fewer largest PTEs and EFTS.	Training Esta The government • Work w industry • Get at-r • Enable educatio • Improve	ablishment sector t expects PTEs to: rith employers to ensur- r needs risk young people into a Maori and Pasifika lea on to higher levels of le e adult literacy and nur	r e provision meets a career or furthe rners to progress earning	er education		Number of stu Number of eq Student ethn European	uivalent full- time nicity* 53%	Level of stu Level 1-2 Level 3-4	27,88 Idy 69 479
1 2013 t PTEs) th The size pecialis nan 20 e nay offe	he TEC funded 198 F prough its Student Ac and characteristics of ed PTEs may offer a equivalent full-time stu r a range of qualificat	Private Training Esta hievement Compon of PTEs vary. Small single qualification f udents (EFTS). The ions to over a thous	ablishments ent fund,. er or fewer largest PTEs and EFTS.	Training Esta The government • Work w industry • Get at-r • Enable educatio • Improve	ablishment sector t expects PTEs to: rith employers to ensur- r needs risk young people into a Maori and Pasifika lea on to higher levels of le	r e provision meets a career or furthe rners to progress earning	er education		Number of stu Number of eq Student ethn European Maori	uivalent full- time nicity* 53% 29%	Level of stu Level 1-2 Level 3-4 Level 5-6	27,88
2013 t PTEs) th The size Decialis Decialise Decialise Decialise Decialise Decialise Decialise De	he TEC funded 198 F prough its Student Ac and characteristics of ed PTEs may offer a equivalent full-time stu r a range of qualificat	Private Training Esta hievement Compon of PTEs vary. Small single qualification f udents (EFTS). The ions to over a thous	ablishments ent fund,. er or fewer largest PTEs and EFTS.	Training Esta The government • Work w industry • Get at-r • Enable educatio • Improve Tertiary Edu The Tertiary Edu	ablishment sector t expects PTEs to: rith employers to ensur- r needs risk young people into a Maori and Pasifika lea on to higher levels of le e adult literacy and nur	r e provision meets a career or furthe rners to progress earning neracy sets high expect	er education s from foundat tations for TEC	tion level O	Number of stu Number of eq Student ethn European Maori Pacific	uivalent full- time nicity* 53% 29% 18%	Level of stu Level 1-2 Level 3-4 Level 5-6 Level 7-8	27,88 Idy 69 479 309



Organisation Type: Private Training Establishment

Year: 2013 Fund: Student Achievement Component

Tertiary Education Commission Te Amorangi Mātauranga Matua

Helicopter Flight Training Limited

	sful Completi SES	on of		mpletion of ualificat
All Levels of Study	Level 1-2	*	All Levels of Study	Level 1
	Level 3-4	*		Level 3
4000/	Level 5-6	*		Level 5
100%	Level 7-8	*		Level 7
	Level 9-10	*		Level 9
* Information is not available for th	is level group.		* Information is not availa	able for this level group.

This measure shows the proportion of courses in a given year that are successfully completed.

7-8 9-10

ions

This measure shows the proportion of students in a given year who complete a qualification.

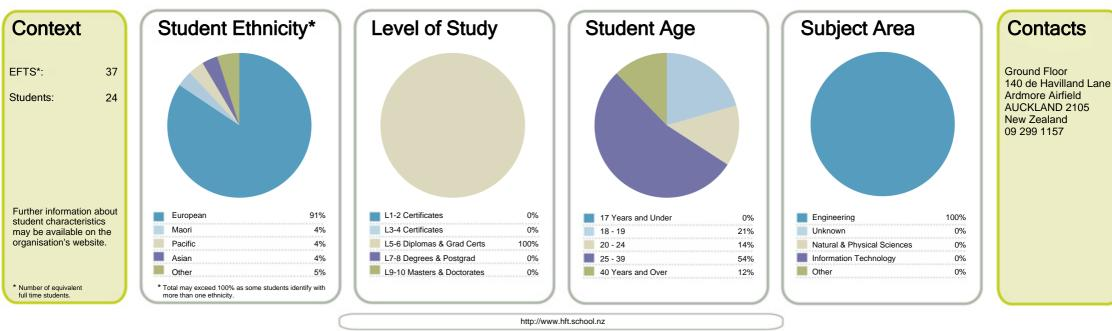
Highe	er Level St	udy
Level 1 - 4 Study	Level 1	
	Level 2	
	Level 3	
	Level 4	

www.tec.govt.nz

This measure shows the proportion of students in a given year who progress to study at a higher level after completing a qualification at levels 1 - 4.

Studen Reta	ts ined in St	udy
All Levels of Study	Level 1-2	
	Level 3-4	
	Level 5-6	
	Level 7-8	

This measure shows the proportion of students in a given year that complete a gualification or re-enrol at the same tertiary education organisation in the following year.





Helicopter Flight Training Limited

Madian, 050/

Organisation Type: **Private Training Establishment** Year: **2013** Fund: **Student Achievement Component**

Successful Completion of Courses

This measure shows the proportion of courses in a given year that are successfully completed.

		Median:	85%	
1	Helicopter Flight Training Limited		100%	1
1	Manaakitanga Aotearoa Charitable Trust		100%	1
1	New Zealand School of Radio Limited		100%	1
1	New Zealand Training Centre		100%	1
1	Palmerston North School of Design Ltd		100%	1
1	Pathways Bible and Mission College		100%	1
1	Rapu Ki Rua Institute		100%	1
1	Royal Business College Limited		100%	1
1	Safety N Action Limited		100%	1
1	Safety 'n Action Limited		100%	1
1	Taranaki Educare		100%	1
1	Te Ata Hou Trust		100%	1
13	Eastwest Coll of Intercultural Studies		99%	1
14	Techtorium NZ Institute of IT Ltd		99%	1
15	NZ School of Outdoor Studies Limited		99%	1
16	Literacy Aotearoa		99%	1
17	New Zealand College of Chiropractic		98%	1
18	College of Law NZ		97%	1
19	Alpha Training Centre		97%	1
20	NZ Inst of Electrolysis & Beauty Therapy		96%	1
21	The College of Future Learning NZ Ltd		96%	1
22	South Pacific Bible College		95%	1
23	Peter Minturn (NZ) Goldsmith School		95%	1
24	Nelson Aviation College		95%	1



Completion of **Qualifications**

This measure shows the proportion of students in a given year who complete a qualification.

Median: 80%

		weatan.	0070	
1	Agribusiness Training Limited		100%	
1	Air Hawke's Bay Ltd		100%	
1	AIS St Helens		100%	
1	Alphacrucis Limited		100%	
1	AMS Group Training		100%	
1	College of Law NZ		100%	
1	Eastwest Coll of Intercultural Studies		100%	
1	EDENZ Colleges Ltd		100%	
1	EnterpriseMIT		100%	
1	ICL Business School		100%	
1	Institute of Professional Legal Studies		100%	
1	Kyrewood Equestrian Centre Limited		100%	
1	Nelson Aviation College		100%	
1	New Zealand College of Chiropractic		100%	
1	New Zealand Management Academies		100%	
1	New Zealand School of Radio Limited		100%	
1	New Zealand Tertiary College Limited		100%	
1	New Zealand Training Centre		100%	
1	North Shore International Academy (NSIA)		100%	
1	North Shore Language School		100%	
1	NZ College of Massage		100%	
1	NZ School of Acupuncture & TCM		100%	
1	Pacific Int Hotel Management School Ltd		100%	
1	Palmerston North School of Design Ltd		100%	



This measure shows the proportion of students in a given year who progress to study at a higher level after completing a qualification at levels 1 - 4.

	N	ledian:	23%		
1	Laidlaw College Incorporated		95%	1	Evolu
2	Manaakitanga Aotearoa Charitable Trust		90%	1	KAAT
3	Whitecliffe College of Arts and Design		88%	1	Mana
4	Peter Minturn (NZ) Goldsmith School		83%	1	Nelso
5	ACG Yoobee School of Design.		81%	1	Skills
6	NZ School of Outdoor Studies Limited		80%	1	South
7	Hungry Creek Art and Crafts School		67%	1	Trinity
8	Patricks School of Hairdressing Limited		65%	8	Colleg
9	The Sir Edmund Hillary Outdoor Pursuits		64%	9	New 2
10	Alphacrucis Limited		63%	10	NZ So
11	New Zealand Management Academies		58%	11	Techt
12	New Zealand Career College Ltd		57%	12	HLC
13	The Learning Connexion Limited		55%	13	Institu
14	Faith Bible College		50%	14	Air Ha
14	Lotus Holistic Centre		50%	15	Toi W
14	Te Ata Hou Trust		50%	16	Intern
17	Te Wananga Takiura		49%	17	Mr Ba
18	Martin-Hautus		47%	18	EDEN
19	Design and Arts College of NZ Ltd		45%	19	Eastw
20	International Travel College of NZ		44%	20	Sir Ge
21	Servilles Academy Limited		43%	21	Trave
22	Excel Ministries - Performing Arts		42%	22	Kyrew
23	Alphacrucis International College		41%	23	South
24	The Hairdressing College		41%	24	Acade



This measure shows the proportion of students in a given year that complete a qualification or re-enrol at the same tertiary education organisation in the following year.

Median: 77%

1	Evolution School of Holistic Therapies	100%
1	KAAT Trust	100%
1	Manaakitanga Aotearoa Charitable Trust	100%
1	Nelson Aviation College	100%
1	Skills 4 Work Incorporated	100%
1	Southern Wings Limited	100%
1	Trinity Methodist Theological College	100%
8	College of Law NZ	98%
9	New Zealand College of Chiropractic	98%
10	NZ School of Outdoor Studies Limited	97%
11	Techtorium NZ Institute of IT Ltd	96%
12	HLC	96%
13	Institute of Professional Legal Studies	96%
14	Air Hawke's Bay Ltd	96%
15	Toi Whakaari: NZ Drama School	95%
16	International Aviation Academy of NZ Ltd	94%
17	Mr Barber Training Centre	93%
18	EDENZ Colleges Ltd	93%
19	Eastwest Coll of Intercultural Studies	93%
20	Sir George Seymour College	93%
21	Travel Careers & Training Limited	93%
22	Kyrewood Equestrian Centre Limited	92%
23	South Seas Film & Television School Ltd	91%
24	Academy of Diving Trust	91%

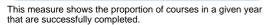


Helicopter Flight Training Limited

Modian: 85%

Organisation Type: **Private Training Establishment** Year: **2013** Fund: **Student Achievement Component**

Successful Completion of **Courses**



		Median:	85%	
25	Institute of Professional Legal Studies		95%	1
26	Patricks School of Hairdressing Limited		95%	1
27	Quantum Education Group Limited		95%	1
28	Quantum Education Group QT Limited		95%	1
29	North Shore International Academy (NSIA)		94%	1
30	School of Business Ltd		94%	1
31	Toi Whakaari: NZ Drama School		94%	1
32	Rangi Ruru Early Childhood College		94%	1
33	North Shore Language School		94%	1
34	Tectra Limited		94%	1
35	Ardmore Flying School		94%	1
36	Quantum Education Group ES Ltd		94%	1
37	Pacific Int Hotel Management School Ltd		94%	1
38	CTC Aviation Training (NZ) Limited		93%	1
39	EnterpriseMIT		93%	1
40	Martin-Hautus		93%	1
41	Auckland City Training School		93%	41
42	Mr Barber Training Centre		93%	42
43	New Zealand College of Chinese Medicine		93%	43
44	Sir George Seymour College		93%	44
45	Harrington\Vaughan Academy of Hairdress		92%	45
46	CPS Training		92%	46
47	Whitecliffe College of Arts and Design		92%	47
48	South Seas Film & Television School Ltd		92%	48



Completion of **Qualifications**

This measure shows the proportion of students in a given year who complete a qualification.

Modian: 80%

		Median:	80%
1	Pathways Bible and Mission College		100%
1	Quantum Education Group QT Limited		100%
1	Raffles College of Design and Commerce		100%
1	Rangi Ruru Early Childhood College		100%
1	Rapu Ki Rua Institute		100%
1	Safety 'n Action Limited		100%
1	South Pacific Bible College		100%
1	South Pacific College of Natural Medicin		100%
1	Te Tari Puna Ora O Aotearoa/NZ Childcare		100%
1	The College of Future Learning NZ Ltd		100%
1	The Cut Above Academy Limited		100%
1	Tipu Ora		100%
1	Training For You Limited		100%
1	Trinity Methodist Theological College		100%
1	Waikato Aero Club (Inc)		100%
1	Whitecliffe College of Arts and Design		100%
41	NZ School of Outdoor Studies Limited		99%
42	Blueprint for Learning		99%
43	Skills 4 Work Incorporated		99%
44	Good Shepherd College - Te Hepara Pai		97%
45	Sir George Seymour College		97%
46	Toi Whakaari: NZ Drama School		96%
47	NZ Inst of Electrolysis & Beauty Therapy		96%
48	Patricks School of Hairdressing Limited		96%



This measure shows the proportion of students in a given year who progress to study at a higher level after completing a qualification at levels 1 - 4.

%			Median:	23%		
%	25	Advanced Training Academy Limited		40%	25	Blueprint for Learning
%	25	AIS St Helens		40%	26	The Hairdressing Coll
%	25	Computer Power (NZ) Ltd (Spherion)		40%	27	NZ Inst of Electrolysis
%	25	Palmerston North School of Design Ltd		40%	28	School of Business Lt
%	25	Te Kura Motuhake o Te Ataarangi Inc		40%	29	Ministry Training Colle
%	30	Academy Group (NZ) Limited		40%	30	The Sir Edmund Hillar
%	31	ІТТІ		39%	31	Harrington\Vaughan A
%	32	New Zealand Welding School		38%	31	New Zealand School
%	33	Naturopathic College of New Zealand		37%	33	Te Tari Puna Ora O A
%	34	Sir George Seymour College		37%	34	Taruna College
%	35	Advance Training Centres		36%	35	Queenstown Resort C
%	35	Praxis		36%	36	Waikato School of Ha
%	37	Travel Careers & Training Limited		36%	37	Animation College Ne
%	38	The College of Future Learning NZ Ltd		35%	38	AMES Training and R
%	39	Lifeway College		34%	39	Alpha Training Centre
%	40	Workforce Development Limited		34%	40	ITTI
%	41	BEST Pacific Institute of Education Ltd		34%	41	Pathways Bible and M
%	42	English Teaching College		33%	42	Peter Minturn (NZ) Go
%	42	Raffles College of Design and Commerce		33%	43	New Zealand Tertiary
%	44	Avonmore Tertiary Institute		32%	44	Rangi Ruru Early Chil
%	45	Ministry Training College Of Nz		32%	45	Quantum Education G
%	46	Agriculture New Zealand		31%	46	South Pacific Bible Co
%	47	Turanga Ararau		31%	47	South Pacific College
%	48	Evolution School of Holistic Therapies		31%	48	Praxis



This measure shows the proportion of students in a given year that complete a qualification or re-enrol at the same tertiary education organisation in the following year.

8%			Median:	77%
%	25	Blueprint for Learning		91%
%	26	The Hairdressing College		91%
%	27	NZ Inst of Electrolysis & Beauty Therapy		91%
%	28	School of Business Ltd		90%
%	29	Ministry Training College Of Nz		90%
%	30	The Sir Edmund Hillary Outdoor Pursuits		89%
%	31	Harrington\Vaughan Academy of Hairdress		89%
%	31	New Zealand School of Radio Limited		89%
%	33	Te Tari Puna Ora O Aotearoa/NZ Childcare		89%
%	34	Taruna College		89%
%	35	Queenstown Resort College		89%
%	36	Waikato School of Hairdressing Limited		88%
%	37	Animation College New Zealand Limited		88%
%	38	AMES Training and Resource Centre Ltd		88%
%	39	Alpha Training Centre		88%
%	40	ІТТІ		87%
%	41	Pathways Bible and Mission College		87%
%	42	Peter Minturn (NZ) Goldsmith School		86%
%	43	New Zealand Tertiary College Limited		86%
%	44	Rangi Ruru Early Childhood College		86%
%	45	Quantum Education Group QT Limited		86%
%	46	South Pacific Bible College		86%
%	47	South Pacific College of Natural Medicin		86%
%	48	Praxis		85%



Helicopter Flight Training Limited

Organisation Type: **Private Training Establishment** Year: **2013** Fund: **Student Achievement Component**

Successful Completion of **Courses**



	1	Median:	85%		
49	New Zealand Inst of Fashion Tech Ltd		92%	49	An
50	Land Based Training Limited		92%	50	Th
51	Blueprint for Learning		91%	51	Alp
52	Good Shepherd College - Te Hepara Pai		91%	52	We
53	People Potential Limited		91%	53	AT
54	Kyrewood Equestrian Centre Limited		91%	54	Mr
55	Air Hawke's Bay Ltd		91%	55	Ma
56	New Zealand Tertiary College Limited		90%	56	Po
57	Te Kura Motuhake o Te Ataarangi Inc		90%	57	La
58	Academy of Diving Trust		90%	58	Те
59	Aperfield Montessori Trust		90%	59	As
60	Animation College New Zealand Limited		89%	60	Ha
61	New Zealand Management Academies		89%	61	Pe
62	Faith Bible College		89%	62	Au
63	South Pacific College of Natural Medicin		89%	63	NZ
64	NZ School of Food and Wine Ltd		89%	64	Co
65	Southern Wings Limited		89%	65	Ad
66	New Zealand Career College Ltd		89%	66	Pe
67	Academy Group (NZ) Limited		89%	67	Int
68	EDENZ Colleges Ltd		89%	68	Ac
69	Vineyard College		89%	69	Sc
70	International Aviation Academy of NZ Ltd		89%	70	Ca
71	Evolution School of Holistic Therapies		89%	71	Vir
72	Action Adventure		89%	72	Wa



Completion of **Qualifications**

This measure shows the proportion of students in a given year who complete a qualification.

Median: 80%

		moulain	0070
49	Anamata PTE - Whakatane		95%
50	The Learning Connexion Limited		95%
51	Alpha Training Centre		94%
52	Wellpark College		93%
53	ATC New Zealand		93%
54	Mr Barber Training Centre		92%
55	Manaakitanga Aotearoa Charitable Trust		91%
56	Porse ECE Training (NZ) Limited		91%
57	Land Based Training Limited		91%
58	Te Ata Hou Trust		91%
59	Ashton Warner Nanny Academy		91%
60	Harrington\Vaughan Academy of Hairdress		91%
61	Peter Minturn (NZ) Goldsmith School		90%
62	Auckland City Training School		90%
63	NZ College of Early Childhood Education		90%
64	Community Colleges New Zealand Ltd		90%
65	Advanced Training Academy Limited		88%
66	People Potential Limited		88%
67	International College of Camille		88%
68	Academy Group (NZ) Limited		88%
69	School of Business Ltd		87%
70	Carey Baptist College		87%
71	Vineyard College		87%
72	Waikato Institute for Leisure and Sport		87%



This measure shows the proportion of students in a given year who progress to study at a higher level after completing a qualification at levels 1 - 4.

	1	Median:	23%		
49	Harrington\Vaughan Academy of Hairdress		30%	49	Porse
50	Academy of Diving Trust		30%	50	Te Wa
51	New Zealand School of Education Limited		30%	51	Solom
52	Tipu Ora		29%	51	Vineya
53	The Hairdressing Academy & Col of Beauty		29%	53	Interna
54	Auckland City Training School		28%	54	The Cu
54	New Zealand Inst of Fashion Tech Ltd		28%	55	Ashton
56	Action Adventure		28%	56	Good S
57	Mara Marketing Limited		28%	57	Mahur
58	EastBay Rural Education Activities Inc.		27%	58	Tipu O
59	New Zealand Institute of Sport		27%	59	New Z
60	DAS International Academy		27%	60	Serville
61	The Cut Above Academy Limited		27%	61	Hair to
62	Quantum Education Group ES Ltd		27%	62	NZ Gra
63	Training For You Limited		26%	63	ACG Y
64	NZ Institute of Education 2007 Limited		26%	64	Safety
65	Onsite Education		25%	65	Palme
66	Anamata PTE - Whakatane		25%	66	Interna
67	Adventure Education		24%	67	AIS St
68	NZ College of Massage		24%	68	Whited
69	The Professional Bar & Restaurant School		24%	69	Media
70	Corporate Academy Group		23%	70	People
71	ATC New Zealand		23%	71	New Z
72	People Potential Limited		23%	72	AMS G



This measure shows the proportion of students in a given year that complete a qualification or re-enrol at the same tertiary education organisation in the following year.

		Median:	77%
49	Porse ECE Training (NZ) Limited		85%
50	Te Wananga Takiura		85%
51	Solomon Group		85%
51	Vineyard College		85%
53	International Pacific College NZ		85%
54	The Cut Above Academy Limited		84%
55	Ashton Warner Nanny Academy		84%
56	Good Shepherd College - Te Hepara Pai		84%
57	Mahurangi Technical Institute		84%
58	Tipu Ora		84%
59	New Zealand Inst of Fashion Tech Ltd		83%
60	Servilles Academy Limited		83%
61	Hair to Train		83%
62	NZ Graduate School of Education Limited		83%
63	ACG Yoobee School of Design.		83%
64	Safety 'n Action Limited		83%
65	Palmerston North School of Design Ltd		83%
66	International College of Camille		82%
67	AIS St Helens		82%
68	Whitecliffe College of Arts and Design		82%
69	Media Design School Limited		82%
70	People Potential Limited		82%
71	New Zealand Career College Ltd		82%
72	AMS Group Training		82%



Helicopter Flight Training Limited

Organisation Type: Private Training Establishment Year: 2013 Fund: Student Achievement Component

220

Successful Completion of Courses



		Median:	85%	
73	Crown Institute of Studies		89%	73
74	Ashton Warner Nanny Academy		89%	74
75	Bethlehem Institute Limited		88%	75
76	Tipu Ora		88%	76
77	Queens Academic Group Limited		88%	77
78	The Cut Above Academy Limited		88%	78
79	Te Wananga Takiura		88%	79
80	Te Tari Puna Ora O Aotearoa/NZ Childcare		88%	80
81	Sue's Computer Training Company		87%	81
82	Praxis		87%	82
83	International College of Camille		87%	83
84	Laidlaw College Incorporated		87%	84
85	Waikato School of Hairdressing Limited		87%	85
86	New Zealand Skydiving School Ltd		86%	86
87	New Zealand Institute of Sport		86%	87
88	Raffles College of Design and Commerce		86%	88
89	Waikato Institute for Leisure and Sport		86%	89
90	Air New Zealand Aviation Institute		86%	90
91	Carey Baptist College		86%	91
92	Advanced Training Academy Limited		86%	92
93	The Sir Edmund Hillary Outdoor Pursuits		86%	93
94	International Pacific College NZ		86%	94
95	HLC		86%	95
96	Trinity Methodist Theological College		86%	96



Completion of Qualifications

This measure shows the proportion of students in a given year who complete a qualification.

		Median:	80%
73	Excel Ministries - Performing Arts		86%
74	NZ School of Food and Wine Ltd		86%
75	International Travel College of NZ		86%
76	Academy of Diving Trust		86%
77	Te Wananga Takiura		86%
78	New Zealand Career College Ltd		86%
79	Corporate Academy Group		86%
80	Taruna College		86%
81	Quantum Education Group ES Ltd		85%
82	Aronui Technical Training Centre		85%
83	South Seas Film & Television School Ltd		85%
84	Animation College New Zealand Limited		85%
85	Ministry Training College Of Nz		85%
86	ACG Yoobee School of Design.		83%
87	Faith Bible College		83%
88	Sue's Computer Training Company		83%
89	The Hairdressing College		83%
90	Waikato School of Hairdressing Limited		83%
91	EastBay Rural Education Activities Inc.		81%
92	New Zealand Skydiving School Ltd		81%
93	NZ Institute of Education 2007 Limited		81%
94	New Zealand Institute of Sport		81%
95	Praxis		80%
96	G & H Training		80%

Student Progresssion to

Higher Level Study

This measure shows the proportion of students in a given year

who progress to study at a higher level after completing a

qualification at levels 1 - 4.

73 MSL Training Ltd

Hair to Train

Learning Post Ltd

73 Te Roopu A Iwi o Te Arawa

73

73

78 79

80

81

83 PEI

85

86 87

88

89

91

92

93

73 Auckland Hotel & Chefs Training School

Wellington Nannies College Limited Quantum Education Group Limited

Ashton Warner Nanny Academy

82 Netcor Campus (NZ Education & Tourism)

84 Elliott Hairdressing Training Centre Ltd Quantum Education Group QT Limited

Metro Training Services (MTS)

North Shore Language School

Rapu Ki Rua Institute 90 EDENZ Colleges Ltd

Tectra Limited

94 Vinevard College

96 Aromaflex Academy

Waikato School of Hairdressing Limited

Te Kohanga Reo National Trust Board

Taratahi Agricultural Training Centre

95 Waikato Institute for Leisure and Sport

New Zealand College of Chinese Medicine

Modian: 80%



This measure shows the proportion of students in a given year that complete a gualification or re-enrol at the same tertiary education organisation in the following year.

Modian: 77%

dian:	23%			Median:	77%
	22%	73	MSL Training Ltd		82%
	22%	73	NZ School of Food and Wine Ltd		82%
	22%	73	Te Roopu A Iwi o Te Arawa		82%
	22%	76	NZ School of Acupuncture & TCM		82%
	22%	77	Construction Trade Training Unit		82%
	22%	78	Gestalt Institute of NZ		82%
	22%	79	Excel Ministries - Performing Arts		82%
	21%	80	Academy Group (NZ) Limited		82%
	20%	81	Land Based Training Limited		81%
	19%	81	Pacific Int Hotel Management School Ltd		81%
	19%	83	Bethlehem Institute Limited		81%
	18%	83	Hungry Creek Art and Crafts School		81%
	18%	85	Air New Zealand Aviation Institute		81%
	18%	86	Wellcare Education Limited		80%
	18%	87	Target Education		80%
	17%	88	Ag Challenge Limited		80%
	16%	89	Wellington Nannies College Limited		79%
	15%	90	New Zealand Training Centre		79%
	15%	91	Action Adventure		79%
	15%	92	The National School of Aesthetics		79%
	15%	93	Wellpark College		78%
	14%	94	Lifeway College		78%
	14%	95	Faith Bible College		78%
	14%	96	Anamata PTE - Whakatane		78%



Helicopter Flight Training Limited

Organisation Type: Private Training Establishment Year: 2013 Fund: Student Achievement Component

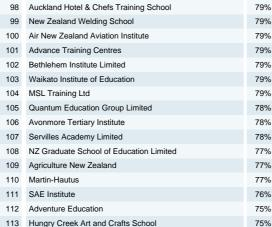
Successful Completion of Courses



Completion of Qualifications

This measure shows the proportion of courses in a given year that are successfully completed.

	Ν	/ledian:	85%		
97	Catholic Institute of Aotearoa NZ		86%	97	Taranaki Educare
98	AMS Group Training		86%	98	Auckland Hotel & Chefs Training S
99	NZ School of Acupuncture & TCM		86%	99	New Zealand Welding School
100	NZ Institute of Education 2007 Limited		86%	100	Air New Zealand Aviation Institute
101	Airways Training Centre		85%	101	Advance Training Centres
102	The Learning Connexion Limited		85%	102	Bethlehem Institute Limited
103	Porse ECE Training (NZ) Limited		85%	103	Waikato Institute of Education
104	Servilles Academy Limited		85%	104	MSL Training Ltd
105	International Travel College of NZ		85%	105	Quantum Education Group Limited
106	Taruna College		84%	106	Avonmore Tertiary Institute
107	Bay of Plenty College of Homeopathy Ltd		84%	107	Servilles Academy Limited
108	Fairview Educational Services Limited		84%	108	NZ Graduate School of Education I
109	Ag Challenge Limited		84%	109	Agriculture New Zealand
110	Maata Waka Enterprises		84%	110	Martin-Hautus
111	MSL Training Ltd		84%	111	SAE Institute
112	Wellpark College		83%	112	Adventure Education
113	The Hairdressing College		83%	113	Hungry Creek Art and Crafts School
114	Excel Ministries - Performing Arts		83%	114	Turanga Ararau
115	New Zealand Playcentre Federation Inc		83%	115	Catholic Institute of Aotearoa NZ
116	Queenstown Resort College		83%	116	The National School of Aesthetics
117	AIS St Helens		83%	117	KAAT Trust
118	Media Design School Limited		82%	118	English Teaching College
119	Hungry Creek Art and Crafts School		82%	119	Polyethnic Institute of Studies
120	English Teaching College		82%	120	Ag Challenge Limited



This measure shows the proportion of students in a given year who complete a qualification.

Median: 80%

80%

75%

75%

75%

75%

75%

74%

74%



This measure shows the proportion of students in a given year who progress to study at a higher level after completing a qualification at levels 1 - 4.

		Median:	23%	
97	Crown Institute of Studies		13%	97
98	Whitireia New Zealand Limited		13%	98
99	Agribusiness Training Limited		12%	99
100	National College of Security Personnel		11%	100
101	School of Business Ltd		11%	101
102	Nelson Technical Institute Ltd		11%	102
103	Samala Robinson Academy Ltd		10%	103
104	Polyethnic Institute of Studies		10%	104
104	Stotts Correspondence Education Ltd		10%	105
106	Air New Zealand Aviation Institute		10%	106
107	Waikato Institute of Education		10%	107
108	Kyrewood Equestrian Centre Limited		9%	108
108	NZ Inst of Electrolysis & Beauty Therapy		9%	109
108	Solomon Group		9%	110
111	New Zealand School of Radio Limited		8%	111
112	Ag Challenge Limited		8%	112
112	Elite Int School Of Beauty Therapy		8%	113
114	Mahurangi Technical Institute		8%	113
115	Land Based Training Limited		7%	113
116	Trade Education Limited		7%	113
117	Aronui Technical Training Centre		7%	117
118	NZ School of Food and Wine Ltd		7%	118
119	Community Colleges New Zealand Ltd		6%	119
120	Porse ECE Training (NZ) Limited		6%	120



This measure shows the proportion of students in a given year that complete a gualification or re-enrol at the same tertiary education organisation in the following year.

Modian: 77%

3%		r i i i i i i i i i i i i i i i i i i i	Median:	77%
8%	97	CPS Training		78%
8%	98	North Shore International Academy (NSIA)		78%
2%	99	NZ Institute of Education 2007 Limited		78%
%	100	Rapu Ki Rua Institute		77%
1%	101	Auckland Hotel & Chefs Training School		77%
%	102	Quantum Education Group Limited		77%
)%	103	Laidlaw College Incorporated		77%
)%	104	Polyethnic Institute of Studies		76%
)%	105	New Zealand Institute of Sport		76%
)%	106	ATC New Zealand		76%
)%	107	International Travel College of NZ		76%
9%	108	Netcor Campus (NZ Education & Tourism)		76%
9%	109	The College of Future Learning NZ Ltd		76%
9%	110	Tectra Limited		76%
3%	111	New Zealand College of Chinese Medicine		75%
3%	112	New Zealand Management Academies		75%
8%	113	Corporate Academy Group		75%
3%	113	CTC Aviation Training (NZ) Limited		75%
7%	113	Martin-Hautus		75%
7%	113	Trade Education Limited		75%
7%	117	Auckland City Training School		74%
7%	118	Royal Business College Limited		74%
6%	119	Turanga Ararau		74%
6%	120	New Zealand Skydiving School Ltd		73%



Helicopter Flight Training Limited

Organisation Type: Private Training Establishment Year: 2013 Fund: Student Achievement Component

Successful Completion of Courses



Completion of Qualifications

This measure shows the proportion of courses in a given year that are successfully completed.

	Med	dian:	85%		
121	Turanga Ararau		82%	121	Techtorium NZ
122	NZ College of Massage		82%	122	Literacy Aotean
123	Aromaflex Academy		82%	123	Te Roopu A Iw
124	ACG Yoobee School of Design.		82%	124	Taratahi Agricu
125	Auckland Hotel & Chefs Training School		82%	125	Construction T
126	The National School of Aesthetics		81%	126	Workforce Dev
127	Target Education		81%	127	Fairview Educa
128	Advance Training Centres		81%	128	Premier Hairdr
129	Skills 4 Work Incorporated		81%	129	Lotus Holistic (
130	Corporate Academy Group		81%	130	Solomon Grou
131	NZ Graduate School of Education Limited		81%	131	Tectra Limited
132	Taratahi Agricultural Training Centre		81%	132	The Sir Edmun
133	Solomon Group		81%	133	Evolution Scho
134	Ministry Training College Of Nz		81%	134	Netcor Campus
135	Nelson Technical Institute Ltd		81%	135	Onsite Educati
136	Agriculture New Zealand		81%	136	The Hairdressi
137	Design and Arts College of NZ Ltd		81%	137	Design and Art
138	NZ College of Early Childhood Education		80%	138	Elite Int School
139	Waikato Institute of Education		80%	139	New Zealand S
140	Adventure Education		80%	140	Hair to Train
141	Naturopathic College of New Zealand		80%	141	CPS Training
142	New Zealand School of Education Limited		80%	142	Ardmore Flying
143	Te Roopu A Iwi o Te Arawa		80%	143	Whitireia New 2
144	Polyethnic Institute of Studies		80%	144	Safety N Action

This measure shows the proportion of students in a given year who complete a qualification.

Madian, 000

•			Median:	80%
	121	Techtorium NZ Institute of IT Ltd		73%
•	122	Literacy Aotearoa		73%
,	123	Te Roopu A Iwi o Te Arawa		73%
•	124	Taratahi Agricultural Training Centre		72%
•	125	Construction Trade Training Unit		72%
•	126	Workforce Development Limited		71%
	127	Fairview Educational Services Limited		71%
	128	Premier Hairdressing Academy		71%
	129	Lotus Holistic Centre		71%
	130	Solomon Group		71%
	131	Tectra Limited		70%
	132	The Sir Edmund Hillary Outdoor Pursuits		70%
	133	Evolution School of Holistic Therapies		70%
•	134	Netcor Campus (NZ Education & Tourism)		70%
	135	Onsite Education		70%
•	136	The Hairdressing Academy & Col of Beauty		69%
	137	Design and Arts College of NZ Ltd		68%
	138	Elite Int School Of Beauty Therapy		68%
	139	New Zealand School of Education Limited		68%
	140	Hair to Train		67%
	141	CPS Training		67%
•	142	Ardmore Flying School		66%
•	143	Whitireia New Zealand Limited		65%
•	144	Safety N Action Limited		65%

Student Progresssion to Higher Level Study

This measure shows the proportion of students in a given year who progress to study at a higher level after completing a qualification at levels 1 - 4.

122 B 123 T 124 P 125 S 126 M 127 W 128 A 129 Ir 130 C 131 G 132 A	aruna College dueprint for Learning arget Education tremier Hairdressing Academy after Y n Action Limited fr Barber Training Centre Vellcare Education Limited MS Group Training nternational College of Camille construction Trade Training Unit
123 T 124 P 125 S 126 M 127 W 128 A 129 Ir 130 C 131 G 132 A 132 E	arget Education rremier Hairdressing Academy iafety 'n Action Limited Ar Barber Training Centre Vellcare Education Limited MS Group Training nternational College of Camille
124 P 125 S 126 M 127 V 128 A 129 Ir 130 C 131 G 132 A 132 E	remier Hairdressing Academy iafety 'n Action Limited Ir Barber Training Centre Vellcare Education Limited MS Group Training nternational College of Camille
125 S 126 M 127 W 128 A 129 Ir 130 C 131 G 132 A 132 E	afety 'n Action Limited Ir Barber Training Centre Vellcare Education Limited MS Group Training nternational College of Camille
126 M 127 W 128 A 129 Ir 130 C 131 G 132 A 132 E	Ir Barber Training Centre Vellcare Education Limited MS Group Training nternational College of Camille
127 W 128 A 129 Ir 130 C 131 G 132 A 132 E	Vellcare Education Limited MS Group Training nternational College of Camille
128 A 129 Ir 130 C 131 G 132 A 132 E	MS Group Training nternational College of Camille
129 Ir 130 C 131 G 132 A 132 E	nternational College of Camille
130 C 131 G 132 A 132 E	°
131 G 132 A 132 E	Construction Trado Training Unit
132 A 132 E	onstruction made maining onit
132 E	& H Training
	Ipha Training Centre
	Ilipse Institute
132 F	airview Educational Services Limited
132 F	ramework Solutions Limited
132 H	ILC
132 N	lew Zealand Tertiary College Limited
132 P	acific Training Institute (PTI)
132 P	lant & Food Research
132 S	auccess Maker Education Centre



This measure shows the proportion of students in a given year that complete a gualification or re-enrol at the same tertiary education organisation in the following year.

23%			Median:	77%
5%	121	Premier Hairdressing Academy		73%
5%	122	Quantum Education Group ES Ltd		73%
5%	123	Design and Arts College of NZ Ltd		73%
5%	124	Aronui Technical Training Centre		73%
5%	125	NZ College of Massage		72%
5%	126	Elliott Hairdressing Training Centre Ltd		72%
4%	127	Avonmore Tertiary Institute		72%
4%	128	Agriculture New Zealand		72%
3%	129	Bay of Plenty College of Homeopathy Ltd		71%
3%	129	Onsite Education		71%
2%	129	Sue's Computer Training Company		71%
0%	132	Carey Baptist College		71%
0%	133	Training For You Limited		71%
0%	134	Patricks School of Hairdressing Limited		71%
0%	134	Vet Nurse plus Limited		71%
0%	136	New Zealand Welding School		71%
0%	137	Waikato Institute for Leisure and Sport		71%
0%	138	Samala Robinson Academy Ltd		71%
0%	139	Raffles College of Design and Commerce		71%
0%	140	G & H Training		71%
	141	Whitireia New Zealand Limited		70%
	142	SAE Institute		69%
	143	The Learning Connexion Limited		68%
	144	Advanced Training Academy Limited		68%



Helicopter Flight Training Limited

Organisation Type: Private Training Establishment Year: 2013 Fund: Student Achievement Component

Successful Completion of Courses



who complete a qualification.

Completion of Qualifications

This measure shows the proportion of students in a given year

Median:

80%

65% 65%

65%

65% 65% 64% 64% 62% 61% 61% 59%

58% 58% 58%

57% 57%

57% 56%

55%

55%

54% 54%

52%

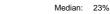
52%

This measure shows the proportion of courses in a given year that are successfully completed.

	Media	an: 8	5%		
145	Elite Int School Of Beauty Therapy	ε	0%	145	DAS International Academy
146	New Zealand Welding School	ε	0%	146	Gestalt Institute of NZ
147	Onsite Education	7	9%	147	SENZ Training and Employment Centre
148	The Hairdressing Academy & Col of Beauty	7	9%	148	International Pacific College NZ
149	ATC New Zealand	7	9%	149	Vet Nurse plus Limited
150	East Auckland Performing Arts Limited	7	8%	150	Crown Institute of Studies
151	SAE Institute	7	8%	151	VETEL
152	Aronui Technical Training Centre	7	8%	152	Action Adventure
153	Lotus Holistic Centre	7	8%	153	Samala Robinson Academy Ltd
154	Samala Robinson Academy Ltd	7	8%	154	Wellcare Education Limited
155	Lifeway College	7	7%	155	Alphacrucis International College
156	G & H Training	7	7%	156	The Professional Bar & Restaurant School
157	Training For You Limited	7	7%	157	Nelson Technical Institute Ltd
158	National College of Security Personnel	7	5%	158	East Auckland Performing Arts Limited
159	Anamata PTE - Whakatane	7	5%	159	BEST Pacific Institute of Education Ltd
160	ІТТІ	7	5%	160	Te Kohanga Reo National Trust Board
161	Netcor Campus (NZ Education & Tourism)	7	5%	161	Te Kura Motuhake o Te Ataarangi Inc
162	Hair to Train	7	4%	162	Pacific Training Institute (PTI)
163	Avonmore Tertiary Institute	7	3%	163	National College of Security Personnel
164	Workforce Development Limited	7	3%	164	Royal Business College Limited
165	DAS International Academy	7	3%	165	Target Education
166	Gestalt Institute of NZ	7	2%	166	Future Skills Academy Limited
167	Alphacrucis International College	7	2%	167	Elliott Hairdressing Training Centre Ltd
168	Vet Nurse plus Limited	7	1%	168	Lifeway College



This measure shows the proportion of students in a given year who progress to study at a higher level after completing a qualification at levels 1 - 4.





This measure shows the proportion of students in a given year that complete a gualification or re-enrol at the same tertiary education organisation in the following year.

Median: 77%

145	New Zealand School of Education Limited	66%
146	Crown Institute of Studies	66%
147	Taratahi Agricultural Training Centre	66%
148	Fairview Educational Services Limited	65%
149	The Hairdressing Academy & Col of Beauty	65%
150	DAS International Academy	65%
151	Maata Waka Enterprises	65%
152	Waikato Institute of Education	64%
153	The Film School	64%
154	Workforce Development Limited	63%
155	Adventure Education	62%
156	Te Kohanga Reo National Trust Board	62%
157	NZ College of Early Childhood Education	62%
158	Aromaflex Academy	60%
159	East Auckland Performing Arts Limited	60%
159	Te Ata Hou Trust	60%
161	Elite Int School Of Beauty Therapy	59%
162	Queens Academic Group Limited	59%
163	Te Wananga Whare Tapere O Takitimu	59%
164	Te Kura Motuhake o Te Ataarangi Inc	58%
165	EastBay Rural Education Activities Inc.	58%
166	National College of Security Personnel	58%
167	ICL Business School	57%
168	The Professional Bar & Restaurant School	57%



Helicopter Flight Training Limited

Organisation Type: Private Training Establishment Year: 2013 Fund: Student Achievement Component

Successful Completion of Courses



This measure shows the proportion of courses in a given year

that are successfully completed.

	Μ	edian: 85%		
169	Community Colleges New Zealand Ltd	71%	169	Naturopathic Co
170	Premier Hairdressing Academy	71%	170	Queens Academ
171	Agribusiness Training Limited	70%	171	Aperfield Montes
172	Te Kohanga Reo National Trust Board	70%	172	Trade Education
173	BEST Pacific Institute of Education Ltd	70%	173	Southern Wings
174	Waikato Aero Club (Inc)	69%	174	HLC
175	The Professional Bar & Restaurant School	68%	175	Bay of Plenty Co
176	EastBay Rural Education Activities Inc.	68%	176	Media Design S
177	Future Skills Academy Limited	67%	177	Maata Waka En
178	Construction Trade Training Unit	67%	178	Success Maker
179	Wellcare Education Limited	67%	179	ITTI
180	Success Maker Education Centre	67%	180	Mara Marketing
181	Whitireia New Zealand Limited	66%	181	Aromaflex Acad
182	SENZ Training and Employment Centre	66%	182	New Zealand Co
183	Trade Education Limited	65%	183	International Avi
184	Mara Marketing Limited	65%	184	National Council
185	VETEL	64%	185	Queenstown Re
186	ICL Business School	62%	186	Te Wananga Wł
187	Te Wananga Whare Tapere O Takitimu	61%	187	Travel Careers &
188	Elliott Hairdressing Training Centre Ltd	52%	188	Laidlaw College
189	Pacific Training Institute (PTI)	51%	189	New Zealand Pla
190	KAAT Trust	50%	190	Airways Training
191	Alphacrucis Limited	43%	190	AMES Training a
192	The Film School	42%	190	Computer Powe



Completion of

This measure shows the proportion of students in a given year who complete a qualification.

Madian, 000

%			Median:	80%
%	169	Naturopathic College of New Zealand		51%
%	170	Queens Academic Group Limited		49%
%	171	Aperfield Montessori Trust		49%
%	172	Trade Education Limited		46%
%	173	Southern Wings Limited		42%
%	174	HLC		40%
%	175	Bay of Plenty College of Homeopathy Ltd		40%
%	176	Media Design School Limited		39%
%	177	Maata Waka Enterprises		39%
%	178	Success Maker Education Centre		39%
%	179	ІТТІ		38%
%	180	Mara Marketing Limited		37%
%	181	Aromaflex Academy		31%
%	182	New Zealand College of Chinese Medicine		26%
%	183	International Aviation Academy of NZ Ltd		23%
%	184	National Council of YMCAs of New Zealand		23%
%	185	Queenstown Resort College		17%
%	186	Te Wananga Whare Tapere O Takitimu		15%
%	187	Travel Careers & Training Limited		4%
%	188	Laidlaw College Incorporated		3%
%	189	New Zealand Playcentre Federation Inc		2%
%	190	Airways Training Centre		
%	190	AMES Training and Resource Centre Ltd		
%	190	Computer Power (NZ) Ltd (Spherion)		

Student Progresssion to Higher Level Study

This measure shows the proportion of students in a given year who progress to study at a higher level after completing a qualification at levels 1 - 4.





This measure shows the proportion of students in a given year that complete a gualification or re-enrol at the same tertiary education organisation in the following year.

Modian: 77%

		Median:	77%
169	Catholic Institute of Aotearoa NZ		56%
170	Alphacrucis International College		56%
171	Aperfield Montessori Trust		53%
172	Agribusiness Training Limited		52%
173	Ardmore Flying School		52%
174	Lotus Holistic Centre		51%
175	Airways Training Centre		50%
176	Nelson Technical Institute Ltd		49%
177	BEST Pacific Institute of Education Ltd		48%
178	Community Colleges New Zealand Ltd		47%
179	English Teaching College		47%
180	Alphacrucis Limited		43%
181	Mara Marketing Limited		43%
182	North Shore Language School		43%
183	Pacific Training Institute (PTI)		42%
184	The NZ School of Travel & Tourism		40%
185	Naturopathic College of New Zealand		39%
186	Advance Training Centres		39%
187	Stotts Correspondence Education Ltd		37%
188	Literacy Aotearoa		36%
189	Success Maker Education Centre		35%
190	Metro Training Services (MTS)		32%
191	PEI		29%
192	EnterpriseMIT		20%



Helicopter Flight Training Limited

Organisation Type: **Private Training Establishment** Year: **2013** Fund: **Student Achievement Component**

Successful Completion of Courses

This measure shows the proportion of courses in a given year that are successfully completed.

		Median:	85%	
193	National Council of YMCAs of New Zealand		35%	190
194	AMES Training and Resource Centre Ltd		33%	190
195	Metro Training Services (MTS)		32%	190
196	The NZ School of Travel & Tourism		27%	190
197	Ecumenical Board of Theological Studies		25%	190
198	Travel Careers & Training Limited		4%	190
199	Computer Power (NZ) Ltd (Spherion)		3%	190
200	Ellipse Institute		0%	190
200	Mahurangi Technical Institute		0%	190
200	Plant & Food Research		0%	190
200	Te Kotahitanga Training		0%	190



Completion of Qualifications

This measure shows the proportion of students in a given year who complete a qualification.

	I	Median:	80%
190	CTC Aviation Training (NZ) Limited		
190	Ecumenical Board of Theological Studies		
190	Ellipse Institute		
190	Helicopter Flight Training Limited		
190	Mahurangi Technical Institute		
190	Metro Training Services (MTS)		
190	New Zealand Inst of Fashion Tech Ltd		
190	Plant & Food Research		
190	Te Kotahitanga Training		

190 The Film School

190 The NZ School of Travel & Tourism

Student Progresssion to Higher Level Study

This measure shows the proportion of students in a given year who progress to study at a higher level after completing a qualification at levels 1 - 4.





This measure shows the proportion of students in a given year that complete a qualification or re-enrol at the same tertiary education organisation in the following year.

Modian: 77%

iun.	2070		
		193	New

		weulan.	1170
193	New Zealand Playcentre Federation Inc		19%
194	Ellipse Institute		19%
195	Framework Solutions Limited		17%
196	Computer Power (NZ) Ltd (Spherion)		9%
197	Te Whare Wananga O Te Pihopatanga		5%
198	Chubb Training Solutions		0%
198	Ecumenical Board of Theological Studies		0%
198	Plant & Food Research		0%
198	Taranaki Educare		0%
198	Waikato Aero Club (Inc)		0%
198	Workbase		0%