

Tertiary Education Commission Te Amorangi Mātauranga Matua

The Private Training Establishment sector

Year: 2011

Courses	completion of	Completion of Qualifications	Student Progresssion to Higher Level Study	Students Retained in Stud
Level 1-2 Level 3-4 Level 5-6 Level 7-8	72% 81% 82% 86%	Level 1-2 61% Level 3-4 76% Level 5-6 80% Level 7-8 94% Level 9-10 76%	Level 1 * % Level 2 39% Level 3 33% Level 4 20%	Level 1-2 53% Level 3-4 65% Level 5-6 59% Level 7-8 78% Level 9-10 74%
measure shows the proportion that are successfully complete		This measure shows the proportion of students in a given year who complete a qualification.	This measure shows the proportion of students in a given year who progress to study at a higher level after completing a qualification at levels 1 - 4.	This measure shows the proportion of students in a giv g year that complete a qualification or re-enrol at the san tertiary education organisation in the following year.
About the Private Tr	aining Establish	nent sector Government expectations of t Training Establishment secto		t

Comparing PTEs may be difficult due to additional funding for some PTEs, and also the different sizes of PTEs.

The nature of enrolments at a specific PTE will influence its performance as well as the quality of the provision. For example, part-time and extra-mural students often have work or family commitments and cannot devote as much time and energy to their studies. They may also have different study goals.

An increase in enrolments in lengthy gualifications in 2011 may lower some TEOs' gualification completion rate

- employment or higher-level education
- Deliver tailored learning opportunities, such as marae and iwi-based • provision and Pasifika learning enviornments and training
- Provide speicalised qualifications and training ٠

Tertiary Education Strategy

The Tertiary Education Strategy calls for better performance from the tertiary education sector as well as raising achievment for all learners under 25, and for Māori and Pacific learners.

Number of students in to Number of equivalent ful	53,363 28,473		
Student ethnicity*		Level of study	,
European	52%	Level 1-2	1%
Maori	28%	Level 3-4	52%
Pacific	16%	Level 5-6	29%
Asian	11%	Level 7-8	17%
Other	3%	Level 9-10	0%

*Total may exceed 100% as some students identify with more than one ethnicity.



Tertiary Education Commission Te Amorangi Mātauranga Matua


New Zealand College of Chinese Medicine



This measure shows the proportion of courses in a given year that are successfully completed.

This measure shows the proportion of students in a given year who complete a qualification.

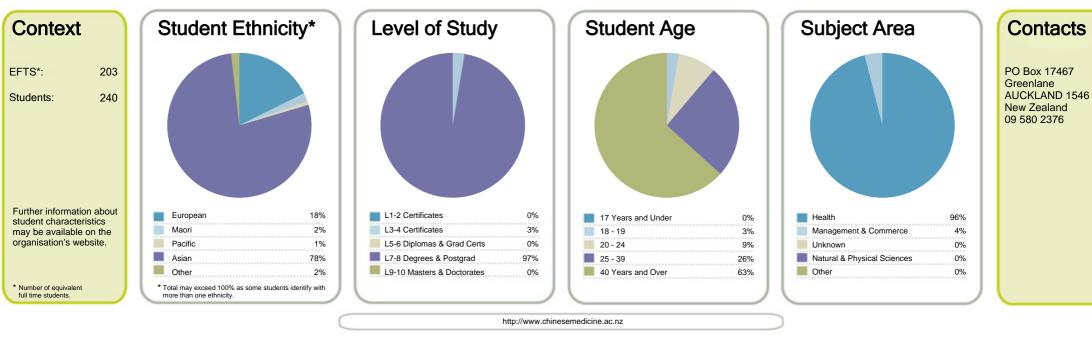




This measure shows the proportion of students in a given year who progress to study at a higher level after completing a qualification at levels 1 - 4.

www.tec.govt.nz

This measure shows the proportion of students in a given year	
hat complete a qualification or re-enrol at the same tertiary	
education organisation in the following year.	





New Zealand College of Chinese Medicine

Median: 86%

Successful Completion of Courses



who complete a qualification.

Completion of **Qualifications**

This measure shows the proportion of students in a given year

This measure shows the proportion of courses in a given year that are successfully completed.

1	EDENZ Colleges Ltd	100%	1	Action A
1	Manaakitanga Aotearoa Charitable Trust	100%	1	Advance
1	North Shore Language School	100%	1	Agribusir
1	NZ School of Outdoor Studies Limited	100%	1	Agricultu
1	Occupational Safety Management (NZ) Ltd	100%	1	AIS St H
1	Peter Minturn (NZ) Goldsmith School	100%	1	AMES T
1	Solomon Group	100%	1	AMS Gro
1	Taranaki Educare	100%	1	Ardmore
1	Trinity Methodist Theological College	100%	1	College of
10	Eastwest Coll of Intercultural Studies	99%	1	Eastwes
11	Mr Barber Training Centre	99%	1	EDENZ (
12	Literacy Aotearoa	98%	1	Hungry C
13	College of Law NZ	98%	1	Internatio
14	New Zealand College of Chiropractic	98%	1	New Zea
15	Tipu Ora	97%	1	New Zea
16	The College of Future Learning NZ Ltd	97%	1	New Zea
17	Ardmore Flying School	97%	1	North Sh
18	Pathways Bible and Mission College	95%	1	NZ Colle
19	Polyethnic Institute of Studies	95%	1	NZ Scho
20	Pacific Int Hotel Management School Ltd	95%	1	Pacific Ir
21	The Sir Edmund Hillary Outdoor Pursuits	95%	1	Peter Mi

	I	Median:	80%	
1	Action Adventure		100%	
1	Advance Training Centres		100%	
1	Agribusiness Training Limited		100%	
1	Agriculture New Zealand		100%	
1	AIS St Helens		100%	
1	AMES Training and Resource Centre Ltd		100%	
1	AMS Group Training		100%	
1	Ardmore Flying School		100%	
1	College of Law NZ		100%	
1	Eastwest Coll of Intercultural Studies		100%	
1	EDENZ Colleges Ltd		100%	
1	Hungry Creek Art and Crafts School		100%	
1	International College of Camille		100%	
1	New Zealand College of Chinese Medicine		100%	
1	New Zealand Tertiary College Limited		100%	
1	New Zealand Training Centre		100%	
1	North Shore Language School		100%	
1	NZ College of Massage		100%	
1	NZ School of Outdoor Studies Limited		100%	
1	Pacific Int Hotel Management School Ltd		100%	
1	Peter Minturn (NZ) Goldsmith School		100%	

Organisation Type: **Private Training Establishment** Year: **2011**

Median: 23%



This measure shows the proportion of students in a given year who progress to study at a higher level after completing a qualification at levels 1 - 4.

1	Te Kura Motuhake o Te Ataarangi Inc	100%	1	
2	Manaakitanga Aotearoa Charitable Trust	94%	1	
3	Yoobee School of Design.	80%	1	
4	NZ School of Outdoor Studies Limited	78%	1	
5	New Zealand Career College Ltd	68%	5	
6	Whitecliffe College of Arts and Design	68%	6	,
7	Hungry Creek Art and Crafts School	67%	7	,
7	The Sir Edmund Hillary Outdoor Pursuits	67%	8	
9	Peter Minturn (NZ) Goldsmith School	64%	9	
10	Raffles College of Design and Commerce	64%	10	
11	Martin-Hautus	63%	11	
12	Pacific Training Institute (PTI)	60%	12	
12	The NZ School of Travel & Tourism	60%	13	
14	Te Wananga Takiura	59%	14	
15	Patricks School of Hairdressing Limited	57%	15	
16	The Learning Connexion Limited	52%	16	
17	Faith Bible College	50%	17	
17	Taranaki Educare	50%	18	
19	Excel Ministries - Performing Arts	49%	19	
20	Design and Arts College of NZ Ltd	48%	20	
21	Hair to Train	45%	21	ľ



This measure shows the proportion of students in a given year that complete a qualification or re-enrol at the same tertiary education organisation in the following year.

Median: 75%

%	1	Air New Zealand Aviation Institute	100%
%	1	EDENZ Colleges Ltd	100%
%	1	Manaakitanga Aotearoa Charitable Trust	100%
%	1	New Zealand School of Radio Limited	100%
%	5	NZ School of Outdoor Studies Limited	98%
%	6	College of Law NZ	98%
%	7	Corporate Academy Group	97%
%	8	The Film School	97%
%	9	Institute of Professional Legal Studies	97%
%	10	Elliott Hairdressing Training Centre Ltd	96%
%	11	Mr Barber Training Centre	96%
%	12	Peter Minturn (NZ) Goldsmith School	95%
%	13	New Zealand Training Centre	95%
%	14	NZ Inst of Electrolysis & Beauty Therapy	95%
%	15	New Zealand College of Chiropractic	95%
%	16	Pathways Bible and Mission College	93%
%	17	Ashton Warner Nanny Academy	93%
%	18	Toi Whakaari: NZ Drama School	93%
%	19	Travel Careers & Training Limited	92%
%	20	Faith Bible College	92%
%	21	Te Wananga Whare Tapere O Takitimu	91%

Please note that the associated effects of the earthquakes may have had an impact on 2011 student performance for TEOs with provision in Canterbury. The following organisations have notified the TEC of an impact or have main campuses in Canterbury: Air New Zealand Aviation Institute, Airways Training Centre, Aperfield Montessori Trust, ATC New Zealand, Avonmore Tertiary Institute, Community Colleges New Zealand Ltd, Design and Arts College of NZ Ltd, Ecumenical Board of Theological Studies, Gestalt Institute of NZ, Maata Waka Enterprises, Yoobee (Natcoll Design School), NZ College of Early Childhood Education, NZ Graduate School of Education Limited, NZ School of Food and Wine Ltd, New Zealand College of Chinese Medicine, New Zealand Skydiving School Ltd, Occupational Safety Management (NZ) Ltd, Plant & Food Research, Rangi Ruru Early Childhood College, Royal Business College Limited, The NZ School of Travel & Tourism, The National School of Aesthetics, Travel Careers & Training Limited.



New Zealand College of Chinese Medicine

Modian: 86%

Successful Completion of Courses



Completion of Qualifications

This measure shows the proportion of courses in a given year that are successfully completed.

	Median	86%		
22	Queenstown Resort College	94%	1	Roy
23	Institute of Professional Legal Studies	94%	1	Solo
24	Royal Business College Limited	94%	1	Tara
25	Travel Careers & Training Limited	93%	1	Te \
26	English Teaching College	93%	1	The
27	Whitireia Performing Arts Company Ltd	93%	1	The
28	New Zealand Training Centre	93%	1	The
29	Alpha Training Centre	93%	1	Trin
30	Waikato Institute for Leisure and Sport	92%	1	Whi
31	Techtorium NZ Institute of IT Ltd	92%	31	Goo
32	NZ Inst of Electrolysis & Beauty Therapy	92%	32	Nev
33	National College of Security Personnel	92%	33	Pac
34	Nelson Technical Institute Ltd	92%	34	Ellic
35	North Shore International Academy (NSIA)	92%	35	Mar
36	Te Wananga Whare Tapere O Takitimu	92%	36	Aro
37	New Zealand School of Radio Limited	92%	37	Te
38	Sir George Seymour College	92%	38	Sir
39	Quantum Education Group QT Limited	92%	39	NZ
40	Rangi Ruru Early Childhood College	92%	40	Sou
41	The Hairdressing College	92%	41	Inst
42	Evolution School of Holistic Therapies	92%	42	Mr E



Modian: 80%

	Med	dian:	80%	
1	Royal Business College Limited	1	100%	
1	Solomon Group	1	100%	
1	Taranaki Educare	1	100%	
1	Te Wananga Whare Tapere O Takitimu	1	100%	
1	The College of Future Learning NZ Ltd	1	100%	
1	The Learning Connexion Limited	1	100%	
1	The Sir Edmund Hillary Outdoor Pursuits	1	100%	
1	Trinity Methodist Theological College	1	100%	
1	Whitecliffe College of Arts and Design	1	100%	
31	Good Shepherd College - Te Hepara Pai		99%	
32	New Zealand Skydiving School Ltd		99%	
33	Pacific Training Institute (PTI)		98%	
34	Elliott Hairdressing Training Centre Ltd		98%	
35	Manaakitanga Aotearoa Charitable Trust		97%	
36	Aromaflex Academy		96%	
37	Te Tari Puna Ora O Aotearoa/NZ Childcare		95%	
38	Sir George Seymour College		95%	
39	NZ Inst of Electrolysis & Beauty Therapy		95%	
40	South Pacific College of Natural Medicin		95%	
41	Institute of Professional Legal Studies		95%	
42	Mr Barber Training Centre		94%	

Organisation Type: **Private Training Establishment** Year: **2011**

Median: 23%



This measure shows the proportion of students in a given year who progress to study at a higher level after completing a qualification at levels 1 - 4.

22	International Travel College of NZ	45%	22	NZ Institu
23	Ministry Training College Of Nz	44%	23	Land Bas
23	New Zealand Tertiary College Limited	44%	24	Alpha Tra
25	Action Adventure	43%	25	Te Tari P
26	Corporate Academy Group	42%	26	Blueprint
27	Rapu Ki Rua Institute	41%	27	South Sea
28	New Zealand Management Academies	40%	28	Construct
29	Palmerston North School of Design Ltd	40%	29	Sir Georg
30	The Cut Above Academy Limited	40%	30	The Haird
31	Ellipse Institute	40%	31	Queensto
32	Academy Group (NZ) Limited	39%	32	Rangi Ru
33	Advance Training Centres	39%	33	Informatio
34	Alphacrucis Limited	38%	34	New Zeal
35	New Zealand Welding School	38%	35	Good She
36	Sir George Seymour College	37%	36	AIS St He
37	Tipu Ora	37%	37	Ardmore
38	ATC New Zealand	37%	38	Porse EC
39	New Zealand College of Chinese Medicine	37%	39	Waikato I
40	Metro Training Services (MTS)	36%	40	Bethleher
41	Advanced Training Academy Limited	35%	41	Whitireia
41	Computer Power (NZ) Ltd (Spherion)	35%	42	Electec N



This measure shows the proportion of students in a given year that complete a qualification or re-enrol at the same tertiary education organisation in the following year.

Madian, 750

		Median:	75%
22	NZ Institute of Education 2007 Limited		91%
23	Land Based Training Limited		90%
24	Alpha Training Centre		90%
25	Te Tari Puna Ora O Aotearoa/NZ Childcare		90%
26	Blueprint for Learning		89%
27	South Seas Film & Television School Ltd		89%
28	Construction Trade Training Unit		89%
29	Sir George Seymour College		89%
30	The Hairdressing College		88%
31	Queenstown Resort College		87%
32	Rangi Ruru Early Childhood College		87%
33	Information Technology Training Inst.		86%
34	New Zealand College of Chinese Medicine		86%
35	Good Shepherd College - Te Hepara Pai		86%
36	AIS St Helens		86%
37	Ardmore Flying School		85%
38	Porse ECE Training (NZ) Limited		85%
39	Waikato Institute for Leisure and Sport		85%
40	Bethlehem Institute Limited		84%
41	Whitireia New Zealand Limited		84%
42	Electec National College of Tech Ltd		84%

Please note that the associated effects of the earthquakes may have had an impact on 2011 student performance for TEOs with provision in Canterbury. The following organisations have notified the TEC of an impact or have main campuses in Canterbury: Air New Zealand Aviation Institute, Airways Training Centre, Aperfield Montessori Trust, ATC New Zealand, Avonmore Tertiary Institute, Community Colleges New Zealand Ltd, Design and Arts College of NZ Ltd, Ecumenical Board of Theological Studies, Gestalt Institute of NZ, Maata Waka Enterprises, Yoobee (Natcoll Design School), NZ College of Early Childhood Education, NZ Graduate School of Education Limited, NZ School of Food and Wine Ltd, New Zealand College of Chinese Medicine, New Zealand Skydiving School Ltd, Occupational Safety Management (NZ) Ltd, Plant & Food Research, Rangi Ruru Early Childhood College, Royal Business College Limited, The NZ School of Travel & Tourism, The National School of Aesthetics, Travel Careers & Training Limited.



New Zealand College of Chinese Medicine

Madian, 000

Successful Completion of Courses



Completion of **Qualifications**

This measure shows the proportion of courses in a given year that are successfully completed.

	Me	edian:	86%		
43	Vineyard College		91%	43	Pat
44	Hungry Creek Art and Crafts School		91%	44	Evo
45	Te Wananga Takiura		91%	45	Alpl
46	Porse ECE Training (NZ) Limited		91%	45	The
47	Animation College New Zealand Limited		91%	47	Car
48	Lifeway College		91%	48	Life
49	New Zealand College of Chinese Medicine		91%	49	We
50	Bethlehem Institute Limited		91%	50	The
51	New Zealand Tertiary College Limited		91%	51	Por
52	New Zealand Inst of Fashion Tech Ltd		91%	52	Des
53	The Film School		90%	53	The
54	Taratahi Agricultural Training Centre		90%	54	Wh
55	Carey Baptist College		90%	55	Pra
56	Ag Challenge Limited		90%	56	Ash
57	Good Shepherd College - Te Hepara Pai		89%	57	Mal
58	Faith Bible College		89%	58	NZ
59	People Potential Limited		89%	59	Aca
60	Praxis		89%	60	Fait
61	Te Ata Hou Trust		89%	61	Info
62	Air New Zealand Aviation Institute		89%	62	MS
63	Whitecliffe College of Arts and Design		89%	63	Aa



Madian, 000

		Median:	80%	
43	Pathways Bible and Mission College		94%	43
44	Evolution School of Holistic Therapies		94%	44
45	Alpha Training Centre		93%	45
45	The Film School		93%	46
47	Carey Baptist College		93%	47
48	Lifeway College		92%	48
49	Wellpark College		92%	48
50	The Hairdressing College		91%	50
51	Porse ECE Training (NZ) Limited		91%	51
52	Design and Arts College of NZ Ltd		91%	52
53	The Cut Above Academy Limited		91%	53
54	Whitireia New Zealand Limited		91%	54
55	Praxis		90%	55
56	Ashton Warner Nanny Academy		90%	56
57	Mahurangi Technical Institute		90%	57
58	NZ School of Acupuncture & TCM		89%	58
59	Academy of Diving Trust		89%	59
60	Faith Bible College		89%	60
61	Information Technology Training Inst.		88%	61
62	MSL Training Ltd		88%	62
63	Ag Challenge Limited		88%	63

Organisation Type: **Private Training Establishment** Year: **2011**

Median: 23%



This measure shows the proportion of students in a given year who progress to study at a higher level after completing a qualification at levels 1 - 4.

		wedian:	23%		
43	Turanga Ararau		34%	43	Anamata
44	NZ College of Massage		34%	44	Headqua
45	Naturopathic College of New Zealand		34%	44	People F
46	The National School of Aesthetics		33%	44	Solomor
47	Te Kohanga Reo National Trust Board		33%	44	Wellingto
48	Quantum Education Group ES Ltd		33%	48	The Nati
48	Workforce Development Limited		33%	49	National
50	Servilles Academy Limited		33%	50	Hungry (
51	Headquarters Hairdressing Academy Ltd		32%	51	NZ Scho
52	Information Technology Training Inst.		32%	52	Hair to T
53	Academy of Diving Trust		31%	53	Mahurar
54	MSL Training Ltd		31%	54	Premier
55	Whitireia Performing Arts Company Ltd		31%	55	Taruna (
56	Alphacrucis International College		29%	56	Pacific Ir
57	Waikato Institute of Education		29%	57	New Zea
58	NZ Institute of Education 2007 Limited		28%	58	Gestalt I
59	PEI		28%	59	Ministry
60	Quantum Education Group Limited		27%	60	EastBay
61	BEST Pacific Institute of Education Ltd		27%	60	Tipu Ora
62	Fairview Educational Services Limited		27%	60	Vineyard
63	Adventure Education		27%	63	Wellcare



This measure shows the proportion of students in a given year that complete a qualification or re-enrol at the same tertiary education organisation in the following year.

		Median:	75%
43	Anamata PTE - Whakatane		84%
44	Headquarters Hairdressing Academy Ltd		83%
44	People Potential Limited		83%
44	Solomon Group		83%
44	Wellington Nannies College Limited		83%
48	The National School of Aesthetics		83%
49	National College of Security Personnel		83%
50	Hungry Creek Art and Crafts School		83%
51	NZ School of Acupuncture & TCM		83%
52	Hair to Train		82%
53	Mahurangi Technical Institute		82%
54	Premier Hairdressing Academy		82%
55	Taruna College		81%
56	Pacific Int Hotel Management School Ltd		81%
57	New Zealand Tertiary College Limited		81%
58	Gestalt Institute of NZ		81%
59	Ministry Training College Of Nz		81%
60	EastBay Rural Education Activities Inc.		80%
60	Tipu Ora		80%
60	Vineyard College		80%
63	Wellcare Education Limited		80%

Please note that the associated effects of the earthquakes may have had an impact on 2011 student performance for TEOs with provision in Canterbury. The following organisations have notified the TEC of an impact or have main campuses in Canterbury: Air New Zealand Aviation Institute, Airways Training Centre, Aperfield Montessori Trust, ATC New Zealand, Avonmore Tertiary Institute, Community Colleges New Zealand Ltd, Design and Arts College of NZ Ltd, Ecumenical Board of Theological Studies, Gestalt Institute of NZ, Maata Waka Enterprises, Yoobee (Natcoll Design School), NZ College of Early Childhood Education, NZ Graduate School of Education Limited, NZ School of Food and Wine Ltd, New Zealand College of Chinese Medicine, New Zealand Skydiving School Ltd, Occupational Safety Management (NZ) Ltd, Plant & Food Research, Rangi Ruru Early Childhood College, Royal Business College Limited, The NZ School of Travel & Tourism, The National School of Aesthetics, Travel Careers & Training Limited.



New Zealand College of Chinese Medicine

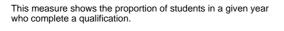
Successful Completion of Courses



Completion of Qualifications

This measure shows the proportion of courses in a given year that are successfully completed.

	Ν	ledian:	86%		
64	Quantum Education Group ES Ltd		89%	64	Mir
65	AIS St Helens		89%	65	Tra
66	Waikato School of Hairdressing Limited		88%	66	Ne
67	Whitireia New Zealand Limited		88%	67	Ne
68	Agriculture New Zealand		88%	68	Ha
69	Servilles Academy Limited		88%	69	Eng
70	MSL Training Ltd		88%	70	Blu
71	Media Design School Limited		88%	71	Qu
72	Toi Whakaari: NZ Drama School		88%	72	Vin
73	Te Tari Puna Ora O Aotearoa/NZ Childcare		88%	73	Те
74	Academy of Diving Trust		88%	74	Exe
75	HLC		88%	75	Та
76	EastBay Rural Education Activities Inc.		88%	76	Pe
77	Ashton Warner Nanny Academy		88%	77	Tra
78	Auckland City Training School		88%	78	Me
79	The Cut Above Academy Limited		87%	79	Ne
80	South Seas Film & Television School Ltd		87%	80	Pat
81	Martin-Hautus		87%	81	Ra
82	Corporate Academy Group		87%	82	Те
83	NZ School of Acupuncture & TCM		87%	83	Eas
84	Mahurangi Technical Institute		87%	84	Bet



		Median:	80%	
64	Ministry Training College Of Nz		88%	
65	Travel Careers & Training Limited		88%	
66	New Zealand Career College Ltd		87%	
67	New Zealand Management Academies		87%	
68	Hair to Train		87%	
69	English Teaching College		87%	
70	Blueprint for Learning		86%	
71	Quantum Education Group QT Limited		86%	
72	Vineyard College		86%	
73	Techtorium NZ Institute of IT Ltd		86%	
74	Excel Ministries - Performing Arts		86%	
75	Taratahi Agricultural Training Centre		85%	
76	People Potential Limited		85%	
77	Training For You Limited		84%	
78	Media Design School Limited		84%	
79	New Zealand School of Education Limited		84%	
80	Patricks School of Hairdressing Limited		84%	
81	Raffles College of Design and Commerce		83%	
82	Te Ata Hou Trust		83%	
83	EastBay Rural Education Activities Inc.		83%	
84	Bethlehem Institute Limited		83%	

Organisation Type: **Private Training Establishment** Year: **2011**

Median: 23%



This measure shows the proportion of students in a given year who progress to study at a higher level after completing a qualification at levels 1 - 4.

		moulan.	2070		
64	New Zealand Institute of Sport		25%	64	Sar
65	Carey Baptist College		25%	65	Exc
66	New Zealand Inst of Fashion Tech Ltd		25%	66	AM
67	Onsite Education		25%	67	The
68	Auckland City Training School		25%	68	Ser
69	The Hairdressing College		23%	69	Elite
70	EastBay Rural Education Activities Inc.		23%	70	Yoc
71	English Teaching College		23%	71	Inte
72	Quantum Education Group QT Limited		23%	72	Ani
73	Te Roopu A Iwi o Te Arawa		22%	73	Mee
74	Solomon Group		20%	74	Nev
75	DAS International Academy		19%	75	Life
76	EDENZ Colleges Ltd		19%	76	Act
76	Mara Marketing Limited		19%	77	Roy
78	Taratahi Agricultural Training Centre		18%	78	Te
79	The Hairdressing Academy & Col of Beauty		18%	79	Wh
80	Crown Institute of Studies		18%	80	BES
81	Waikato School of Hairdressing Limited		18%	81	Alp
82	North Shore International Academy (NSIA)		18%	82	The
83	Agriculture New Zealand		18%	83	Aca
84	Tectra Limited		17%	84	Tec



This measure shows the proportion of students in a given year that complete a qualification or re-enrol at the same tertiary education organisation in the following year.

		Median:	75%
64	Samala Robinson Academy Ltd		80%
65	Excel Ministries - Performing Arts		80%
66	AMES Training and Resource Centre Ltd		80%
67	The Cut Above Academy Limited		79%
68	Servilles Academy Limited		79%
69	Elite Int School Of Beauty Therapy		79%
70	Yoobee School of Design.		79%
71	International Pacific College NZ		79%
72	Animation College New Zealand Limited		79%
73	Media Design School Limited		78%
74	New Zealand Career College Ltd		78%
75	Lifeway College		78%
76	Action Adventure		78%
77	Royal Business College Limited		77%
78	Te Wananga Takiura		77%
79	Whitecliffe College of Arts and Design		77%
80	BEST Pacific Institute of Education Ltd		77%
81	Alphacrucis International College		76%
82	The Sir Edmund Hillary Outdoor Pursuits		76%
83	Academy of Diving Trust		76%
84	Techtorium NZ Institute of IT Ltd		76%

Please note that the associated effects of the earthquakes may have had an impact on 2011 student performance for TEOs with provision in Canterbury. The following organisations have notified the TEC of an impact or have main campuses in Canterbury: Air New Zealand Aviation Institute, Airways Training Centre, Aperfield Montessori Trust, ATC New Zealand, Avonmore Tertiary Institute, Community Colleges New Zealand Ltd, Design and Arts College of NZ Ltd, Ecumenical Board of Theological Studies, Gestalt Institute of NZ, Maata Waka Enterprises, Yoobee (Natcoll Design School), NZ College of Early Childhood Education, NZ Graduate School of Education Limited, NZ School of Food and Wine Ltd, New Zealand College of Chinese Medicine, New Zealand Skydiving School Ltd, Occupational Safety Management (NZ) Ltd, Plant & Food Research, Rangi Ruru Early Childhood College, Royal Business College Limited, The NZ School of Travel & Tourism, The National School of Aesthetics, Travel Careers & Training Limited.



New Zealand College of Chinese Medicine

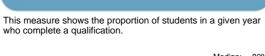
Successful Completion of Courses



Completion of Qualifications

This measure shows the proportion of courses in a given year that are successfully completed.

	Media	n: 86%		
85	International College of Camille	87%	85	Acaden
86	Land Based Training Limited	86%	86	Premie
87	Blueprint for Learning	86%	87	DAS In
88	Ministry Training College Of Nz	86%	88	Quantu
89	Pacific Training Institute (PTI)	86%	89	Wellcar
90	AMS Group Training	86%	90	Corpora
91	Anamata PTE - Whakatane	86%	91	Welling
92	Airways Training Centre	86%	92	Palmer
93	Waikato Institute of Education	86%	93	The Na
94	Laidlaw College Incorporated	86%	94	Yoobee
95	Advance Training Centres	85%	95	Serville
96	International Travel College of NZ	85%	96	South S
97	Excel Ministries - Performing Arts	85%	97	NZ Coll
98	Wellington Nannies College Limited	85%	98	Commu
99	Action Adventure	85%	99	Samala
100	New Zealand Institute of Sport	84%	100	Waikate
101	Information Technology Training Inst.	84%	101	Land B
102	New Zealand Career College Ltd	84%	102	Aucklar
103	Premier Hairdressing Academy	83%	103	Nationa
104	Wellpark College	82%	104	Waikate
105	CPS Training	82%	105	NZ Inst



		Median:	80%	
85	Academy Group (NZ) Limited		83%	
86	Premier Hairdressing Academy		83%	
87	DAS International Academy		83%	
88	Quantum Education Group Limited		82%	
89	Wellcare Education Limited		82%	
90	Corporate Academy Group		81%	
91	Wellington Nannies College Limited		81%	
92	Palmerston North School of Design Ltd		81%	
93	The National School of Aesthetics		81%	
94	Yoobee School of Design.		80%	
95	Servilles Academy Limited		80%	
96	South Seas Film & Television School Ltd		80%	
97	NZ College of Early Childhood Education		80%	
98	Community Colleges New Zealand Ltd		79%	
99	Samala Robinson Academy Ltd		79%	
100	Waikato Institute of Education		79%	1
101	Land Based Training Limited		79%	1
102	Auckland City Training School		79%	1
103	National College of Security Personnel		79%	1
104	Waikato Institute for Leisure and Sport		79%	1
105	NZ Institute of Education 2007 Limited		79%	1

Organisation Type: **Private Training Establishment** Year: **2011**

Median: 23%



This measure shows the proportion of students in a given year who progress to study at a higher level after completing a qualification at levels 1 - 4.

		weatan.	2070	
85	Avonmore Tertiary Institute		17%	85
86	Electec National College of Tech Ltd		17%	85
87	Whitireia New Zealand Limited		16%	87
88	The Professional Bar & Restaurant School		15%	88
89	Land Based Training Limited		14%	89
90	School of Business Ltd		14%	90
91	Ashton Warner Nanny Academy		13%	91
92	Aronui Technical Training Centre		12%	92
93	Travel Careers & Training Limited		12%	93
94	Polyethnic Institute of Studies		12%	93
95	Porse ECE Training (NZ) Limited		12%	95
96	Aromaflex Academy		11%	96
97	Agribusiness Training Limited		11%	97
98	Blueprint for Learning		10%	98
99	Samala Robinson Academy Ltd		10%	99
100	Vineyard College		10%	100
101	AIS St Helens		10%	101
101	HLC		10%	102
101	Lotus Holistic Centre		10%	103
101	Taruna College		10%	104
101	Training For You Limited		10%	105



This measure shows the proportion of students in a given year that complete a qualification or re-enrol at the same tertiary education organisation in the following year.

		Median:	75%
85	Advanced Training Academy Limited		76%
85	The College of Future Learning NZ Ltd		76%
87	International College of Camille		76%
88	Agriculture New Zealand		75%
89	Carey Baptist College		75%
90	New Zealand Inst of Fashion Tech Ltd		75%
91	Auckland Hotel & Chefs Training School		75%
92	MSL Training Ltd		75%
93	Pacific Training Institute (PTI)		75%
93	Turanga Ararau		75%
95	Aronui Technical Training Centre		75%
96	Te Ata Hou Trust		74%
97	HLC		74%
98	NZ Graduate School of Education Limited		74%
99	Training For You Limited		74%
100	DAS International Academy		74%
101	Waikato School of Hairdressing Limited		73%
102	New Zealand Management Academies		73%
103	Academy Group (NZ) Limited		73%
104	Ellipse Institute		73%
105	Praxis		72%

Please note that the associated effects of the earthquakes may have had an impact on 2011 student performance for TEOs with provision in Canterbury. The following organisations have notified the TEC of an impact or have main campuses in Canterbury: Air New Zealand Aviation Institute, Airways Training Centre, Aperfield Montessori Trust, ATC New Zealand, Avonmore Tertiary Institute, Community Colleges New Zealand Ltd, Design and Arts College of NZ Ltd, Ecumenical Board of Theological Studies, Gestalt Institute of NZ, Maata Waka Enterprises, Yoobee (Natcoll Design School), NZ College of Early Childhood Education, NZ Graduate School of Education Limited, NZ School of Food and Wine Ltd, New Zealand College of Chinese Medicine, New Zealand Skydiving School Ltd, Occupational Safety Management (NZ) Ltd, Plant & Food Research, Rangi Ruru Early Childhood College, Royal Business College Limited, The NZ School of Travel & Tourism, The National School of Aesthetics, Travel Careers & Training Limited.



New Zealand College of Chinese Medicine

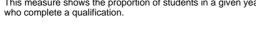
Successful Completion of Courses



Completion of Qualifications

This measure shows the proportion of courses in a given year that are successfully completed.

		Median:	86%		
106	NZ College of Early Childhood Education		82%	106	Toi Whakaari: NZ Drama School
107	Aperfield Montessori Trust		82%	107	Tipu Ora
108	Quantum Education Group Limited		82%	108	Waikato School of Hairdressing Lim
109	International Pacific College NZ		82%	109	HLC
110	The Learning Connexion Limited		81%	110	SAE Institute
111	Yoobee School of Design.		81%	111	Headquarters Hairdressing Academ
112	New Zealand Skydiving School Ltd		81%	112	New Zealand Institute of Sport
113	New Zealand Management Academies		81%	113	CPS Training
114	Metro Training Services (MTS)		81%	114	The Professional Bar & Restaurant
115	BEST Pacific Institute of Education Ltd		80%	115	Gestalt Institute of NZ
116	Samala Robinson Academy Ltd		80%	116	Auckland Hotel & Chefs Training Sc
117	Catholic Institute of Aotearoa NZ		80%	117	NZ Graduate School of Education L
118	AMES Training and Resource Centre Ltd		80%	118	Laidlaw College Incorporated
119	Elite Int School Of Beauty Therapy		80%	119	Taruna College
120	NZ Graduate School of Education Limited		80%	120	New Zealand Inst of Fashion Tech L
121	Palmerston North School of Design Ltd		80%	121	Rangi Ruru Early Childhood College
122	Gestalt Institute of NZ		79%	122	Queenstown Resort College
123	The National School of Aesthetics		79%	123	Adventure Education
124	Academy Group (NZ) Limited		79%	124	Rapu Ki Rua Institute
125	South Pacific College of Natural Medicin		79%	125	International Travel College of NZ
126	Auckland Hotel & Chefs Training School		79%	126	Elite Int School Of Beauty Therapy



This measure shows the proportion of students in a given year

		Median:	80%	
106	Toi Whakaari: NZ Drama School		79%	106
107	Tipu Ora		78%	107
108	Waikato School of Hairdressing Limited		78%	108
109	HLC		78%	109
110	SAE Institute		78%	110
111	Headquarters Hairdressing Academy Ltd		77%	110
112	New Zealand Institute of Sport		77%	112
113	CPS Training		77%	112
114	The Professional Bar & Restaurant School		77%	114
115	Gestalt Institute of NZ		77%	115
116	Auckland Hotel & Chefs Training School		77%	115
117	NZ Graduate School of Education Limited		77%	117
118	Laidlaw College Incorporated		76%	118
119	Taruna College		76%	118
120	New Zealand Inst of Fashion Tech Ltd		76%	120
121	Rangi Ruru Early Childhood College		76%	121
122	Queenstown Resort College		75%	122
123	Adventure Education		75%	123
124	Rapu Ki Rua Institute		74%	124
125	International Travel College of NZ		74%	125

Organisation Type: Private Training Establishment Year: 2011

Median: 23%



This measure shows the proportion of students in a given year who progress to study at a higher level after completing a qualification at levels 1 - 4.

		wedian:	23%		
106	Auckland Hotel & Chefs Training School		10%	106	I
107	Stotts Correspondence Education Ltd		10%	107	۱
108	Nelson Technical Institute Ltd		9%	108	I
109	Wellington Nannies College Limited		9%	109	,
110	National College of Security Personnel		8%	110	,
110	Target Education		8%	111	(
112	Elite Int School Of Beauty Therapy		8%	112	,
112	Elliott Hairdressing Training Centre Ltd		8%	113	I
114	Air New Zealand Aviation Institute		8%	114	ł
115	AMS Group Training		8%	115	-
115	Community Colleges New Zealand Ltd		8%	116	I
117	Waikato Institute for Leisure and Sport		7%	117	l
118	Ag Challenge Limited		7%	118	(
118	NZ School of Food and Wine Ltd		7%	119	I
120	Praxis		6%	120	I
121	International College of Camille		6%	121	I
122	Premier Hairdressing Academy		6%	122	1
123	Trade Education Limited		6%	123	/
124	People Potential Limited		5%	123	ł
125	New Zealand School of Radio Limited		4%	125	ł
126	Netcor Campus (NZ Education & Tourism)		3%	126	I



This measure shows the proportion of students in a given year that complete a qualification or re-enrol at the same tertiary education organisation in the following year.

6			Median:	75%
ó	106	Eastwest Coll of Intercultural Studies		72%
ó	107	Wellpark College		72%
ó	108	New Zealand Institute of Sport		72%
ó	109	Avonmore Tertiary Institute		72%
ó	110	Auckland City Training School		70%
ó	111	Quantum Education Group QT Limited		70%
ó	112	Airways Training Centre		70%
ó	113	Martin-Hautus		70%
ó	114	Palmerston North School of Design Ltd		70%
ó	115	Trade Education Limited		69%
ó	116	Netcor Campus (NZ Education & Tourism)		69%
ó	117	Design and Arts College of NZ Ltd		68%
ó	118	G & H Training		68%
ó	119	Laidlaw College Incorporated		68%
ó	120	New Zealand Welding School		67%
ó	121	International Travel College of NZ		67%
ó	122	Waikato Institute of Education		67%
ó	123	Advance Training Centres		67%
ó	123	East Auckland Performing Arts Limited		67%
ó	125	Raffles College of Design and Commerce		66%
ó	126	NZ College of Early Childhood Education		66%

Please note that the associated effects of the earthquakes may have had an impact on 2011 student performance for TEOs with provision in Canterbury. The following organisations have notified the TEC of an impact or have main campuses in Canterbury: Air New Zealand Aviation Institute, Airways Training Centre, Aperfield Montessori Trust, ATC New Zealand, Avonmore Tertiary Institute, Community Colleges New Zealand Ltd, Design and Arts College of NZ Ltd, Ecumenical Board of Theological Studies, Gestalt Institute of NZ, Maata Waka Enterprises, Yoobee (Natcoll Design School), NZ College of Early Childhood Education, NZ Graduate School of Education Limited, NZ School of Food and Wine Ltd, New Zealand College of Chinese Medicine, New Zealand Skydiving School Ltd, Occupational Safety Management (NZ) Ltd, Plant & Food Research, Rangi Ruru Early Childhood College, Royal Business College Limited, Tectra Limited, The NZ School of Travel & Tourism, The National School of Aesthetics, Travel Careers & Training Limited.

74%



New Zealand College of Chinese Medicine

Successful Completion of Courses



Completion of Qualifications

This measure shows the proportion of courses in a given year that are successfully completed.

		Median:	86%			Median:
127	Lotus Holistic Centre		78%	127	Nelson Technical Institute Ltd	
128	Rapu Ki Rua Institute		78%	128	Anamata PTE - Whakatane	
129	Construction Trade Training Unit		78%	129	Onsite Education	
130	Agribusiness Training Limited		78%	130	Whitireia Performing Arts Company Ltd	
131	SAE Institute		78%	131	Quantum Education Group ES Ltd	
132	Maata Waka Enterprises		78%	132	Te Wananga Takiura	
133	Bay of Plenty College of Homeopathy Ltd		78%	133	Avonmore Tertiary Institute	
134	Trade Education Limited		77%	134	The Hairdressing Academy & Col of Beauty	
135	Success Maker Education Centre		77%	135	Trade Education Limited	
136	New Zealand Playcentre Federation Inc		77%	136	G & H Training	
137	Raffles College of Design and Commerce		77%	137	BEST Pacific Institute of Education Ltd	
138	New Zealand Welding School		77%	138	Electec National College of Tech Ltd	
139	The Professional Bar & Restaurant School		76%	139	ATC New Zealand	
140	NZ College of Massage		76%	140	New Zealand Welding School	
141	Community Colleges New Zealand Ltd		76%	141	Turanga Ararau	
142	Hair to Train		75%	142	Tectra Limited	
143	DAS International Academy		75%	143	Metro Training Services (MTS)	
144	New Zealand School of Education Limited		75%	144	Ellipse Institute	
145	Patricks School of Hairdressing Limited		75%	145	School of Business Ltd	
146	Crown Institute of Studies		74%	146	Advanced Training Academy Limited	
147	Design and Arts College of NZ Ltd		74%	147	Martin-Hautus	



This measure shows the proportion of students in a given year who complete a qualification.

		Median:	80%	
127	Nelson Technical Institute Ltd		73%	12
128	Anamata PTE - Whakatane		72%	128
129	Onsite Education		72%	129
130	Whitireia Performing Arts Company Ltd		71%	130
131	Quantum Education Group ES Ltd		71%	130
132	Te Wananga Takiura		71%	130
133	Avonmore Tertiary Institute		70%	130
134	The Hairdressing Academy & Col of Beauty		70%	130
135	Trade Education Limited		70%	130
136	G & H Training		69%	130
137	BEST Pacific Institute of Education Ltd		69%	130
138	Electec National College of Tech Ltd		69%	13
139	ATC New Zealand		68%	13
140	New Zealand Welding School		68%	130
141	Turanga Ararau		68%	13
142	Tectra Limited		68%	
143	Metro Training Services (MTS)		67%	
144	Ellipse Institute		66%	
145	School of Business Ltd		66%	
146	Advanced Training Academy Limited		66%	
147	Martin-Hautus		65%	

Organisation Type: Private Training Establishment Year: 2011



This measure shows the proportion of students in a given year who progress to study at a higher level after completing a qualification at levels 1 - 4.

		Median:	23%
127	G & H Training		3%
128	Wellcare Education Limited		2%
129	Mahurangi Technical Institute		2%
130	Alpha Training Centre		0%
130	Anamata PTE - Whakatane		0%
130	Construction Trade Training Unit		0%
130	Laidlaw College Incorporated		0%
130	Lifeway College		0%
130	Mr Barber Training Centre		0%
130	NZ Inst of Electrolysis & Beauty Therapy		0%
130	Occupational Safety Management (NZ) Ltd		0%
130	Success Maker Education Centre		0%
130	TAFE		0%
130	Te Ata Hou Trust		0%
130	The College of Future Learning NZ Ltd		0%



This measure shows the proportion of students in a given year that complete a qualification or re-enrol at the same tertiary education organisation in the following year.

%		l	Median:	75%
%	127	ATC New Zealand		66%
%	128	Rapu Ki Rua Institute		65%
%	129	Community Colleges New Zealand Ltd		65%
%	130	Quantum Education Group Limited		65%
%	131	The Learning Connexion Limited		65%
%	132	SAE Institute		65%
%	133	CPS Training		64%
%	134	Ag Challenge Limited		64%
%	135	Lotus Holistic Centre		64%
%	136	Maata Waka Enterprises		64%
%	136	Patricks School of Hairdressing Limited		64%
%	138	NZ College of Massage		63%
%	139	New Zealand School of Education Limited		63%
%	140	Quantum Education Group ES Ltd		63%
%	141	Workforce Development Limited		62%
	142	Te Kohanga Reo National Trust Board		62%
	143	North Shore International Academy (NSIA)		61%
	144	Whitireia Performing Arts Company Ltd		61%
	145	The Hairdressing Academy & Col of Beauty		60%
	146	Fairview Educational Services Limited		60%
	146	School of Business Ltd		60%

Please note that the associated effects of the earthquakes may have had an impact on 2011 student performance for TEOs with provision in Canterbury. The following organisations have notified the TEC of an impact or have main campuses in Canterbury: Air New Zealand Aviation Institute, Airways Training Centre, Aperfield Montessori Trust, ATC New Zealand, Avonmore Tertiary Institute, Community Colleges New Zealand Ltd, Design and Arts College of NZ Ltd, Ecumenical Board of Theological Studies, Gestalt Institute of NZ, Maata Waka Enterprises, Yoobee (Natcoll Design School), NZ College of Early Childhood Education, NZ Graduate School of Education Limited, NZ School of Food and Wine Ltd, New Zealand College of Chinese Medicine, New Zealand Skydiving School Ltd, Occupational Safety Management (NZ) Ltd, Plant & Food Research, Rangi Ruru Early Childhood College, Royal Business College Limited, Tectra Limited, The NZ School of Travel & Tourism, The National School of Aesthetics, Travel Careers & Training Limited.



New Zealand College of Chinese Medicine

Successful Completion of Courses



Completion of Qualifications

This measure shows the proportion of courses in a given year that are successfully completed.

		Median:	86%		
148	Aromaflex Academy		74%	148	Occupational Safety Management
149	ATC New Zealand		74%	149	Fairview Educational Services Lin
150	NZ Institute of Education 2007 Limited		74%	150	Sue's Computer Training Compar
151	Turanga Ararau		74%	151	Stotts Correspondence Education
152	G & H Training		73%	152	North Shore International Academ
153	Taruna College		73%	153	Crown Institute of Studies
154	Target Education		73%	154	Alphacrucis International College
155	Workforce Development Limited		73%	155	Netcor Campus (NZ Education &
156	Fairview Educational Services Limited		73%	156	Air New Zealand Aviation Institute
157	Stotts Correspondence Education Ltd		73%	157	Te Kura Motuhake o Te Ataarang
158	Alphacrucis International College		73%	158	Bay of Plenty College of Homeopa
159	Te Roopu A Iwi o Te Arawa		72%	159	Te Roopu A Iwi o Te Arawa
160	Ecumenical Board of Theological Studies		72%	160	Airways Training Centre
161	East Auckland Performing Arts Limited		72%	161	International Pacific College NZ
162	Wellcare Education Limited		72%	162	Workforce Development Limited
163	Tectra Limited		71%	163	Lotus Holistic Centre
164	Advanced Training Academy Limited		71%	164	Computer Power (NZ) Ltd (Spheri
165	School of Business Ltd		71%	165	Naturopathic College of New Zeal
166	Ellipse Institute		71%	166	Catholic Institute of Aotearoa NZ
167	Netcor Campus (NZ Education & Tourism)		70%	167	Te Kohanga Reo National Trust B
168	Elliott Hairdressing Training Centre Ltd		70%	168	Construction Trade Training Unit

This measure shows the proportion of students in a given year who complete a qualification.

6		1	Median:	80%
6	148	Occupational Safety Management (NZ) Ltd		65%
6	149	Fairview Educational Services Limited		64%
6	150	Sue's Computer Training Company		64%
6	151	Stotts Correspondence Education Ltd		63%
6	152	North Shore International Academy (NSIA)		63%
6	153	Crown Institute of Studies		62%
6	154	Alphacrucis International College		60%
6	155	Netcor Campus (NZ Education & Tourism)		60%
6	156	Air New Zealand Aviation Institute		59%
6	157	Te Kura Motuhake o Te Ataarangi Inc		59%
6	158	Bay of Plenty College of Homeopathy Ltd		59%
6	159	Te Roopu A Iwi o Te Arawa		58%
6	160	Airways Training Centre		57%
6	161	International Pacific College NZ		57%
6	162	Workforce Development Limited		56%
6	163	Lotus Holistic Centre		53%
6	164	Computer Power (NZ) Ltd (Spherion)		53%
6	165	Naturopathic College of New Zealand		52%
6	166	Catholic Institute of Aotearoa NZ		51%
6	167	Te Kohanga Reo National Trust Board		50%
6	168	Construction Trade Training Unit		50%

Organisation Type: Private Training Establishment Year: 2011



This measure shows the proportion of students in a given year who progress to study at a higher level after completing a qualification at levels 1 - 4.

Median: 23%



This measure shows the proportion of students in a given year that complete a qualification or re-enrol at the same tertiary education organisation in the following year.

Modian: 75%

		Median:	75%
148	Stotts Correspondence Education Ltd		59%
149	NZ School of Food and Wine Ltd		59%
150	Polyethnic Institute of Studies		59%
151	Bay of Plenty College of Homeopathy Ltd		58%
152	Success Maker Education Centre		57%
152	Trinity Methodist Theological College		57%
154	Adventure Education		57%
155	English Teaching College		57%
156	Sue's Computer Training Company		56%
157	Te Roopu A Iwi o Te Arawa		56%
158	Taratahi Agricultural Training Centre		56%
159	Te Kura Motuhake o Te Ataarangi Inc		56%
160	New Zealand Skydiving School Ltd		55%
161	Mara Marketing Limited		55%
162	The Professional Bar & Restaurant School		55%
163	Metro Training Services (MTS)		54%
164	Ecumenical Board of Theological Studies		52%
165	Computer Power (NZ) Ltd (Spherion)		52%
166	Crown Institute of Studies		51%
167	Te Whare Wananga O Te Pihopatanga		51%
168	Agribusiness Training Limited		50%

Please note that the associated effects of the earthquakes may have had an impact on 2011 student performance for TEOs with provision in Canterbury. The following organisations have notified the TEC of an impact or have main campuses in Canterbury: Air New Zealand Aviation Institute, Airways Training Centre, Aperfield Montessori Trust, ATC New Zealand, Avonmore Tertiary Institute, Community Colleges New Zealand Ltd, Design and Arts College of NZ Ltd, Ecumenical Board of Theological Studies, Gestalt Institute of NZ, Maata Waka Enterprises, Yoobee (Natcoll Design School), NZ College of Early Childhood Education, NZ Graduate School of Education Limited, NZ School of Food and Wine Ltd, New Zealand College of Chinese Medicine, New Zealand Skydiving School Ltd, Occupational Safety Management (NZ) Ltd, Plant & Food Research, Rangi Ruru Early Childhood College, Royal Business College Limited, Tectra Limited, The NZ School of Travel & Tourism, The National School of Aesthetics, Travel Careers & Training Limited.



New Zealand College of Chinese Medicine

Successful Completion of Courses



Completion of Qualifications

This measure shows the proportion of courses in a given year that are successfully completed.

		Median:	86%		
169	Onsite Education		70%	169	Aperfield Montessori
170	Avonmore Tertiary Institute		69%	170	Polyethnic Institute of
171	Naturopathic College of New Zealand		69%	171	Success Maker Educa
172	The Hairdressing Academy & Col of Beauty		69%	172	The NZ School of Tra
173	Te Kohanga Reo National Trust Board		69%	173	Aronui Technical Trai
174	Adventure Education		68%	174	Mara Marketing Limite
175	Headquarters Hairdressing Academy Ltd		68%	175	NZ School of Food an
176	Te Kura Motuhake o Te Ataarangi Inc		68%	176	Maata Waka Enterpris
177	Mara Marketing Limited		67%	177	PEI
178	Computer Power (NZ) Ltd (Spherion)		66%	178	New Zealand College
179	Sue's Computer Training Company		66%	179	Alphacrucis Limited
180	Training For You Limited		66%	180	Target Education
181	PEI		60%	181	Literacy Aotearoa
182	Te Whare Wananga O Te Pihopatanga		60%	182	Ecumenical Board of
183	Alphacrucis Limited		59%	183	Animation College Ne
184	The NZ School of Travel & Tourism		58%	184	East Auckland Perform
185	Aronui Technical Training Centre		53%	185	Te Whare Wananga
186	NZ School of Food and Wine Ltd		48%	186	New Zealand Playcer
187	Electec National College of Tech Ltd		15%		

This measure shows the proportion of students in a given year who complete a qualification.

Modian: 80%

86%			Median:	80%	
70%	169	Aperfield Montessori Trust		49%	
69%	170	Polyethnic Institute of Studies		49%	
69%	171	Success Maker Education Centre		47%	
69%	172	The NZ School of Travel & Tourism		47%	
69%	173	Aronui Technical Training Centre		46%	
68%	174	Mara Marketing Limited		44%	
68%	175	NZ School of Food and Wine Ltd		42%	
68%	176	Maata Waka Enterprises		40%	
67%	177	PEI		37%	
66%	178	New Zealand College of Chiropractic		36%	
66%	179	Alphacrucis Limited		34%	
66%	180	Target Education		32%	
60%	181	Literacy Aotearoa		32%	
60%	182	Ecumenical Board of Theological Studies		29%	
59%	183	Animation College New Zealand Limited		21%	
58%	184	East Auckland Performing Arts Limited		17%	
53%	185	Te Whare Wananga O Te Pihopatanga		12%	
48%	186	New Zealand Playcentre Federation Inc		1%	
15%					

Organisation Type: **Private Training Establishment** Year: **2011**



This measure shows the proportion of students in a given year who progress to study at a higher level after completing a qualification at levels 1 - 4.

Median: 23%



This measure shows the proportion of students in a given year that complete a qualification or re-enrol at the same tertiary education organisation in the following year.

Modian: 75%

		wedian:	75%
169	Aromaflex Academy		49%
170	Target Education		49%
171	Tectra Limited		48%
172	Onsite Education		48%
173	South Pacific College of Natural Medicin		46%
174	Catholic Institute of Aotearoa NZ		46%
175	Alphacrucis Limited		45%
176	Aperfield Montessori Trust		44%
177	Taranaki Educare		42%
178	Nelson Technical Institute Ltd		39%
179	Naturopathic College of New Zealand		39%
180	AMS Group Training		38%
181	The NZ School of Travel & Tourism		32%
182	PEI		31%
183	Occupational Safety Management (NZ) Ltd		24%
184	Literacy Aotearoa		22%
185	New Zealand Playcentre Federation Inc		21%

Please note that the associated effects of the earthquakes may have had an impact on 2011 student performance for TEOs with provision in Canterbury. The following organisations have notified the TEC of an impact or have main campuses in Canterbury: Air New Zealand Aviation Institute, Airways Training Centre, Aperfield Montessori Trust, ATC New Zealand, Avonmore Tertiary Institute, Community Colleges New Zealand Ltd, Design and Arts College of NZ Ltd, Ecumenical Board of Theological Studies, Gestalt Institute of NZ, Maata Waka Enterprises, Yoobee (Natcoll Design School), NZ College of Early Childhood Education, NZ Graduate School of Education Limited, NZ School of Food and Wine Ltd, New Zealand College of Chinese Medicine, New Zealand Skydiving School Ltd, Occupational Safety Management (NZ) Ltd, Plant & Food Research, Rangi Ruru Early Childhood College, Royal Business College Limited, The NZ School of Travel & Tourism, The National School of Aesthetics, Travel Careers & Training Limited.