

Tertiary Education Commission Te Amorangi Mātauranga Matua

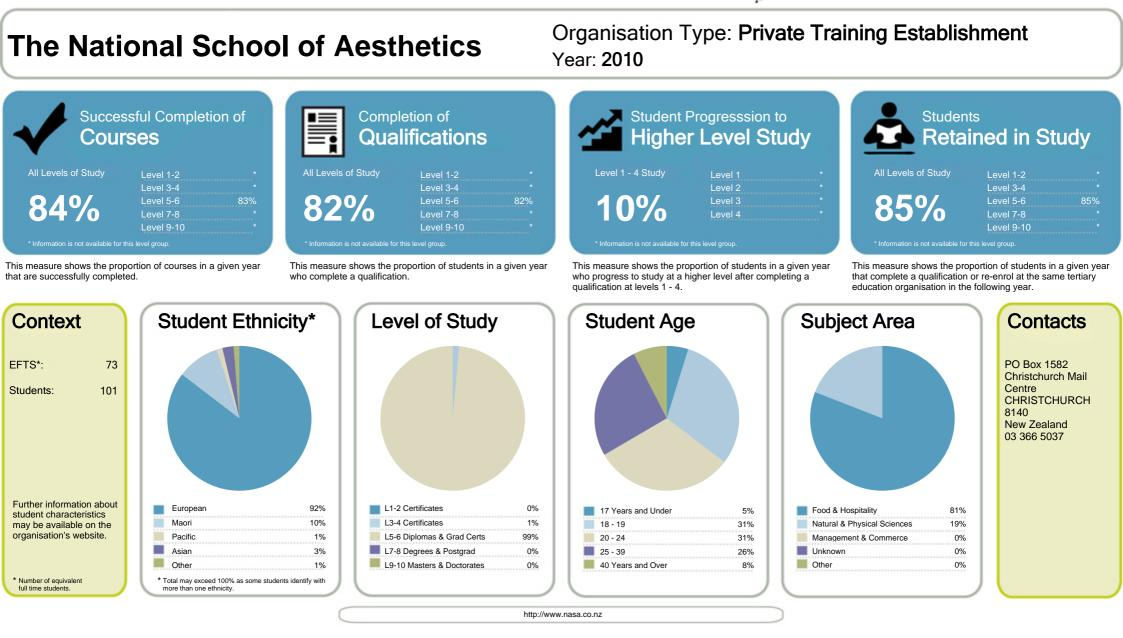
### The Private Training Establishment sector

### Year: 2010

	Successful Co Courses	mpletion of		Completion Qualifica		Student P Higher				tudents Retained	d in Stud
	Level 1-2 Level 3-4	81% 76%		Level 1-2 Level 3-4	88% 71%	Level 1 Level 2	* % 13%		L	evel 1-2 evel 3-4	92% 58%
	Level 5-6 Level 7-8	77% 84%		Level 5-6 Level 7-8 Level 9-10	77% 84% 88%	Level 3 Level 4	34% 20%		L.	evel 5-6 evel 7-8 evel 9-10	68% 74% 75%
	shows the proportion of successfully completed.	courses in a given			n of students in a given	This measure shows the prop	ortion of stude		This measure show		of students in a giv re-enrol at the sar
	accessially completed.		year who cor	mplete a qualification.		year who progress to study at a qualification at levels 1 - 4.	t a higher level	after completing	tertiary education		
About t In 2010, th Establishm	the Private Trai	ndividual Private Tr h its Student Achiev	ment sector	r Government Training Esta	expectations of t ablishment sector nt expects PTEs to:	a qualification at levels 1 - 4.	t a higher level	Context Number of stu	tertiary education of	organisation in th	
About t In 2010, th Establishm Componer	the Private Trai	ndividual Private Tr h its Student Achiev	ment sector	r Government Training Esta The governmer • Enable employ	expectations of t ablishment sector ablishment sector at expects PTEs to: e students to complete h yment or higher-level eco	a qualification at levels 1 - 4. <b>the Private</b> r high-quality qualifications that I ducation	ead to	Context Number of stu	tertiary education of idents in total: uivalent full- time s	organisation in th	e following year. 46,984 26,677
About t In 2010, th Establishm Componer full-time st Comparing	the Private Trai	ndividual Private Tr h its Student Achiev an 20 to over 1,500 cult due to additiona	ment sector aining /ement equivalent	r Government Training Esta The governmer • Enable employ • Deliver provisio	expectations of t ablishment sector ablishment sector at expects PTEs to: e students to complete h yment or higher-level econ tailored learning opport on and Pasifika learning	a qualification at levels 1 - 4. the Private r high-quality qualifications that I ducation rtunities, such as marae and iw g enviornments and training	ead to	Context Number of stu Number of eq	tertiary education of idents in total: uivalent full- time s	organisation in the	e following year. 46,984 26,677
About t In 2010, th Establishm Componer full-time st Comparing some PTE	the Private Trai he TEC funded 196 ments (PTEs) throug int fund, for fewer that tudent places. Ing PTEs may be diffic	ndividual Private Tr h its Student Achiev an 20 to over 1,500 cult due to additiona rent sizes of PTEs.	ment sector aining /ement equivalent I funding for	r Government Training Esta The governmer • Enable employ • Deliver provisio	expectations of t ablishment sector ablishment sector at expects PTEs to: e students to complete h yment or higher-level econ tailored learning opport	a qualification at levels 1 - 4. the Private r high-quality qualifications that I ducation rtunities, such as marae and iw g enviornments and training	ead to	Context Number of stu Number of eq Student ethn	tertiary education of idents in total: uivalent full- time s icity*	student places:	e following year. 46,98 26,67 <b>Idy</b> 09
About t In 2010, th Establishm Componer full-time st Comparing some PTE The nature performan	the Private Trai he TEC funded 196 ments (PTEs) throug int fund, for fewer tha tudent places. Ig PTEs may be diffic Es, and also the diffe e of enrolments at a nce as well as the qu	ndividual Private Tr h its Student Achiev an 20 to over 1,500 cult due to additiona rent sizes of PTEs. specific PTE will inf ality of the provisior	ment sector aining vement equivalent I funding for luence its n. For	r Government Training Esta The governmer • Enable employ • Deliver provisio • Provide	expectations of t ablishment sector ablishment sector at expects PTEs to: e students to complete h yment or higher-level econ tailored learning opport on and Pasifika learning	a qualification at levels 1 - 4. the Private r high-quality qualifications that I ducation rtunities, such as marae and iw g enviornments and training	ead to	Context Number of stu Number of eq Student ethn European	idents in total: uivalent full- time s icity*	student places: Level of stu Level 1-2	e following year. 46,984 26,677
About t In 2010, th Establishm Componer full-time st Comparing some PTE The nature performan example, p or family c	the Private Trai he TEC funded 196 ments (PTEs) throug int fund, for fewer that tudent places. Ing PTEs may be diffic Es, and also the diffe re of enrolments at a	ndividual Private Tr h its Student Achiev an 20 to over 1,500 cult due to additiona rent sizes of PTEs. specific PTE will inf ality of the provisior nural students ofter nnot devote as muc	ment sector aining vement equivalent I funding for luence its h. For have work th time and	The government Training Esta The governmer Enable employ Deliver provise Provide Tertiary Edu The Tertiary Edu	expectations of t ablishment sector ablishment sector at expects PTEs to: e students to complete h yment or higher-level ec trailored learning oppor on and Pasifika learning e speicalised qualification ucation Strategy ducation Strategy calls f	a qualification at levels 1 - 4. the Private r high-quality qualifications that I ducation rtunities, such as marae and iw g enviornments and training	ead to vi-based	Context Number of stu Number of eq Student ethn European Maori	idents in total: uivalent full- time s icity* 52% 25%	student places: Level of stu Level 1-2 Level 3-4	e following year. 46,984 26,671 Idy 0% 55%



Tertiary Education Commission Te Amorangi Mātauranga Matua



www.tec.govt.nz



# The National School of Aesthetics

Median: 81%

Successful Completion of Courses

This measure shows the proportion of courses in a given year that are successfully completed.

1	EDENZ Colleges Ltd	100%	1	Ac
1	Manaakitanga Aotearoa Charitable Trust	100%	1	Al
1	New Zealand School of Radio Limited	100%	1	٨N
1	Occupational Safety Management (NZ) Ltd	100%	1	Ar
1	Peter Minturn (NZ) Goldsmith School	100%	1	Ar
1	The Film School	100%	1	Ar
1	Tipu Ora	100%	1	Ba
8	Corporate Academy Group	99%	1	Ca
9	NZ Inst of Electrolysis & Beauty Therapy	99%	1	Ca
10	College of Law NZ	99%	1	Сс
11	NZ School of Outdoor Studies Limited	98%	1	Сс
12	New Zealand College of Chiropractic	97%	1	Ea
13	Success Maker Education Centre	97%	1	EC
14	Eastwest Coll of Intercultural Studies	96%	1	Er
15	New Zealand Training Centre	95%	1	Fa
16	Mr Barber Training Centre	95%	1	Ma
17	Queenstown Resort College	95%	1	Ne
18	Pathways Bible and Mission College	95%	1	Ne
19	Good Shepherd College - Te Hepara Pai	95%	1	NZ
20	ACE Development	94%	1	Pa
21	Travel Careers & Training Limited	93%	1	Pa



This measure shows the proportion of students in a given year who complete a qualification.

Qualifications

Completion of

1	Action Adventure	100%	
1	AIS St Helens	100%	
1	AMES Training and Resource Centre Ltd	100%	
1	Anamata PTE - Whakatane	100%	
1	Ardmore Flying School	100%	
1	Aromaflex Academy	100%	
1	Bay of Plenty College of Homeopathy Ltd	100%	
1	Canterbury College of Natural Medicine	100%	
1	Carey Baptist College	100%	
1	College of Law NZ	100%	
1	Corporate Academy Group	100%	
1	Eastwest Coll of Intercultural Studies	100%	
1	EDENZ Colleges Ltd	100%	
1	English Teaching College	100%	
1	Faith Bible College	100%	
1	Manaakitanga Aotearoa Charitable Trust	100%	
1	New Zealand College of Chinese Medicine	100%	
1	New Zealand School of Radio Limited	100%	
1	NZ School of Acupuncture & TCM	100%	
1	Pacific Int Hotel Management School Ltd	100%	
1	Pathways Bible and Mission College	100%	

#### Organisation Type: Private Training Establishment Year: 2010

Median: 22%



www.tec.govt.nz

This measure shows the proportion of students in a given year who progress to study at a higher level after completing a qualification at levels 1 - 4.

1	Eastwest Coll of Intercultural Studies	100%	
1	ICA	100%	
3	Natcoll Design Technology	83%	
4	Hungry Creek Art and Crafts School	74%	
5	AMES Training and Resource Centre Ltd	74%	
6	Whitecliffe College of Arts and Design	69%	
7	English Teaching College	67%	
7	New Zealand Tertiary College Limited	67%	
9	Advance Training Centres	65%	
10	Raffles College of Design and Commerce	64%	
11	Te Kura Motuhake o Te Ataarangi Inc	60%	
12	Learning Post Ltd	60%	
13	Ministry Training College Of Nz	60%	
14	Action Adventure	58%	
15	International Travel College of NZ	58%	
16	Te Wananga Takiura	58%	
17	Alphacrucis Limited	55%	
18	Faith Bible College	55%	
19	Manaakitanga Aotearoa Charitable Trust	52%	
20	Martin-Hautus	51%	
21	Design and Arts College of NZ Ltd	51%	



This measure shows the proportion of students in a given year that complete a qualification or re-enrol at the same tertiary education organisation in the following year.

Median: 69%

	1	Air New Zealand Aviation Institute	100%
	1	Horowhenua Learning Centre	100%
	1	KAAT Trust	100%
•	1	Land Based Training Limited	100%
•	1	Manaakitanga Aotearoa Charitable Trust	100%
•	1	South Pacific Bible College	100%
•	1	Trade Education Limited	100%
•	8	The Film School	98%
•	9	Elliott Hairdressing Training Centre Ltd	97%
•	10	Ruraltec Limited	97%
•	11	NZ School of Outdoor Studies Limited	96%
•	12	Eastwest Coll of Intercultural Studies	95%
•	13	NZ Inst of Electrolysis & Beauty Therapy	95%
	14	Mahurangi Technical Institute	95%
	15	Blueprint for Learning	93%
	16	New Zealand Radio Training School	92%
•	17	New Zealand College of Chiropractic	91%
	18	NZ Institute of Education 2007 Limited	91%
•	19	South Seas Film & Television School Ltd	91%
•	20	AMES Training and Resource Centre Ltd	90%
	21	EDENZ Colleges Ltd	90%



# **The National School of Aesthetics**

Median: 81%

Successful Completion of Courses

This measure shows the proportion of courses in a given year that are successfully completed.

		wedian:	81%		
22	Mahurangi Technical Institute		93%	1	Pe
23	National College of Security Personnel		93%	1	Ra
24	Carey Baptist College		93%	1	St
25	Ashton Warner Nanny Academy		93%	1	Та
26	South Seas Film & Television School Ltd		93%	1	Te
27	Nelson Technical Institute Ltd		92%	1	Th
28	NZ Institute of Education 2007 Limited		92%	1	Th
29	Airways Training Centre		92%	1	Ti
30	Target Education		92%	1	W
31	Te Wananga Whare Tapere O Takitimu		91%	1	W
32	Pacific Int Hotel Management School Ltd		91%	32	Ag
33	Faith Bible College		91%	33	NZ
34	Sir George Seymour College		90%	34	Ne
35	Porse ECE Training (NZ) Limited		90%	35	AI
36	Bethlehem Institute Limited		90%	36	Mi
37	Alpha Training Centre		90%	37	EI
38	New Zealand College of Chinese Medicine		89%	38	Μ
39	Techtorium NZ Institute of IT Ltd		89%	39	Pe
40	English Teaching College		89%	40	N
41	New Zealand Tertiary College Limited		88%	41	Si
42	Taruna College		88%	42	T۲



This measure shows the proportion of students in a given year who complete a qualification.

		Median:	75%
1	Peter Minturn (NZ) Goldsmith School		100%
1	Rangi Ruru Early Childhood College		100%
1	Stott's Cengage Education		100%
1	Taranaki Educare		100%
1	Te Wananga Whare Tapere O Takitimu		100%
1	The Film School		100%
1	The Hairdressing College		100%
1	Tipu Ora		100%
1	Whitecliffe College of Arts and Design		100%
1	Whitireia Performing Arts Company Ltd		100%
32	Agriculture New Zealand		99%
33	NZ Inst of Electrolysis & Beauty Therapy		99%
34	New Zealand School of Education Limited		99%
35	Alpha Training Centre		97%
36	Ministry Training College Of Nz		96%
37	Elliott Hairdressing Training Centre Ltd		96%
38	Mr Barber Training Centre		96%
39	People Potential Limited		95%
40	NZ School of Outdoor Studies Limited		95%
41	Sir George Seymour College		95%
42	The Learning Connexion Limited		94%

#### Organisation Type: Private Training Establishment Year: 2010

Median: 22%



This measure shows the proportion of students in a given year who progress to study at a higher level after completing a qualification at levels 1 - 4.

		moulam	2270		
22	Information Technology Training Inst.		50%	22	I
22	Metro Training Services (MTS)		50%	23	ŝ
22	NZIH		50%	24	¢
22	Peter Minturn (NZ) Goldsmith School		50%	25	1
22	Taranaki Educare		50%	26	1
27	Sir George Seymour College		49%	27	F
28	Fashion and Faces International		49%	28	ŝ
29	Rapu Ki Rua Institute		48%	29	
30	Land Based Training Limited		44%	30	E
30	Waikato School of Hairdressing Limited		44%	31	٦
32	ATC New Zealand		44%	32	F
33	Fairview Educational Services Limited		43%	33	1
34	New Zealand Management Academies		43%	34	[
35	Hair to Train		43%	35	1
36	Excel Ministries - Performing Arts		41%	36	F
37	NZ Institute of Education 2007 Limited		40%	37	1
38	The Hairdressing College		40%	38	F
39	Winters School of Hairdressing 2008		39%	39	1
40	New Zealand Welding School		39%	40	ł
41	Headquarters Hairdressing Academy Ltd		38%	41	L
42	Academy Group (NZ) Limited		36%	42	۱



This measure shows the proportion of students in a given year that complete a qualification or re-enrol at the same tertiary education organisation in the following year.

	Median:	69%
Mr Barber Training Centre		89%
Sir George Seymour College		88%
Queenstown Resort College		88%
New Zealand School of Radio Limited		88%
New Zealand Training Centre		87%
Faith Bible College		86%
Solomon Group		86%
The National School of Aesthetics		85%
Excel Ministries - Performing Arts		85%
The Hairdressing College		85%
Rangi Ruru Early Childhood College		85%
New Zealand College of Chinese Medicine		85%
Design and Arts College of NZ Ltd		84%
Alpha Training Centre		84%
Peter Minturn (NZ) Goldsmith School		83%
NZ School of Acupuncture & TCM		83%
Rapu Ki Rua Institute		82%
Ardmore Flying School		82%
Kyrewood Equestrian Centre Limited		82%
Lifeway College		81%
Wellington Nannies College Limited		81%
	Sir George Seymour College Queenstown Resort College New Zealand School of Radio Limited New Zealand Training Centre Faith Bible College Solomon Group The National School of Aesthetics Excel Ministries - Performing Arts The Hairdressing College Rangi Ruru Early Childhood College New Zealand College of Nic Ltd Alpha Training Centre Peter Minturn (NZ) Goldsmith School NZ School of Acupuncture & TCM Rapu Ki Rua Institute Ardmore Flying School Kyrewood Equestrian Centre Limited Lifeway College	Mr Barber Training CentreSir George Seymour CollegeQueenstown Resort CollegeNew Zealand School of Radio LimitedNew Zealand School of Radio LimitedNew Zealand Training CentreFaith Bible CollegeSolomon GroupThe National School of AestheticsExcel Ministries - Performing ArtsThe Hairdressing CollegeRangi Ruru Early Childhood CollegeNew Zealand College of Chinese MedicineDesign and Arts College of NZ LtdAlpha Training CentrePeter Minturn (NZ) Goldsmith SchoolNZ School of Acupuncture & TCMRapu Ki Rua InstituteArdmore Flying SchoolKyrewood Equestrian Centre LimitedLifeway College



# The National School of Aesthetics

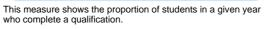
Successful Completion of **Courses** 



# Completion of **Qualifications**

This measure shows the proportion of courses in a given year that are successfully completed. This measure who completed.

	М	edian:	81%		
43	South Pacific Bible College		88%	43	Mahura
44	Land Based Training Limited		88%	44	Travel
45	Trinity Methodist Theological College		88%	45	Land B
46	Praxis		88%	46	Ashton
47	Blueprint for Learning		88%	47	The Co
48	New Zealand Inst of Fashion Tech Ltd		88%	48	Porse E
49	NZ School of Acupuncture & TCM		87%	49	Airways
50	Lifeway College		87%	50	Hungry
51	Air New Zealand Aviation Institute		87%	51	Informa
52	Information Technology Training Inst.		87%	52	Bluepri
53	North Shore International Academy (NSIA)		87%	53	South S
54	Canterbury College of Natural Medicine		87%	54	Waikate
55	Ardmore Flying School		87%	55	New Ze
56	NZ College of Early Childhood Education		86%	56	New Ze
57	Netcor Campus (NZ Education & Tourism)		86%	57	South F
58	Tectra Limited		86%	58	Taruna
59	Electec National College of Tech Ltd		86%	59	Nationa
60	Rangi Ruru Early Childhood College		86%	60	Air New
61	People Potential Limited		86%	61	The Cu
62	Freelance Animation School Limited		86%	62	Tectra
63	The Cut Above Academy Limited		86%	63	Avonm



Median: 75%

<ul> <li>43 Mahurangi Technical Inst</li> <li>44 Travel Careers &amp; Training</li> </ul>	g Limited ited	93% 92% 91%
	ited	
		019/
45 Land Based Training Lim		9176
46 Ashton Warner Nanny Ac	cademy	91%
47 The College of Future Le	arning NZ Ltd	90%
48 Porse ECE Training (NZ)	Limited	90%
49 Airways Training Centre		90%
50 Hungry Creek Art and Cra	afts School	88%
51 Information Technology T	raining Inst.	88%
52 Blueprint for Learning		88%
53 South Seas Film & Televi	ision School Ltd	88%
54 Waikato Institute for Leise	ure and Sport	87%
55 New Zealand Manageme	nt Academies	87%
56 New Zealand Career Coll	lege Ltd	87%
57 South Pacific Bible Colleg	ge	87%
58 Taruna College		86%
59 National College of Secu	rity Personnel	86%
60 Air New Zealand Aviation	Institute	85%
61 The Cut Above Academy	Limited	85%
62 Tectra Limited		85%
63 Avonmore Tertiary Institu	te	84%

#### Organisation Type: **Private Training Establishment** Year: **2010**



This measure shows the proportion of students in a given year who progress to study at a higher level after completing a qualification at levels 1 - 4.

		weatan.	22/0		
43	New Zealand Institute of Sport		36%	43	1
44	Workforce Development Limited		36%	44	
45	Pacific Training Institute (PTI)		33%	45	
45	Palmerston North School of Design Ltd		33%	46	ļ
45	Patricks School of Hairdressing Limited		33%	47	
48	The Cut Above Academy Limited		32%	48	•
49	Adventure Education		32%	49	;
50	BEST Pacific Institute of Education Ltd		30%	50	l
51	New Zealand Career College Ltd		28%	51	
52	Mara Marketing Limited		28%	52	l
53	Agribusiness Training Limited		28%	53	
54	Quantum Education Group Limited		28%	54	l
55	Agriculture New Zealand		27%	55	
56	PEI		27%	56	4
57	Tectra Limited		27%	57	I
58	Lifeway College		27%	58	I
59	Quantum Education Group ES Ltd		27%	59	I
60	New Zealand Inst of Fashion Tech Ltd		27%	60	(
61	Institute of Applied Learning Limited		27%	61	
62	Auckland City Training School		25%	62	1
63	Quantum Education Group QT Limited		25%	63	I
	44 45 45 45 48 49 50 51 52 53 54 55 56 57 58 59 60 61 62	<ul> <li>44 Workforce Development Limited</li> <li>45 Pacific Training Institute (PTI)</li> <li>45 Palmerston North School of Design Ltd</li> <li>46 Patricks School of Hairdressing Limited</li> <li>47 The Cut Above Academy Limited</li> <li>48 The Cut Above Academy Limited</li> <li>49 Adventure Education</li> <li>50 BEST Pacific Institute of Education Ltd</li> <li>51 New Zealand Career College Ltd</li> <li>52 Mara Marketing Limited</li> <li>53 Agribusiness Training Limited</li> <li>54 Quantum Education Group Limited</li> <li>55 Agriculture New Zealand</li> <li>56 PEI</li> <li>57 Tectra Limited</li> <li>58 Lifeway College</li> <li>59 Quantum Education Group ES Ltd</li> <li>60 New Zealand Inst of Fashion Tech Ltd</li> <li>61 Institute of Applied Learning Limited</li> <li>62 Auckland City Training School</li> </ul>	<ul> <li>44 Workforce Development Limited</li> <li>45 Pacific Training Institute (PTI)</li> <li>45 Palmerston North School of Design Ltd</li> <li>46 Patricks School of Hairdressing Limited</li> <li>47 Patricks School of Hairdressing Limited</li> <li>48 The Cut Above Academy Limited</li> <li>49 Adventure Education</li> <li>50 BEST Pacific Institute of Education Ltd</li> <li>51 New Zealand Career College Ltd</li> <li>52 Mara Marketing Limited</li> <li>53 Agribusiness Training Limited</li> <li>54 Quantum Education Group Limited</li> <li>55 Agriculture New Zealand</li> <li>56 PEI</li> <li>57 Tectra Limited</li> <li>58 Lifeway College</li> <li>59 Quantum Education Group ES Ltd</li> <li>60 New Zealand Inst of Fashion Tech Ltd</li> <li>61 Institute of Applied Learning Limited</li> <li>62 Auckland City Training School</li> </ul>	44Workforce Development Limited36%45Pacific Training Institute (PTI)33%45Palmerston North School of Design Ltd33%45Patricks School of Hairdressing Limited33%48The Cut Above Academy Limited32%49Adventure Education32%50BEST Pacific Institute of Education Ltd30%51New Zealand Career College Ltd28%52Mara Marketing Limited28%53Agribusiness Training Limited28%54Quantum Education Group Limited28%55Agriculture New Zealand27%56PEI27%57Tectra Limited27%58Lifeway College27%59Quantum Education Group ES Ltd27%60New Zealand Inst of Fashion Tech Ltd27%61Institute of Applied Learning Limited27%62Auckland City Training School25%	44Workforce Development Limited36%4445Pacific Training Institute (PTI)33%4545Palmerston North School of Design Ltd33%4645Patricks School of Hairdressing Limited33%4748The Cut Above Academy Limited32%4849Adventure Education32%4950BEST Pacific Institute of Education Ltd30%5051New Zealand Career College Ltd28%5152Mara Marketing Limited28%5354Quantum Education Group Limited28%5455Agriculture New Zealand27%5556PEI27%5657Tectra Limited27%5659Quantum Education Group ES Ltd27%5859Quantum Education Group ES Ltd27%5060New Zealand Inst of Fashion Tech Ltd27%6061Institute of Applied Learning Limited27%6162Auckland City Training School25%62



This measure shows the proportion of students in a given year that complete a qualification or re-enrol at the same tertiary education organisation in the following year.

Median:	22%			Median:	69%
	36%	43	Wellcare Education Limited		81%
	36%	44	Academy Group (NZ) Limited		81%
	33%	45	Ashton Warner Nanny Academy		80%
	33%	46	Media Design School Limited		80%
	33%	47	ACE Development		79%
	32%	48	Taruna College		79%
	32%	49	Samala Robinson Academy Ltd		79%
	30%	50	Natcoll Design Technology		79%
	28%	51	Advance Training Centres		79%
	28%	52	International Pacific College NZ		79%
	28%	53	AIS St Helens		78%
	28%	54	Phlair International College		78%
	27%	55	Travel Careers & Training Limited		78%
	27%	56	Agriculture New Zealand		78%
	27%	57	Pathways Bible and Mission College		78%
	27%	58	Bethlehem Institute Limited		78%
	27%	59	Hair to Train		77%
	27%	60	Corporate Academy Group		77%
	27%	61	Te Wananga Whare Tapere O Takitimu		77%
	25%	62	Whitecliffe College of Arts and Design		77%
	25%	63	BEST Pacific Institute of Education Ltd		77%



# **The National School of Aesthetics**

Successful Completion of Courses

This measure shows the proportion of courses in a given year that are successfully completed.

		Median:	81%		
64	Ministry Training College Of Nz		86%	64	N
65	Auckland City Training School		85%	65	S
66	New Zealand Skydiving School Ltd		85%	66	W
67	Wellcare Education Limited		85%	67	Fi
68	NZ Graduate School of Education Limited		85%	68	A
69	Te Wananga Takiura		84%	69	С
70	Ellipse Institute		84%	70	T
71	Aperfield Montessori Trust		84%	71	A
72	Media Design School Limited		84%	72	N
73	The National School of Aesthetics		84%	73	N
74	Premier Hairdressing College Limited		83%	74	W
75	Solomon Group		83%	75	N
76	AIS St Helens		83%	76	н
77	Whitecliffe College of Arts and Design		83%	77	R
78	Laidlaw College Incorporated		83%	78	N
79	Vineyard College		83%	79	Н
80	Action Adventure		82%	80	Li
81	New Zealand Career College Ltd		82%	81	Μ
82	The Sir Edmund Hillary Outdoor Pursuits		82%	82	K
83	Anamata PTE - Whakatane		82%	83	P
84	The Hairdressing College		82%	84	Т



Completion of Qualifications

This measure shows the proportion of students in a given year who complete a qualification.

		Median:	75%
64	New Zealand Radio Training School		84%
65	Solomon Group		83%
66	Wellington Nannies College Limited		83%
67	Freelance Animation School Limited		83%
68	Advanced Training Academy Limited		83%
69	Construction Trade Training Unit		82%
70	The National School of Aesthetics		82%
71	Aronui Technical Training Centre		82%
72	New Zealand Training Centre		82%
73	NZ College of Early Childhood Education		82%
74	Wellpark College		82%
75	NZ College of Massage		82%
76	Headquarters Hairdressing Academy Ltd		81%
77	Ruraltec Limited		80%
78	NZ Institute of Education 2007 Limited		80%
79	Hair to Train		80%
80	Lifeway College		80%
81	Media Design School Limited		80%
82	Kyrewood Equestrian Centre Limited		80%
83	Premier Hairdressing College Limited		79%
84	Techtorium NZ Institute of IT Ltd		79%

#### Organisation Type: Private Training Establishment Year: 2010



This measure shows the proportion of students in a given year who progress to study at a higher level after completing a qualification at levels 1 - 4.

		Median:	22%		
64	Aronui Technical Training Centre		25%	64	Pors
65	Advanced Training Academy Limited		25%	65	New
65	The Hairdressing Academy & Col of Beauty		25%	66	Te V
65	Turanga Ararau		25%	67	Prer
65	Whitireia Performing Arts Company Ltd		25%	68	Paci
69	Avonmore Tertiary Institute		24%	69	Elite
70	Onsite Education		24%	70	Colle
71	Aromaflex Academy		24%	71	Te k
72	Polyethnic Institute of Studies		23%	72	New
73	The NZ School of Travel & Tourism		22%	73	Aca
74	North Shore International Academy (NSIA)		22%	74	Com
75	NZ College of Massage		21%	75	Aror
76	Going Places Education Ltd		21%	76	Tura
77	Ruraltec Limited		21%	77	Care
78	MSL Training Ltd		21%	78	The
79	Academy of Diving Trust		20%	79	Tech
80	Naturopathic College of New Zealand		20%	80	Te A
81	New Zealand College of Chinese Medicine		19%	81	New
82	Anamata PTE - Whakatane		19%	82	Can
82	Success Maker Education Centre		19%	83	Well
84	Framework Solutions Limited		18%	84	Free



This measure shows the proportion of students in a given year that complete a qualification or re-enrol at the same tertiary education organisation in the following year.

Modian: 60%

		wedian:	69%
64	Porse ECE Training (NZ) Limited		77%
65	New Zealand Tertiary College Limited		76%
66	Te Wananga Takiura		76%
67	Premier Hairdressing College Limited		75%
68	Pacific Int Hotel Management School Ltd		75%
69	Elite Int School Of Beauty Therapy		74%
70	College of Law NZ		74%
71	Te Kura Motuhake o Te Ataarangi Inc		74%
72	New Zealand Inst of Fashion Tech Ltd		74%
73	Academy of Diving Trust		74%
74	Community Colleges New Zealand Ltd		73%
75	Aronui Technical Training Centre		73%
76	Turanga Ararau		73%
77	Carey Baptist College		73%
78	The Nanny Centre NZ		72%
79	Techtorium NZ Institute of IT Ltd		72%
80	Te Ata Hou Trust		72%
81	New Zealand School of Education Limited		72%
82	Canterbury College of Natural Medicine		72%
83	Wellpark College		71%
84	Freelance Animation School Limited		71%



# The National School of Aesthetics

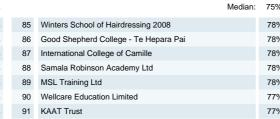
Successful Completion of Courses



Completion of Qualifications

This measure shows the proportion of courses in a given year that are successfully completed.

	Med	dian:	81%		
85	Academy of Diving Trust		82%	85	Winters School of Hairdressing 2008
86	Agriculture New Zealand		82%	86	Good Shepherd College - Te Hepara Pai
87	AMES Training and Resource Centre Ltd		81%	87	International College of Camille
88	Martin-Hautus		81%	88	Samala Robinson Academy Ltd
89	Waikato Institute for Leisure and Sport		81%	89	MSL Training Ltd
90	Ruraltec Limited		81%	90	Wellcare Education Limited
91	The College of Future Learning NZ Ltd		81%	91	KAAT Trust
92	Wellington Nannies College Limited		81%	92	Academy of Diving Trust
93	The Professional Bar & Restaurant School		81%	93	Waikato Institute of Education
94	New Zealand Management Academies		81%	94	Auckland City Training School
95	Winters School of Hairdressing 2008		81%	95	New Zealand Inst of Fashion Tech Ltd
96	Palmerston North School of Design Ltd		81%	96	Auckland Hotel & Chefs Training School
97	New Zealand Radio Training School		81%	97	Horowhenua Learning Centre
98	Samala Robinson Academy Ltd		80%	98	Ag Challenge Limited
99	Waikato School of Hairdressing Limited		80%	99	Natcoll Design Technology
100	Maata Waka Enterprises		80%	100	ATC New Zealand
101	New Zealand School of Education Limited		79%	101	Adventure Education
102	Excel Ministries - Performing Arts		79%	102	The Sir Edmund Hillary Outdoor Pursuits
103	International Pacific College NZ		79%	103	Netcor Campus (NZ Education & Tourism)
104	Catholic Institute of Aotearoa NZ		79%	104	Advance Training Centres
105	Turanga Ararau		79%	105	Going Places Education Ltd



This measure shows the proportion of students in a given year who complete a qualification.

			quai	lication
	Median:	75%		
/inters School of Hairdressing 2008		78%	85	Welling
ood Shepherd College - Te Hepara Pai		78%	86	Stott's
ternational College of Camille		78%	87	Vineya
amala Robinson Academy Ltd		78%	88	Pathwa
ISL Training Ltd		78%	88	Solomo
/ellcare Education Limited		77%	90	NZ Sch
AAT Trust		77%	91	Compu
cademy of Diving Trust		76%	92	Elliott H
aikato Institute of Education		76%	92	Phlair I
uckland City Training School		76%	94	Corpor
lew Zealand Inst of Fashion Tech Ltd		75%	95	AIS St
uckland Hotel & Chefs Training School		75%	95	Elected
lorowhenua Learning Centre		75%	95	Nelson
g Challenge Limited		74%	95	Te Roo
atcoll Design Technology		74%	99	Nationa
TC New Zealand		74%	100	Netcor

#### Organisation Type: Private Training Establishment Year: 2010



This measure shows the proportion of students in a given year who progress to study at a higher level after completing a qualification at levels 1 - 4.

	Ν	/ledian:	22%		
85	Wellington Nannies College Limited		18%	85	The Co
86	Stott's Cengage Education		18%	86	Interna
87	Vineyard College		17%	87	NZ Co
88	Pathways Bible and Mission College		17%	88	DAS In
88	Solomon Group		17%	89	Headq
90	NZ School of Food and Wine Ltd		16%	90	Auckla
91	Computer Power (NZ) Ltd (Spherion)		16%	91	Netcor
92	Elliott Hairdressing Training Centre Ltd		15%	92	Compu
92	Phlair International College		15%	93	NZ Gra
94	Corporate Academy Group		15%	94	Anama
95	AIS St Helens		14%	95	The C
95	Electec National College of Tech Ltd		14%	96	Laidlav
95	Nelson Technical Institute Ltd		14%	97	Lotus I
95	Te Roopu A lwi o Te Arawa		14%	98	Electe
99	National College of Security Personnel		14%	99	Airway
100	Netcor Campus (NZ Education & Tourism)		14%	99	NZ Sc
101	Crown Institute of Studies		14%	101	Ag Ch
102	Ag Challenge Limited		14%	102	New Z
103	Elite Int School Of Beauty Therapy		13%	103	Ministr
103	Waikato Institute of Education		13%	104	New Z
105	Samala Robinson Academy Ltd		13%	105	Gestal



This measure shows the proportion of students in a given year that complete a gualification or re-enrol at the same tertiary education organisation in the following year.

•			Median:	69%
	85	The College of Future Learning NZ Ltd		71%
	86	International Travel College of NZ		71%
	87	NZ College of Early Childhood Education		71%
	88	DAS International Academy		71%
	89	Headquarters Hairdressing Academy Ltd		71%
	90	Auckland Hotel & Chefs Training School		70%
	91	Netcor Campus (NZ Education & Tourism)		70%
	92	Computer Power (NZ) Ltd (Spherion)		70%
	93	NZ Graduate School of Education Limited		70%
	94	Anamata PTE - Whakatane		70%
	95	The Cut Above Academy Limited		70%
	96	Laidlaw College Incorporated		70%
	97	Lotus Holistic Centre		69%
	98	Electec National College of Tech Ltd		69%
	99	Airways Training Centre		69%
	99	NZ School of Food and Wine Ltd		69%
	101	Ag Challenge Limited		69%
	102	New Zealand Institute of Sport		69%
	103	Ministry Training College Of Nz		68%
	104	New Zealand Welding School		67%
	105	Gestalt Institute of NZ		67%

Disclaimer: The results in this report are generated from data submitted by Tertiary Education Organisations. While efforts have been made to verify the information, the Tertiary Education Commission does not attest to the accuracy or completeness of the results.

74%

74%

74%

74%

74%



# The National School of Aesthetics

Successful Completion of **Courses** 



Completion of Qualifications

This measure shows the proportion of courses in a given year that are successfully completed.

	Mec	lian:	81%		
106	Hungry Creek Art and Crafts School		78%	106	International Tr
107	Whitireia Performing Arts Company Ltd		78%	107	Design and Art
108	MSL Training Ltd		78%	108	Royal Business
109	Ecumenical Board of Theological Studies		78%	109	The Profession
110	Bay of Plenty College of Homeopathy Ltd		78%	110	Ellipse Institute
111	Quantum Education Group QT Limited		77%	111	Turanga Arara
112	New Zealand Institute of Sport		77%	112	Vineyard Colle
113	Royal Business College Limited		77%	113	Waikato Schoo
114	AMS Group Training		77%	114	New Zealand I
115	The Learning Connexion Limited		77%	115	NZ Graduate S
116	Sue's Computer Training Company		77%	116	Excel Ministries
117	Kyrewood Equestrian Centre Limited		77%	117	DAS Internation
118	Gestalt Institute of NZ		77%	118	G & H Training
119	Raffles College of Design and Commerce		76%	119	School of Busin
120	New Zealand Welding School		76%	120	North Shore Int
121	Phlair International College		76%	121	Praxis
122	Te Kura Motuhake o Te Ataarangi Inc		76%	122	Sue's Compute
123	Avonmore Tertiary Institute		76%	123	Maata Waka E
124	Wellpark College		76%	124	SAE Institute
125	Agribusiness Training Limited		76%	125	Community Co
126	Quantum Education Group ES Ltd		75%	126	New Zealand V

This measure shows the proportion of students in a given year who complete a qualification.

Modian: 75%

		Median:	75%
106	International Travel College of NZ		74%
107	Design and Arts College of NZ Ltd		73%
108	Royal Business College Limited		73%
109	The Professional Bar & Restaurant School		73%
110	Ellipse Institute		73%
111	Turanga Ararau		73%
112	Vineyard College		72%
113	Waikato School of Hairdressing Limited		72%
114	New Zealand Institute of Sport		71%
115	NZ Graduate School of Education Limited		71%
116	Excel Ministries - Performing Arts		71%
117	DAS International Academy		71%
118	G & H Training		71%
119	School of Business Ltd		70%
120	North Shore International Academy (NSIA)		70%
121	Praxis		69%
122	Sue's Computer Training Company		69%
123	Maata Waka Enterprises		69%
124	SAE Institute		68%
125	Community Colleges New Zealand Ltd		68%
126	New Zealand Welding School		68%

#### Organisation Type: **Private Training Establishment** Year: **2010**



This measure shows the proportion of students in a given year who progress to study at a higher level after completing a qualification at levels 1 - 4.

		Median:	22%
106	New Zealand Radio Training School		13%
107	Training For You Limited		12%
108	Travel Careers & Training Limited		12%
109	EDENZ Colleges Ltd		12%
109	School of Business Ltd		12%
111	The Professional Bar & Restaurant School		11%
112	The College of Future Learning NZ Ltd		11%
113	Ruben Blades Hairdressing Academy		11%
114	DAS International Academy		10%
115	Blueprint for Learning		10%
116	Kyrewood Equestrian Centre Limited		10%
116	Te Ata Hou Trust		10%
116	The National School of Aesthetics		10%
119	Waikato Institute for Leisure and Sport		10%
120	Porse ECE Training (NZ) Limited		9%
121	AMS Group Training		9%
122	Taruna College		8%
123	Air New Zealand Aviation Institute		8%
124	Premier Hairdressing College Limited		7%
125	Horowhenua Learning Centre		7%
125	NZ Inst of Electrolysis & Beauty Therapy		7%



This measure shows the proportion of students in a given year that complete a qualification or re-enrol at the same tertiary education organisation in the following year.

•			Median:	69%
	105	Sue's Computer Training Company		67%
	107	New Zealand Management Academies		66%
	108	Information Technology Training Inst.		66%
	109	International College of Camille		66%
	110	Winters School of Hairdressing 2008		65%
	111	Te Whare Wananga O Te Pihopatanga		65%
	112	English Teaching College		65%
	113	G & H Training		65%
	114	MSL Training Ltd		65%
	115	ATC New Zealand		64%
	116	Advanced Training Academy Limited		64%
	117	Hungry Creek Art and Crafts School		64%
	118	Aromaflex Academy		64%
	119	North Shore International Academy (NSIA)		63%
	120	National College of Security Personnel		63%
	121	New Zealand Career College Ltd		63%
	122	CPS Training		63%
	123	Target Education		62%
	124	Fashion and Faces International		62%
	125	Action Adventure		62%
	126	SAE Institute		62%



# **The National School of Aesthetics**

Successful Completion of Courses



This measure shows the proportion of courses in a given year that are successfully completed.

	M	edian:	81%		
127	Design and Arts College of NZ Ltd		75%	127	New Zealand
128	DAS International Academy		75%	128	Gestalt Institu
129	Advance Training Centres		75%	129	Queenstown
130	Natcoll Design Technology		75%	130	Mara Marketir
131	Academy Group (NZ) Limited		75%	131	Success Make
132	SAE Institute		75%	132	Patricks Scho
133	Going Places Education Ltd		74%	133	The Hairdress
134	Aronui Technical Training Centre		74%	134	<b>BEST</b> Pacific
135	Te Roopu A Iwi o Te Arawa		74%	135	Academy Gro
136	Auckland Hotel & Chefs Training School		74%	136	New Zealand
137	ATC New Zealand		74%	137	Trade Educat
138	Quantum Education Group Limited		74%	138	Learning Post
139	G & H Training		74%	139	Quantum Edu
140	Pacific Training Institute (PTI)		74%	140	CPS Training
141	Horowhenua Learning Centre		73%	141	Fairview Educ
142	Metro Training Services (MTS)		73%	142	Te Kura Motu
143	Advanced Training Academy Limited		73%	143	Te Ata Hou T
144	Elite Int School Of Beauty Therapy		73%	144	Fashion and F
145	Elliott Hairdressing Training Centre Ltd		71%	145	Quantum Edu
146	Alphacrucis Limited		71%	146	NZ School of
147	Lotus Holistic Centre		71%	147	Raffles Colleg



Completion of Qualifications

This measure shows the proportion of students in a given year who complete a qualification.

6			Median:	75%
6	127	New Zealand Tertiary College Limited		68%
6	128	Gestalt Institute of NZ		68%
6	129	Queenstown Resort College		68%
6	130	Mara Marketing Limited		67%
6	131	Success Maker Education Centre		67%
6	132	Patricks School of Hairdressing Limited		65%
ó	133	The Hairdressing Academy & Col of Beauty		65%
6	134	BEST Pacific Institute of Education Ltd		65%
ó	135	Academy Group (NZ) Limited		64%
ó	136	New Zealand Skydiving School Ltd		64%
ó	137	Trade Education Limited		64%
ó	138	Learning Post Ltd		64%
ó	139	Quantum Education Group QT Limited		63%
ó	140	CPS Training		63%
ó	141	Fairview Educational Services Limited		63%
ó	142	Te Kura Motuhake o Te Ataarangi Inc		62%
ó	143	Te Ata Hou Trust		62%
ó	144	Fashion and Faces International		61%
ó	145	Quantum Education Group Limited		61%
6	146	NZ School of Food and Wine Ltd		60%
ó	147	Raffles College of Design and Commerce		60%

#### Organisation Type: Private Training Establishment Year: 2010



This measure shows the proportion of students in a given year who progress to study at a higher level after completing a qualification at levels 1 - 4.

		Median:	22%
127	Mr Barber Training Centre		6%
128	Chubb Training Solutions		6%
129	Wellcare Education Limited		6%
130	Auckland Hotel & Chefs Training School		5%
131	Ashton Warner Nanny Academy		5%
132	The Nanny Centre NZ		4%
133	Community Colleges New Zealand Ltd		4%
134	NZ School of Outdoor Studies Limited		4%
135	Mahurangi Technical Institute		4%
136	Ellipse Institute		3%
137	Alpha Training Centre		0%
137	Carey Baptist College		0%
137	Construction Trade Training Unit		0%
137	G & H Training		0%
137	International College of Camille		0%
137	KAAT Trust		0%
137	New Zealand School of Radio Limited		0%
137	The Sir Edmund Hillary Outdoor Pursuits		0%
137	Trade Education Limited		0%



This measure shows the proportion of students in a given year that complete a qualification or re-enrol at the same tertiary education organisation in the following year.

22%			Median:	69%
6%	127	New Zealand Skydiving School Ltd		62%
6%	128	Vineyard College		61%
6%	129	Trinity Methodist Theological College		61%
5%	130	Auckland City Training School		61%
5%	131	Maata Waka Enterprises		60%
4%	132	Waikato Institute for Leisure and Sport		60%
4%	133	Training For You Limited		60%
4%	134	The Learning Connexion Limited		60%
4%	135	Raffles College of Design and Commerce		60%
3%	136	Palmerston North School of Design Ltd		59%
0%	137	Adventure Education		59%
0%	138	NZ College of Massage		58%
0%	139	Waikato School of Hairdressing Limited		58%
0%	140	Mara Marketing Limited		58%
0%	141	Tectra Limited		57%
0%	142	Avonmore Tertiary Institute		57%
0%	143	Construction Trade Training Unit		57%
0%	144	Quantum Education Group QT Limited		56%
0%	145	Fairview Educational Services Limited		56%
	146	Polyethnic Institute of Studies		56%
	147	School of Business Ltd		54%



# The National School of Aesthetics

Successful Completion of **Courses** 



who complete a qualification.

Completion of Qualifications

This measure shows the proportion of students in a given year

Median: 75% 59% 59% 59% 59% 59% 58% 58% 58% 56% 56% 56% 55% 55% 54% 54% 54% 53% 50% 50% 50% 49%

This measure shows the proportion of courses in a given year that are successfully completed.

	Med	lian:	81%		
148	Hair to Train		70%	148	Quantum Education Group ES Ltd
149	Te Ata Hou Trust		70%	149	Bethlehem Institute Limited
150	Ag Challenge Limited		70%	150	Elite Int School Of Beauty Therapy
151	Patricks School of Hairdressing Limited		69%	151	Workforce Development Limited
152	KAAT Trust		69%	152	Te Roopu A Iwi o Te Arawa
153	BEST Pacific Institute of Education Ltd		69%	153	Metro Training Services (MTS)
154	NZ School of Food and Wine Ltd		69%	154	Pacific Training Institute (PTI)
155	Rapu Ki Rua Institute		69%	155	Target Education
156	Learning Post Ltd		69%	156	ACE Development
157	Naturopathic College of New Zealand		69%	157	Institute of Applied Learning Limited
158	Workforce Development Limited		68%	158	Laidlaw College Incorporated
159	Community Colleges New Zealand Ltd		68%	159	Training For You Limited
160	South Pacific College of Nat Therapies		67%	160	Polyethnic Institute of Studies
161	Headquarters Hairdressing Academy Ltd		67%	161	Rapu Ki Rua Institute
162	Construction Trade Training Unit		66%	162	Catholic Institute of Aotearoa NZ
163	International College of Camille		65%	163	Naturopathic College of New Zealand
164	School of Business Ltd		65%	164	Martin-Hautus
165	Adventure Education		65%	165	International Pacific College NZ
166	Polyethnic Institute of Studies		65%	166	Te Wananga Takiura
167	Crown Institute of Studies		65%	167	Palmerston North School of Design Ltd
168	Fairview Educational Services Limited		64%	168	Phlair International College

#### Organisation Type: **Private Training Establishment** Year: **2010**



This measure shows the proportion of students in a given year who progress to study at a higher level after completing a qualification at levels 1 - 4.

Median: 22%



This measure shows the proportion of students in a given year that complete a qualification or re-enrol at the same tertiary education organisation in the following year.

Modian: 60%

		Median:	69%
148	Pacific Training Institute (PTI)		54%
148	Taranaki Educare		54%
150	Martin-Hautus		53%
151	Workforce Development Limited		53%
152	Bay of Plenty College of Homeopathy Ltd		53%
153	Quantum Education Group Limited		52%
154	Royal Business College Limited		52%
155	Alphacrucis Limited		51%
156	Going Places Education Ltd		51%
157	Te Roopu A Iwi o Te Arawa		50%
157	Whitireia Performing Arts Company Ltd		50%
159	The Professional Bar & Restaurant School		49%
160	Aperfield Montessori Trust		49%
161	South Pacific College of Nat Therapies		49%
162	Patricks School of Hairdressing Limited		48%
163	Ecumenical Board of Theological Studies		48%
164	Quantum Education Group ES Ltd		47%
165	Good Shepherd College - Te Hepara Pai		47%
166	Metro Training Services (MTS)		45%
167	Agribusiness Training Limited		45%
168	AMS Group Training		45%



# The National School of Aesthetics

Successful Completion of **Courses** 



This measure shows the proportion of courses in a given year that are successfully completed.

		Median:	81%		
169	International Travel College of NZ		64%	169	Computer Power (NZ
170	Taranaki Educare		63%	170	Agribusiness Training
171	NZ College of Massage		63%	171	Lotus Holistic Centre
172	Training For You Limited		61%	172	Crown Institute of St
173	The Hairdressing Academy & Col of Beauty		60%	173	Alphacrucis Limited
174	Te Whare Wananga O Te Pihopatanga		60%	174	South Pacific College
175	Fashion and Faces International		59%	175	New Zealand College
176	Aromaflex Academy		58%	176	Onsite Education
177	Mara Marketing Limited		57%	177	PEI
178	CPS Training		55%	178	Electec National Coll
179	Computer Power (NZ) Ltd (Spherion)		53%	179	Nelson Technical Ins
180	PEI		52%	180	Framework Solutions
181	The NZ School of Travel & Tourism		50%	181	Aperfield Montessori
182	Ruben Blades Hairdressing Academy		50%	182	AMS Group Training
183	Waikato Institute of Education		47%	183	Ecumenical Board of
184	Onsite Education		47%	184	Ruben Blades Hairdr
185	Institute of Applied Learning Limited		46%	185	Waikato Centre for H
186	Stott's Cengage Education		46%	186	Te Whare Wananga
187	Waikato Centre for Herbal Medicine Ltd		45%	187	The NZ School of Tra
188	Framework Solutions Limited		44%	188	Chubb Training Solu
189	ICA		43%	189	Auckland College of



This measure shows the proportion of students in a given year who complete a qualification.

1%			Median:	75%
4%	169	Computer Power (NZ) Ltd (Spherion)		49%
3%	170	Agribusiness Training Limited		48%
3%	171	Lotus Holistic Centre		48%
1%	172	Crown Institute of Studies		47%
0%	173	Alphacrucis Limited		46%
0%	174	South Pacific College of Nat Therapies		46%
9%	175	New Zealand College of Chiropractic		43%
3%	176	Onsite Education		42%
7%	177	PEI		42%
5%	178	Electec National College of Tech Ltd		41%
3%	179	Nelson Technical Institute Ltd		40%
2%	180	Framework Solutions Limited		36%
)%	181	Aperfield Montessori Trust		35%
)%	182	AMS Group Training		26%
7%	183	Ecumenical Board of Theological Studies		23%
7%	184	Ruben Blades Hairdressing Academy		22%
5%	185	Waikato Centre for Herbal Medicine Ltd		17%
5%	186	Te Whare Wananga O Te Pihopatanga		16%
5%	187	The NZ School of Travel & Tourism		16%
1%	188	Chubb Training Solutions		15%
3%	189	Auckland College of Classical Homeopathy		0%

#### Organisation Type: **Private Training Establishment** Year: **2010**



www.tec.govt.nz

This measure shows the proportion of students in a given year who progress to study at a higher level after completing a qualification at levels 1 - 4.

Median: 22%



This measure shows the proportion of students in a given year that complete a qualification or re-enrol at the same tertiary education organisation in the following year.

		Median:	69%
169	The Hairdressing Academy & Col of Beauty		43%
170	Waikato Centre for Herbal Medicine Ltd		43%
171	NZIH		43%
172	Catholic Institute of Aotearoa NZ		41%
173	Waikato Institute of Education		40%
174	Ruben Blades Hairdressing Academy		40%
175	Crown Institute of Studies		40%
176	Success Maker Education Centre		40%
177	Onsite Education		38%
178	Naturopathic College of New Zealand		35%
179	Stott's Cengage Education		33%
180	Nelson Technical Institute Ltd		33%
181	Institute of Applied Learning Limited		31%
182	Learning Post Ltd		30%
183	The Sir Edmund Hillary Outdoor Pursuits		30%
184	Framework Solutions Limited		29%
185	Chubb Training Solutions		29%
186	Ellipse Institute		28%
187	PEI		27%
188	Tipu Ora		24%
189	The NZ School of Travel & Tourism		17%



# The National School of Aesthetics

#### Organisation Type: Private Training Establishment Year: 2010

Successful Completion of Courses

This measure shows the proportion of courses in a given year that are successfully completed.

	Wodan	. 01/0
190	Trade Education Limited	38%
191	Auckland College of Classical Homeopathy	33%
192	NZ Career College (2010) Limited	32%
193	Chubb Training Solutions	15%



Completion of

This measure shows the proportion of students in a given year who complete a qualification.

Median:	81%			Median:	75%
	38%	189	ICA		0%
	33%	189	NZ Career College (2010) Limited		0%
	32%	189	Occupational Safety Management (NZ) Ltd		0%
	15%	189	Trinity Methodist Theological College		0%



www.tec.govt.nz

This measure shows the proportion of students in a given year who progress to study at a higher level after completing a qualification at levels 1 - 4.

Median: 22%



This measure shows the proportion of students in a given year that complete a qualification or re-enrol at the same tertiary education organisation in the following year.

	Media	n: 69%	ó
190	ICA	4%	,
191	Auckland College of Classical Homeopathy	1%	<b>,</b>
192	Directions Appearance Technology Trainin	0%	<b>,</b>
192	MASTERS Institute	0%	,

0%

0%

0%

- 192 NZ Career College (2010) Limited
- 192 Occupational Safety Management (NZ) Ltd
- 192 Wellington Performing Arts Centre Limite