

All Private Training Establishments

Year: 2009



*Information not available at this level

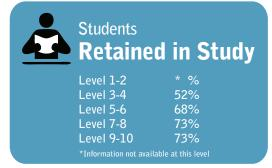
This measure shows the proportion of courses in a given year that are successfully completed.



This measure shows the proportion of students in a given year who complete a qualification.



This measure shows the proportion of students in a given year who progress to study at a higher level after completing a qualification at levels 1-4.



This measure shows the proportion of students in a given year who complete a qualification or re-enrol at the same tertiary education organisation in the following year.

About Private Training Establishments

The TEC funds 199 individual Private Training Establishments through its Student Achievement Component fund. These organisations range in size from those receiving funding for fewer than 20 to those receiving funding for over 1,500 equivalent full-time student places. The details in this document are only about Student Achievement Component funded provision.

In many cases, Private Training Establishments also receive other TEC or Government funding. This, along with the differences in size means that meaningful comparison between Private Training Establishments can be difficult.

The type of students at a specific Private Training Establishment will influence its performance as well as the quality of the provision. For example, part-time and extra-mural students often have work or family commitments and cannot devote as much time and energy to their studies. They may also have different study goals.

Government expectations of Private Training Establishments

The Government expects Private Training Establishments to:

- Enable students to complete high-quality qualifications that lead to employment or higher-level education
- Deliver tailored learning opportunities, such as marae and iwibased provision and Pasifika learning environments
- Provide specialised qualifications and training

Tertiary Education Strategy

The Tertiary Education Strategy calls for better performance from the tertiary education sector as well as raising achievement for all learners under 25, and for Māori and Pacific learners.

Context	
Number of students in total:	47,715
Number of equivalent full- time student places:	27,878

Student ethnicity*		Level of study	
European	52%	Level 1-2	0%
Māori	26%	Level 3-4	58%
Pacific	17%	Level 5-6	28%
Asian	11%	Level 7-8	11%
Other	4%	Level 9-10	1%

^{*}Total may exceed 100% as some students identify with more than one ethnicity.

Disclaimer: The results in this report are generated from data submitted by Tertiary Education Organisations. While efforts have been made to verify the information, the Tertiary Education Commission does not attest to the accuracy or completeness of the results.

Report Version: 3 Date Effective: 21 August, 2010



Gestalt Institute of NZ



This measure shows the proportion of courses in a given year that are successfully completed.




This measure shows the proportion of students in a given year who complete a qualification.



Year: 2009

Organisation Type: Private Training Establishment

This measure shows the proportion of students in a given year who progress to study at a higher level after completing a qualification at levels 1 - 4.



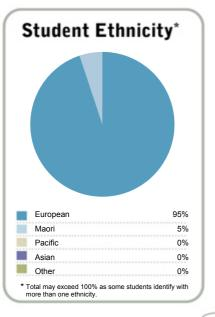
This measure shows the proportion of students in a given year that complete a qualification or re-enrol at the same tertiary education organisation in the following year.

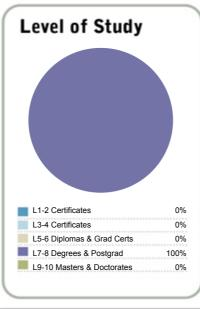
Context

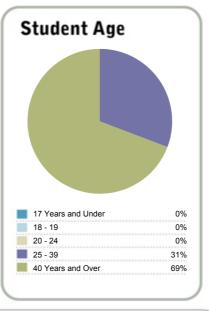
EFTS*: 15 Students:

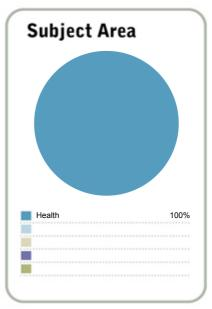
Further information about student characteristics may be available on the organisation's website.

* Number of equivalent full time students











Contacts

CHRISTCHURCH 8140 New Zealand 03 379 2040

www.gestalt.org.nz

Disclaimer: The results in this report are generated from data submitted by Tertiary Education Organisations. While efforts have been made to verify the information, the Tertiary Education Commission does not attest to the accuracy or completeness of the results.

Report Name: Gestalt Institute of NZ

Report Version: 3

Date Effective: 1 September, 2010

Page Title: Educational Performance & Contextual Information



Gestalt Institute of NZ

Organisation Type: Private Training Establishment Year: 2009



This measure shows the proportion of courses in a given year that are successfully completed.



Completion of **Qualifications**

This measure shows the proportion of students in a given year who complete a qualification.



Student Progression to Higher Level Study

This measure shows the proportion of students in a given year who progress to study at a higher level after completing a qualification at levels 1 - 4.



Students
Retained in Study

This measure shows the proportion of students in a given year that complete a qualification or re-enrol at the same tertiary education organisation in the following year.

	Median:	74%
1	EDENZ Colleges Ltd	100%
1	Manaakitanga Aotearoa Charitable Trust	100%
5	South Pacific Bible College	99%
6	Land Based Training Ltd	98%
7	Tipu Ora Charitable Trust	98%
8	College of Law New Zealand Limited	98%
9	Eastwest College of Intercultural Studie	97%
10	Peter Minturn Goldsmith School Limited	97%
11	New Zealand College of Chiropractic	97%
12	NZ Training Centre	97%
13	NZ School of Outdoor Studies Limited	96%
14	The New Zealand Film & Television School	95%
15	Occupational Safety Management (NZ) Ltd	95%
16	South Seas Film and Television School	94%
17	Rangi Ruru Early Childhood College	93%
18	Blueprint Centre For Learning	93%
19	Air New Zealand Ltd (People Devt & Trng)	92%
20	Mr Barber Ltd	92%
21	NZ Inst of Electrolysis & Beauty Therapy	92%
22	ACTS Auckland City Training School	92%
23	Good Shepherd College - Te Hepara Pai	92%

	Median:	71%
1	Action Adventure	100%
1	Agribusiness Training Limited	100%
1	Air New Zealand Ltd (People Devt & Trng)	100%
1	AMES Training & Resource Centre Limited	100%
1	Ardmore Flying School Ltd	100%
1	Carey Baptist College	100%
1	EDENZ Colleges Ltd	100%
1	Horowhenua Learning Centre	100%
1	Land Based Training Ltd	100%
1	Mahurangi Technical Institute	100%
1	NZ College of Early Childhood Education	100%
1	NZ School of Acupuncture & TCM	100%
1	Pacific Intl Hotel Mgmt School	100%
1	South Pacific Bible College	100%
1	Taranaki Educare Training Trust	100%
1	The Learning Connexion Ltd	100%
1	Trade Education	100%
1	Trinity Methodist Theological College	100%
1	Whitecliffe College of Arts and Design	100%
21	AIS St Helens	99%
22	Pathways College of Bible & Mission	99%

1	Pacific Training Institute	100%
1	Peter Minturn Goldsmith School Limited	100%
3	AMES Training & Resource Centre Limited	85%
4	Manaakitanga Aotearoa Charitable Trust	83%
5	Hungry Creek Art And Crafts School	73%
6	Natcoll Design Technology	71%
7	Whitecliffe College of Arts and Design	69%
8	Hair to Train	67%
8	Palmerston North School of Design	67%
10	Alphacrucis Limited	66%
11	New Zealand Tertiary College	65%
12	Learning Post Limited	62%
13	Martin-Hautus Pacific Peoples Inst	60%
14	Taranaki Educare Training Trust	57%
15	Te Wananga Takiura	56%
16	International Travel College of NZ	53%
17	Sir George Seymour College	50%
18	AIS St Helens	50%
18	Laidlaw College	50%
18	Te Kura Motuhake O Te Ataarangi	50%
21	Fairview Educational Services Limited	47%

	Median	: 669
1	Manaakitanga Aotearoa Charitable Trust	100%
1	RuralTec Ltd	100%
1	Taranaki Educare Training Trust	100%
5	Trade Education	97%
6	The New Zealand Film & Television School	96%
7	Elliott Hairdressing Training Centre	96%
8	Peter Minturn Goldsmith School Limited	95%
9	Air New Zealand Ltd (People Devt & Trng)	94%
10	EDENZ Colleges Ltd	94%
11	Faith Bible College	93%
12	Excel Ministries Schl of Performing Arts	92%
13	South Pacific Bible College	929
14	The New Zealand School of Radio	91%
15	South Seas Film and Television School	919
16	Wellington School of Beauty 2005 Ltd	90%
17	New Zealand College of Chiropractic	90%
18	Computer Power Institute	89%
19	Te Kura Motuhake O Te Ataarangi	88%
20	Sir Edmund Hillary Outdoor Pursuits	889
21	Blueprint Centre For Learning	879
22	College of Law New Zealand Limited	87%

How to read the graphs:

00 Lorem ipsum 00%

Organisation Percentage

Disclaimer: The results in this report are generated from data submitted by Tertiary Education Organisations. While efforts have been made to verify the information, the Tertiary Education Commission does not attest to the accuracy or completeness of the results.

Report Name: Gestalt Institute of NZ

Report Version: 3 Page Title: Comparative Educational Performance Date/Time Created: 03/09/2010 - 16:45



Gestalt Institute of NZ

Organisation Type: Private Training Establishment Year: 2009



This measure shows the proportion of courses in a given year that are successfully completed.

New Zealand College of Chinese Medicine Pacific Intl Hotel Mgmt School

26 New Zealand Institute of Education 2007



91%

91%

Completion of **Q**ualifications

This measure shows the proportion of students in a given year who complete a qualification.



Median: 71%

Student Progression to Higher Level Study

This measure shows the proportion of students in a given year who progress to study at a higher level after completing a



This measure shows the proportion of students in a given year

that complete a qualification or re-enrol at the same tertiary

quali	fication at levels 1 - 4.			edu	cation organisation in the following year.		
	N	ledian:	20%			Median:	66%
22	Design and Arts College of New Zealand		44%	23	Pacific Intl Hotel Mgmt School		86%
24	ATC New Zealand		42%	25	Sir George Seymour College		86%
25	Rapu Ki Rua Institute		42%	26	Corporate Academy Group		86%
26	Academy of Diving Trust		42%	27	The Hairdressing College		85%
27	Ministry Training College of NZ		41%	28	AMES Training & Resource Centre Limited		85%
28	BEST Pacific Institute of Education		40%	29	Samala Robinson Academy		85%
29	Mara Marketing Ltd		40%	30	Wellington Nannies College Limited		85%
30	New Zealand Welding School		39%	31	New Zealand College of Chinese Medicine		85%
31	Servilles Academy of Hairdressing		39%	32	Rangi Ruru Early Childhood College		85%
32	NZ Institute of Sport		38%	33	Natcoll Design Technology		84%
33	Agriculture New Zealand		38%	34	Travel Careers and Training Limited		84%
34	Cut Above Academy		36%	35	New Zealand Tertiary College		84%
35	Turanga Ararau		34%	36	Ardmore Flying School Ltd		84%
36	New Zealand Management Academies Ltd		34%	36	New Zealand Skydiving School Ltd		84%
37	Workforce Development Limited		34%	38	NZ School of Acupuncture & TCM		84%
38	Advance Training Centres Limited		33%	39	International Pacific College		83%
38	Education & Training Consultants		33%	39	NZ Training Centre		83%
38	The Professional Bar & Restaurant School		33%	41	Media Design School Limited		83%
42	Academy New Zealand - Group		33%	42	CPS Training		83%
43	Waikato School of Hairdressing Limited		32%	43	Horowhenua Learning Centre		82%
44	Training For You Ltd		31%	44	Kyrewood Equestrian Centre		82%

27	Te Ata Hou Trust	90%
28	Kyrewood Equestrian Centre	90%
29	Sir Edmund Hillary Outdoor Pursuits	90%
30	Carey Baptist College	90%
31	Advance Training Centres Limited	90%
32	Travel Careers and Training Limited	89%
33	Alpha Training and Development Centre	89%
34	Mahurangi Technical Institute	89%
35	Airways Training Centre	88%
36	ACE Training Limited	88%
37	Ellipse Institute	88%
38	WellCare Education Ltd	88%
39	The New Zealand School of Radio	88%
40	New Zealand Tertiary College	87%
41	Design and Arts College of New Zealand	87%
42	Sir George Seymour College	87%
43	Whitecliffe College of Arts and Design	86%

23	Manaakitanga Aotearoa Charitable Trust	98%
24	Mr Barber Ltd	98%
25	The New Zealand Film & Television School	98%
26	NZ Inst of Electrolysis & Beauty Therapy	96%
27	RuralTec Ltd	95%
28	Nelson Technical Institute Ltd	94%
29	New Zealand School of Education Limited	94%
30	Design and Arts College of New Zealand	94%
31	Corporate Academy Group	93%
32	Blueprint Centre For Learning	93%
33	Lifeway College	93%
34	Kyrewood Equestrian Centre	93%
35	Eastwest College of Intercultural Studie	92%
36	ACTS Auckland City Training School	92%
37	New Zealand Radio Training School	92%
38	Phlair International College	91%
39	South Seas Film and Television School	91%
40	International Pacific College	90%
41	WellCare Education Ltd	89%
42	Faith Bible College	89%

43 Elliott Hairdressing Training Centre

How to read the graphs: 00% 00 Lorem ipsum Organisation Percentage

Disclaimer: The results in this report are generated from data submitted by Tertiary Education Organisations. While efforts have been made to verify the information, the Tertiary Education Commission does not attest to the accuracy or completeness of the results

Report Name: Gestalt Institute of NZ

National School of Aesthetics

Date Effective: 1 September, 2010 Report Version: 3

Page Title: Comparative Educational Performance Date/Time Created: 03/09/2010 - 16:45



Gestalt Institute of NZ

Organisation Type: Private Training Establishment Year: 2009



This measure shows the proportion of courses in a given year that are successfully completed.



Completion of

This measure shows the proportion of students in a given year who complete a qualification.



Median: 71%

Student Progression to Higher Level Study

This measure shows the proportion of students in a given year who progress to study at a higher level after completing a qualification at levels 1 - 4.



This measure shows the proportion of students in a given year that complete a qualification or re-enrol at the same tertiary education organisation in the following year.

	M	edian:	74%		
45	Whitireia Performing Arts Company		86%	44	International College of Camille
46	New Zealand Radio Training School		86%	45	Peter Minturn Goldsmith School
47	Porse ECE Training (NZ) Ltd		86%	45	The New Zealand School of Rad
48	Solomon Group		86%	47	New Zealand Career College Lin
49	Excel Ministries Schl of Performing Arts		86%	48	The Hairdressing College
50	North Shore International Academy		85%	49	College of Law New Zealand Lin
51	Queenstown Resort College		85%	50	National School of Aesthetics
52	Bethlehem Tertiary Institute		85%	51	Waikato Centre for Herbal Medi
53	NZ School of Acupuncture & TCM		85%	52	Solomon Group
54	South Pacific College of Natural Therapy		85%	53	Community Colleges New Zeala
55	Wellington Nannies College Limited		84%	54	ACE Training Limited
56	New Zealand Institute of Fashion Tech		84%	55	Ashton Warner Nanny Academy
57	Faith Bible College		83%	56	Te Ata Hou Trust
58	Pathways College of Bible & Mission		83%	57	Airways Training Centre
59	Taranaki Educare Training Trust		83%	58	Tectra Limited
60	Phlair International College		82%	59	Porse ECE Training (NZ) Ltd
61	Ashton Warner Nanny Academy		82%	60	Rangi Ruru Early Childhood Col
62	Te Wananga Takiura		82%	61	Media Design School Limited
63	Academy New Zealand - Group		82%	62	Wellington Nannies College Lim
64	Aperfield Montessori Trust		82%	63	Academy New Zealand - Group
65	Canterbury College of Natural Medicine		82%	64	Alpha Training and Developmen

		wedian:	71%
44	International College of Camille		89%
45	Peter Minturn Goldsmith School Limited		88%
45	The New Zealand School of Radio		88%
47	New Zealand Career College Limited		87%
48	The Hairdressing College		87%
49	College of Law New Zealand Limited		86%
50	National School of Aesthetics		86%
51	Waikato Centre for Herbal Medicine Ltd		86%
52	Solomon Group		86%
53	Community Colleges New Zealand Ltd		85%
54	ACE Training Limited		85%
55	Ashton Warner Nanny Academy		84%
56	Te Ata Hou Trust		83%
57	Airways Training Centre		83%
58	Tectra Limited		83%
59	Porse ECE Training (NZ) Ltd		83%
60	Rangi Ruru Early Childhood College		83%
61	Media Design School Limited		82%
62	Wellington Nannies College Limited		82%
63	Academy New Zealand - Group		82%
64	Alpha Training and Development Centre		82%

		iviedian:	20%
45	ACTS Auckland City Training School		31%
46	New Zealand Institute of Fashion Tech		31%
47	Going Places		31%
48	Winters the School of Hairdressing		30%
49	Advanced Training Academy Limited		29%
50	Practical Education Institute Ltd		29%
51	Anamata		29%
52	Action Adventure		28%
53	Phlair International College		28%
55	Quality Education		28%
56	Excel Ministries Schl of Performing Arts		27%
57	Corporate Academy Group		27%
58	Agribusiness Training Limited		26%
59	Waikato Institute of Education		26%
60	EOS Computer Training Limited		26%
61	Directions Appearance Technology Trng		25%
61	IT Training Limited		25%
61	Metro Training Services Limited		25%
61	The New Zealand School of Radio		25%
65	Naturopathic College of N Z Ltd		25%
65	Polyethnic Institute of Studies		25%

		Median:	66%
44	Land Based Training Ltd		82%
44	NZ Inst of Electrolysis & Beauty Therapy		82%
47	Whitecliffe College of Arts and Design		82%
48	Queenstown Resort College		82%
49	Advanced Training Academy Limited		81%
50	Eastwest College of Intercultural Studie		81%
51	The Nanny Centre New Zealand Limited		81%
52	Academy New Zealand - Group		80%
53	ACE Training Limited		80%
54	Design and Arts College of New Zealand		80%
55	Lotus Holistic Centre		80%
56	New Zealand Radio Training School		79%
57	Ministry Training College of NZ		78%
58	National School of Aesthetics		78%
59	New Zealand School of Education Limited		78%
60	Phlair International College		78%
61	Ashton Warner Nanny Academy		78%
62	Agriculture New Zealand		78%
63	Tipu Ora Charitable Trust		77%
64	Gestalt Institute of NZ		76%
65	Hungry Creek Art And Crafts School		75%

How to read the graphs: 00% 00 Lorem ipsum Organisation Percentage

Disclaimer: The results in this report are generated from data submitted by Tertiary Education Organisations. While efforts have been made to verify the information, the Tertiary Education Commission does not attest to the accuracy or completeness of the results

Report Name: Gestalt Institute of NZ

Report Version: 3 Page Title: Comparative Educational Performance Date/Time Created: 03/09/2010 - 16:45



Gestalt Institute of NZ

Organisation Type: Private Training Establishment Year: 2009



This measure shows the proportion of courses in a given year that are successfully completed.



Completion of

This measure shows the proportion of students in a given year who complete a qualification.



Median: 71%

Student Progression to Higher Level Study

This measure shows the proportion of students in a given year who progress to study at a higher level after completing a qualification at levels 1 - 4.



Retained in Study

This measure shows the proportion of students in a given year that complete a qualification or re-enrol at the same tertiary education organisation in the following year.

	•				
	Med	dian: 74	%		
66	Ardmore Flying School Ltd	82	%	65	Sir George Seymour College
67	Techtorium NZ Institute of Info Tech	81	%	66	Rapu Ki Rua Institute
68	Samala Robinson Academy	81	%	67	Samala Robinson Academy
69	Horowhenua Learning Centre	81	%	68	Excel Ministries Schl of Performing Arts
70	Taruna College	81	%	69	Netcor Campus (NZ Education & Tourism)
71	Media Design School Limited	81	%	70	Eastbay Rural Ed Activities Prog (REAP)
72	Wellpark College of Natural Therapies	80	%	71	Advance Training Centres Limited
73	Corporate Academy Group	80	%	72	The New Zealand College of Massage
74	Tectra Limited	80	%	73	Hungry Creek Art And Crafts School
75	Pacific Training Institute	80	%	74	Ministry Training College of NZ
76	AMES Training & Resource Centre Limited	80	%	75	The College of Future Learning NZ
77	Agriculture New Zealand	79	%	76	Taruna College
78	DAS Training Solutions Limited	79	%	77	Training For You Ltd
79	Lotus Holistic Centre	79	%	78	New Zealand Tertiary College
80	AIS St Helens	79	%	79	Computer Power Institute
81	Hungry Creek Art And Crafts School	79	%	80	Natcoll Design Technology
82	Freelance Animation School Limited	79	%	81	New Zealand Institute of Fashion Tech
83	Laidlaw College	79	%	82	Travel Careers and Training Limited
84	Sues Unlimited	78	%	83	New Zealand Institute of Education 2007
85	New Zealand School of Education Limited	78	%	84	Hair to Train
86	Academy of Diving Trust	78	%	85	Agriculture New Zealand

		wicalari.	1 1 /0
65	Sir George Seymour College		82%
66	Rapu Ki Rua Institute		81%
67	Samala Robinson Academy		81%
68	Excel Ministries Schl of Performing Arts		80%
69	Netcor Campus (NZ Education & Tourism)		80%
70	Eastbay Rural Ed Activities Prog (REAP)		80%
71	Advance Training Centres Limited		80%
72	The New Zealand College of Massage		80%
73	Hungry Creek Art And Crafts School		80%
74	Ministry Training College of NZ		80%
75	The College of Future Learning NZ		79%
76	Taruna College		79%
77	Training For You Ltd		78%
78	New Zealand Tertiary College		78%
79	Computer Power Institute		78%
80	Natcoll Design Technology		77%
81	New Zealand Institute of Fashion Tech		77%
82	Travel Careers and Training Limited		77%
83	New Zealand Institute of Education 2007		76%
84	Hair to Train		76%
85	Agriculture New Zealand		76%

		wedian.	20%
67	Tectra Limited		24%
68	Quantum Learning NZ Ltd		23%
69	Aronui Technical Training Centre		22%
70	Northern Business College (Head Office)		22%
71	Raffles College of Design and Commerce		21%
72	The Hairdressing College		21%
73	Sir Edmund Hillary Outdoor Pursuits		21%
74	National College of Security Personnel		20%
74	Solomon Group		20%
74	The Hairdressing Academy Ltd		20%
78	Avonmore Tertiary Academy		19%
79	The Nanny Centre New Zealand Limited		19%
80	Electec National College of Technology		18%
80	Te Ata Hou Trust		18%
82	EDENZ Colleges Ltd		17%
83	Ashton Warner Nanny Academy		17%
83	Eastbay Rural Ed Activities Prog (REAP)		17%
85	RuralTec Ltd		16%
86	Mahurangi Technical Institute		16%
87	Stotts Cengage Education		16%
88	DAS Training Solutions Limited		16%

	0		
		Median:	66%
66	South Pacific College of Natural Therapy		75%
67	Alpha Training and Development Centre		75%
68	Porse ECE Training (NZ) Ltd		75%
69	Mr Barber Ltd		75%
70	WellCare Education Ltd		74%
71	NZ School of Food & Wine		74%
72	Canterbury College of Natural Medicine		74%
73	BEST Pacific Institute of Education		73%
74	Academy of Diving Trust		73%
75	NZ Graduate School of Education		72%
76	AIS St Helens		72%
77	Lifeway College		72%
78	Wellpark College of Natural Therapies		72%
79	Netcor Campus (NZ Education & Tourism)		72%
80	Headquarters Hairdressing Academy		71%
81	Vineyard College		71%
82	Northern Business College (Head Office)		71%
83	Mahurangi Technical Institute		71%
84	Carey Baptist College		71%
85	Turanga Ararau		70%
86	NZ College of Early Childhood Education		70%

How to read the graphs: 00% 00 Lorem ipsum Organisation Percentage

Disclaimer: The results in this report are generated from data submitted by Tertiary Education Organisations. While efforts have been made to verify the information, the Tertiary Education Commission does not attest to the accuracy or completeness of the results

Report Name: Gestalt Institute of NZ

Report Version: 3 Page Title: Comparative Educational Performance Date/Time Created: 03/09/2010 - 16:45



Gestalt Institute of NZ

Organisation Type: Private Training Establishment Year: 2009



This measure shows the proportion of courses in a given year that are successfully completed.



Completion of

This measure shows the proportion of students in a given year who complete a qualification.



Student Progression to Higher Level Study

This measure shows the proportion of students in a given year who progress to study at a higher level after completing a



Students Retained in Study

This measure shows the proportion of students in a given year that complete a qualification or re-enrol at the same tertiary following year.

	, , , ,						quali	fication at levels 1 - 4.			edu	ication organisation in the follo
	Med	lian: 74%		Me	edian:	71%			Median:	20%		
87	Anamata	78%	86	The Nanny Centre New Zealand Limited		75%	89	Vineyard College		16%	87	Aronui Technical Training Centre
88	Ministry Training College of NZ	78%	87	NZ School of Outdoor Studies Limited		75%	90	Adventure Education Limited		15%	88	Te Wananga Takiura
89	Rapu Ki Rua Institute	77%	88	New Zealand Management Academies Ltd		75%	91	Aromaflex International Aromatherapy Sch		14%	89	Rapu Ki Rua Institute
90	Hair to Train	77%	89	DAS Training Solutions Limited		75%	91	Crown Institute of Studies		14%	90	New Zealand Institute of Fashion
91	Lifeway College	77%	90	Aromaflex International Aromatherapy Sch		74%	91	Institute of Applied Learning Limited		14%	91	Taruna College
92	Premier Hairdressing College	77%	91	New Zealand College of Chinese Medicine		74%	94	The New Zealand College of Massage		14%	92	Northland Hairdressing Training
93	RuralTec Ltd	77%	92	South Pacific College of Natural Therapy		74%	95	Occupational Safety Management (NZ) Ltd		14%	93	The New Zealand College of Mas
94	NZ College of Early Childhood Education	77%	93	Premier Hairdressing College		73%	96	Horowhenua Learning Centre		14%	94	Bethlehem Tertiary Institute
95	Martin-Hautus Pacific Peoples Inst	76%	94	Vineyard College		73%	97	Headquarters Hairdressing Academy		13%	95	Hair to Train
96	Natcoll Design Technology	76%	95	Turanga Ararau		73%	97	NZ School of Food & Wine		13%	96	G and H Training Limited
97	Electec National College of Technology	76%	96	Auckland Hotel & Chefs Training School		72%	99	Tipu Ora Charitable Trust		13%	97	Freelance Animation School Lim
98	MSL Training Limited	76%	97	Aronui Technical Training Centre		72%	100	Lifeway College		13%	98	Cut Above Academy
99	ATC New Zealand	75%	98	Aperfield Montessori Trust		72%	100	Te Roopu a lwi o Te Arawa		13%	98	Solomon Group
100	Community Colleges New Zealand Ltd	75%	99	MSL Training Limited		71%	102	MSL Training Limited		12%	100	NZ School of Outdoor Studies Li
101	Aronui Technical Training Centre	74%	100	Electec National College of Technology		71%	103	Waikato Institute for Leisure & Sport		12%	101	New Zealand Institute of Educati
102	Agribusiness Training Limited	74%	101	Academy of Diving Trust		71%	104	New Zealand Institute of Education 2007		12%	102	Electec National College of Tech
103	Alphacrucis Limited	74%	102	Headquarters Hairdressing Academy		70%	105	Netcor Campus (NZ Education & Tourism)		11%	103	International Travel College of N
104	NZ Institute of Sport	74%	103	NZ Graduate School of Education		70%	106	Auckland Hotel & Chefs Training School		11%	104	New Zealand Career College Lin
105	The Learning Connexion Ltd	74%	104	NZ School of Food & Wine		70%	106	Wellington Nannies College Limited		11%	105	Fairview Educational Services Li
106	Raffles College of Design and Commerce	74%	105	Sues Unlimited		70%	108	Ag Challenge Ltd		11%	106	Laidlaw College
107	Palmerston North School of Design	74%	106	International Travel College of NZ		69%	109	Samala Robinson Academy		11%	107	ATC New Zealand

88	Te Wananga Takiura	70%
89	Rapu Ki Rua Institute	70%
90	New Zealand Institute of Fashion Tech	69%
91	Taruna College	69%
92	Northland Hairdressing Training School	68%
93	The New Zealand College of Massage	67%
94	Bethlehem Tertiary Institute	67%
95	Hair to Train	67%
96	G and H Training Limited	67%
97	Freelance Animation School Limited	67%
98	Cut Above Academy	67%
98	Solomon Group	67%
100	NZ School of Outdoor Studies Limited	66%
101	New Zealand Institute of Education 2007	66%
102	Electec National College of Technology	66%
103	International Travel College of NZ	66%
104	New Zealand Career College Limited	65%
105	Fairview Educational Services Limited	65%
106	Laidlaw College	65%
107	ATC New Zealand	65%

How to read the graphs: 00% 00 Lorem ipsum Organisation Percentage

Disclaimer: The results in this report are generated from data submitted by Tertiary Education Organisations. While efforts have been made to verify the information, the Tertiary Education Commission does not attest to the accuracy or completeness of the results

Report Name: Gestalt Institute of NZ

Date Effective: 1 September, 2010 Report Version: 3 Page Title: Comparative Educational Performance Date/Time Created: 03/09/2010 - 16:45



Gestalt Institute of NZ

Organisation Type: Private Training Establishment Year: 2009



This measure shows the proportion of courses in a given year



Completion of

This measure shows the proportion of students in a given year who complete a qualification.



Student Progression to Higher Level Study

This measure shows the proportion of students in a given year who progress to study at a higher level after completing a



Retained in Study

This measure shows the proportion of students in a given year that complete a qualification or re-enrol at the same tertiary

that	are successfully completed.		wno	complete a qualification.				progress to study at a higher level after completing a lification at levels 1 - 4.			complete a qualification or re-enrol at the same tertilication organisation in the following year.	ıry
	Median	74%			Median:	71%		Median:	20%		Media	n: 66%
108	The Nanny Centre New Zealand Limited	73%	107	IT Training Limited		69%	110	Air New Zealand Ltd (People Devt & Trng)	10%	108	Workforce Development Limited	65%
109	Waikato Centre for Herbal Medicine Ltd	73%	108	NZ Institute of Sport		69%	111	Elliott Hairdressing Training Centre	10%	110	Alphacrucis Limited	64%
110	Vineyard College	73%	109	Lotus Holistic Centre		68%	112	Wellington School of Beauty 2005 Ltd	10%	111	Auckland Hotel & Chefs Training School	64%
111	Headquarters Hairdressing Academy	73%	110	Queenstown Resort College		68%	113	Porse ECE Training (NZ) Ltd	10%	112	Te Ata Hou Trust	64%
112	Eastbay Rural Ed Activities Prog (REAP)	73%	112	Cut Above Academy		67%	114	ILP Education & Training Ltd	10%	113	Eastbay Rural Ed Activities Prog (REAP)	63%
113	Elite International	73%	113	Techtorium NZ Institute of Info Tech		67%	115	Computer Power Institute	9%	114	North Shore International Academy	63%
114	NZ Graduate School of Education	72%	114	Elite International		67%	116	New Zealand Radio Training School	9%	115	International College of Camille	63%
115	International Pacific College	72%	115	BEST Pacific Institute of Education		67%	117	Travel Careers and Training Limited	8%	116	NZ Institute of Sport	62%
116	Auckland Hotel & Chefs Training School	72%	116	Northland Hairdressing Training School		67%	118	North Shore International Academy	8%	117	DAS Training Solutions Limited	62%
117	Turanga Ararau	72%	116	Te Kura Motuhake O Te Ataarangi		67%	119	Mr Barber Ltd	8%	118	ACTS Auckland City Training School	62%
118	Education & Training Consultants	72%	118	Te Wananga Whare Tapere O Takitimu		67%	120	Ruben Blades Hairdressing Academy	7%	119	Servilles Academy of Hairdressing	62%
119	Target Education	72%	119	Maata Waka Enterprises		66%	121	G and H Training Limited	7%	120	Maata Waka Enterprises	62%
120	Ag Challenge Ltd	72%	120	New Zealand Welding School		66%	122	Taruna College	7%	121	Avonmore Tertiary Academy	61%
121	New Zealand Management Academies Ltd	72%	121	Quantum Learning NZ Ltd		66%	123	Ellipse Institute	7%	122	New Zealand Management Academies Ltd	61%
122	International College of Camille	71%	122	Alphacrucis Limited		65%	124	WellCare Education Ltd	6%	123	SAE Institute	61%
123	Wellington Catholic Education Centre	71%	123	Servilles Academy of Hairdressing		64%	125	Northland Hairdressing Training School	6%	124	Martin-Hautus Pacific Peoples Inst	61%
124	Te Wananga Whare Tapere O Takitimu	71%	124	Adventure Education Limited		63%	126	Premier Hairdressing College	6%	125	Education & Training Consultants	60%
125	SAE Institute	71%	125	Anamata		63%	127	Chubb New Zealand Limited	5%	126	Waikato Centre for Herbal Medicine Ltd	60%
126	New Zealand Career College Limited	71%	126	Pacific Training Institute		62%	128	Framework Solutions Ltd	5%	127	Premier Hairdressing College	60%
127	IT Training Limited	71%	127	SAE Institute		62%	129	New Zealand College of Chinese Medicine	5%	128	Ellipse Institute	60%
128	New Zealand Career College (2010) Ltd	71%	128	Canterbury College of Natural Medicine		62%	130	Community Colleges New Zealand Ltd	4%	129	Elite International	60%

How to read the graphs: 00% 00 Lorem ipsum Organisation Percentage

Disclaimer: The results in this report are generated from data submitted by Tertiary Education Organisations. While efforts have been made to verify the information, the Tertiary Education Commission does not attest to the accuracy or completeness of the results

Report Name: Gestalt Institute of NZ

Date Effective: 1 September, 2010 Report Version: 3 Page Title: Comparative Educational Performance

Date/Time Created: 03/09/2010 - 16:45



Gestalt Institute of NZ

Organisation Type: Private Training Establishment Year: 2009



This measure shows the proportion of courses in a given year that are successfully completed.



Completion of **Qualifications**

This measure shows the proportion of students in a given year who complete a qualification.



Student Progression to Higher Level Study

This measure shows the proportion of students in a given year who progress to study at a higher level after completing a qualification at levels 1 - 4.



This measure shows the proportion of students in a given year that complete a qualification or re-enrol at the same tertiary education organisation in the following year.

		Median:	74%			Median:	71%
129	Cut Above Academy		71%	129	Polyethnic Institute of Studies		61%
130	Tumahaurangi Trust		71%	130	G and H Training Limited		61%
131	G and H Training Limited		70%	131	National College of Security Personnel		61%
132	CPS Training		70%	132	Laidlaw College		61%
133	Northland Hairdressing Training School		69%	133	CPS Training		60%
134	Ecumenical Board of Theological Studies		69%	133	Palmerston North School of Design		60%
135	The College of Future Learning NZ		69%	135	Quality Education		59%
136	Netcor Campus (NZ Education & Tourism)		69%	136	North Shore International Academy		59%
137	National College of Security Personnel		68%	137	Avonmore Tertiary Academy		59%
138	Fairview Educational Services Limited		68%	138	Fairview Educational Services Limited		58%
139	School of Business Limited		68%	139	Going Places		58%
140	NZ School of Food & Wine		68%	140	AMS Group Training		58%
141	Quantum Learning NZ Ltd		68%	141	Bethlehem Tertiary Institute		57%
142	Maata Waka Enterprises		67%	142	ATC New Zealand		56%
143	International College of Auckland		67%	143	Waikato Institute of Education		55%
144	Trade Education		67%	144	EOS Computer Training Limited		55%
146	Te Kura Motuhake O Te Ataarangi		67%	145	Ag Challenge Ltd		55%
147	The Professional Bar & Restaurant School		66%	146	Waikato School of Hairdressing Limited		55%
148	Waikato Institute for Leisure & Sport		66%	147	Raffles College of Design and Commerce		54%
149	New Zealand Welding School		66%	148	Freelance Animation School Limited		52%
150	Workforce Development Limited		66%	149	Waikato Institute for Leisure & Sport		51%

	Median.	20%
131	Elite International	4%
132	AMS Group Training	3%
133	Alpha Training and Development Centre	0%
133	Blueprint Centre For Learning	0%
133	International College of Auckland	0%
133	International College of Camille	0%
133	Kyrewood Equestrian Centre	0%
133	Land Based Training Ltd	0%
133	National School of Aesthetics	0%
133	Nelson Technical Institute Ltd	0%
133	NZ Inst of Electrolysis & Beauty Therapy	0%
133	NZ School of Acupuncture & TCM	0%
133	NZ School of Outdoor Studies Limited	0%
133	Plant and Food Research	0%
133	School of Business Limited	0%
133	Success Maker Education Centre	0%
133	The College of Future Learning NZ	0%
133	The NZ School of Travel & Tourism	0%
133	Trade Education	0%
133	Tumahaurangi Trust	0%

			Median:	66%
13	30	Airways Training Centre		59%
13	31	Nelson Technical Institute Ltd		59%
13	32	Tectra Limited		59%
13	33	Te Whare Wananga O Te Pihopatanga		59%
13	34	IT Training Limited		58%
13	35	Waikato Institute of Education		57%
13	36	Training For You Ltd		57%
13	37	Waikato Institute for Leisure & Sport		57%
13	38	Waikato School of Hairdressing Limited		57%
13	39	Sues Unlimited		57%
14	40	Anamata		56%
14	41	Good Shepherd College - Te Hepara Pai		56%
14	42	New Zealand Welding School		56%
14	43	Bay of Plenty College of Homeopathy		55%
14	44	Community Colleges New Zealand Ltd		55%
14	45	AMS Group Training		55%
14	46	Pacific Training Institute		55%
14	47	National College of Security Personnel		53%
14	48	Agribusiness Training Limited		52%
14	49	Metro Training Services Limited		52%
15	50	Te Wananga Whare Tapere O Takitimu		51%

	How to read the grap	ohs:
00	Lorem ipsum	00%
	Organisation	Percentage

Disclaimer: The results in this report are generated from data submitted by Tertiary Education Organisations. While efforts have been made to verify the information, the Tertiary Education Commission does not attest to the accuracy or completeness of the results.

Report Name: Gestalt Institute of NZ

Report Version: 3 Page Title: Comparative Educational Performance Date/Time Created: 03/09/2010 - 16:45



Gestalt Institute of NZ

Organisation Type: Private Training Establishment Year: 2009



This measure shows the proportion of courses in a given year that are successfully completed.

Servilles Academy of Hairdressing

Nelson Technical Institute Ltd

Adventure Education Limited

EOS Computer Training Limited

New Zealand Skydiving School Ltd

Patrick's Hairdressing Training School

Waikato School of Hairdressing Limited

The NZ School of Travel & Tourism

BEST Pacific Institute of Education

International Travel College of NZ

170 Auckland College of Classical Homeopathy

171 Aromaflex International Aromatherapy Sch

Success Maker Education Centre

Waikato Institute of Education

Quality Education

Training For You Ltd

165 Avonmore Tertiary Academy

AMS Group Training

Action Adventure

The Hairdressing College

154 Going Places

155

157

161

168



62%

62%

60%

60%

60%

59%

Completion of **Qualifications**

This measure shows the proportion of students in a given year who complete a qualification.

~

Student Progression to Higher Level Study

This measure shows the proportion of students in a given year who progress to study at a higher level after completing a qualification at levels 1 - 4.



Students Retained in Study

This measure shows the proportion of students in a given year that complete a qualification or re-enrol at the same tertiary education organisation in the following year.

51% 65% Workforce Development Limited 64% New Zealand Skydiving School Ltd 50% 64% Wellington Catholic Education Centre 50% 64% Patrick's Hairdressing Training School 50% 64% Martin-Hautus Pacific Peoples Inst 49% 64% Ruben Blades Hairdressing Academy 48% 64% Gestalt Institute of NZ 46% Advanced Training Academy Limited 63% 46% 63% Royal Business College 45% 45% 63% Te Roopu a lwi o Te Arawa 62% School of Business Limited 45% 44% 62% Metro Training Services Limited 62% Good Shepherd College - Te Hepara Pai 43% 62% Chubb New Zealand Limited 42% 62% The Hairdressing Academy Ltd 42%

Wellpark College of Natural Therapies

The Professional Bar & Restaurant School

Winters the School of Hairdressing

Success Maker Education Centre

Te Wananga Takiura

NZ Training Centre

Median: 20%

edu	cation organisation in the following year.		
	Medi	an:	66%
151	Palmerston North School of Design		50%
152	The Learning Connexion Ltd		50%
153	Polyethnic Institute of Studies		48%
154	Action Adventure		48%
155	Advance Training Centres Limited		46%
156	Crown Institute of Studies		46%
157	Royal Business College		44%
157	Te Roopu a lwi o Te Arawa		44%
159	Raffles College of Design and Commerce		44%
160	Chubb New Zealand Limited		43%
161	Going Places		43%
162	Aperfield Montessori Trust		43%
162	The Hairdressing Academy Ltd		43%
164	Ag Challenge Ltd		43%
165	Mara Marketing Ltd		43%
166	Techtorium NZ Institute of Info Tech		42%
167	Tumahaurangi Trust		42%
168	Quality Education		41%
169	MSL Training Limited		41%
170	Quantum Learning NZ Ltd		40%
171	Adventure Education Limited		40%

How to read the graphs:

00 Lorem ipsum 00%

Organisation Percentage

40%

40%

39%

39%

39%

38%

Disclaimer: The results in this report are generated from data submitted by Tertiary Education Organisations. While efforts have been made to verify the information, the Tertiary Education Commission does not attest to the accuracy or completeness of the results

Report Name: Gestalt Institute of NZ

Date Effective: 1 September, 2010

Report Version: 3 Page Title: Comparative Educational Performance Date/Time Created: 03/09/2010 - 16:45



Gestalt Institute of NZ

Organisation Type: Private Training Establishment Year: 2009



This measure shows the proportion of courses in a given year that are successfully completed

172 Naturopathic College of N Z Ltd

176 Polyethnic Institute of Studies

173 Trinity Methodist Theological College

174 The New Zealand College of Massage

175 Ruben Blades Hairdressing Academy

178 Elliott Hairdressing Training Centre

Computer Power Institute

Royal Business College

Gestalt Institute of NZ

Te Roopu a lwi o Te Arawa

Plant and Food Research

Framework Solutions Ltd

Learning Post Limited

191 ILP Education & Training Ltd

192 Crown Institute of Studies

The Hairdressing Academy Ltd

182

185

189

Metro Training Services Limited

Winters the School of Hairdressind

Te Whare Wananga O Te Pihopatanga

Practical Education Institute Ltd

Bay of Plenty College of Homeopathy



47%

43%

42%

42%

39%

Completion of Qualifications

This measure shows the proportion of students in a given year who complete a qualification.



Median: 71%

Student Progression to Higher Level Study

This measure shows the proportion of students in a given year who progress to study at a higher level after completing a qualification at levels 1 - 4.



Students **Retained in Study**

This measure shows the proportion of students in a given year that complete a qualification or re-enrol at the same tertiary education organisation in the following year

Naturopathic College of N Z Ltd 38% 57% Mara Marketing Ltd 56% 37% 37% 55% Bay of Plenty College of Homeopathy 55% Tumahaurangi Trust 35% 55% Framework Solutions Ltd 35% 54% Plant and Food Research 33% 54% Stotts Cengage Education 33% 53% Crown Institute of Studies 32% 53% ILP Education & Training Ltd 31% Practical Education Institute Ltd 52% 29% 52% Sir Edmund Hillary Outdoor Pursuits 26% 49% 182 Target Education 25% 49% The NZ School of Travel & Tourism 25% 48% New Zealand College of Chiropractic 22% 48% Ellipse Institute 21% 47% Ecumenical Board of Theological Studies 19%

Institute of Applied Learning Limited

Education & Training Consultants

Whitireia Performing Arts Company

Auckland College of Classical Homeopathy

Learning Post Limited

eau	cation organisation in the following year.		
		Median:	66%
172	Aromaflex International Aromatherapy Sch		40%
173	Wellington Catholic Education Centre		39%
174	Winters the School of Hairdressing		38%
175	Institute of Applied Learning Limited		36%
176	ILP Education & Training Ltd		35%
177	Ecumenical Board of Theological Studies		35%
179	Naturopathic College of N Z Ltd		33%
180	Ruben Blades Hairdressing Academy		33%
181	The Professional Bar & Restaurant School		33%
182	Pathways College of Bible & Mission		32%
183	EOS Computer Training Limited		31%
184	Patrick's Hairdressing Training School		30%
185	Stotts Cengage Education		29%
186	The College of Future Learning NZ		25%
187	Practical Education Institute Ltd		25%
188	Success Maker Education Centre		23%
189	Framework Solutions Ltd		21%
190	Auckland College of Classical Homeopathy		20%
191	Directions Appearance Technology Trng		20%
192	Target Education		20%
193	Occupational Safety Management (NZ) Ltd		19%

How to read the graphs: 00% 00 Lorem ipsum Organisation Percentage

18%

17%

17%

15%

14%

Disclaimer: The results in this report are generated from data submitted by Tertiary Education Organisations. While efforts have been made to verify the information, the Tertiary Education Commission does not attest to the accuracy or completeness of the results

Report Name: Gestalt Institute of NZ

Date Effective: 1 September, 2010 Report Version: 3 Page Title: Comparative Educational Performance Date/Time Created: 03/09/2010 - 16:45



Gestalt Institute of NZ

Organisation Type: Private Training Establishment Year: 2009



This measure shows the proportion of courses in a given year that are successfully completed.

		Median:	74%
193	Stotts Cengage Education		33%
194	Chubb New Zealand Limited		33%
195	Institute of Applied Learning Limited		31%
196	Advanced Training Academy Limited		26%
197	Mara Marketing Ltd		21%
199	Directions Appearance Technology Trng		0%



Completion of **Q**ualifications

This measure shows the proportion of students in a given year who complete a qualification.

	Median:	71%
192	International College of Auckland	10%
193	Te Whare Wananga O Te Pihopatanga	3%
194	Directions Appearance Technology Trng	0%
194	New Zealand Career College (2010) Ltd	0%
194	Occupational Safety Management (NZ) Ltd	0%
194	Tipu Ora Charitable Trust	0%



This measure shows the proportion of students in a given year who progress to study at a higher level after completing a qualification at levels 1 - 4.



This measure shows the proportion of students in a given year that complete a qualification or re-enrol at the same tertiary education organisation in the following year.

	Median:	66%
195	Learning Post Limited	17%
196	The NZ School of Travel & Tourism	17%
197	International College of Auckland	17%
198	Plant and Food Research	13%
199	Beauty Therapy College of New Zealand	0%
199	ITTI Limited	0%
199	New Zealand Career College 2008 Ltd	0%
199	New Zealand Institute of Education	0%
199	NZ College of Early Childhood Education	0%
199	School of Business Limited	0%

How to read the graphs: 00% 00 Lorem ipsum Organisation Percentage

Disclaimer: The results in this report are generated from data submitted by Tertiary Education Organisations. While efforts have been made to verify the information, the Tertiary Education Commission does not attest to the accuracy or completeness of the results

Report Name: Gestalt Institute of NZ Date Effective: 1 September, 2010 Report Version: 3 Date/Time Created: 03/09/2010 - 16:45

Page Title: Comparative Educational Performance