

Tertiary Education Commission Te Amorangi Mātauranga Matua

All Private Training Establishments

Year: 2009



Successful Completion of **Courses**

| Level 1-2 | * % |
|-----------|-----|
| Level 3-4 | 69% |
| Level 5-6 | 73% |
| Level 7-8 | 84% |

nformation not available at this level

This measure shows the proportion of courses in a given year that are successfully completed.

About Private Training Establishments

Completion of Qualifications

| Level 1-2 | * % |
|---------------------|-----------------------|
| Level 3-4 | 65% |
| Level 5-6 | 69% |
| Level 7-8 | 91% |
| Level 9-10 | 95% |
| *Information not av | ailable at this level |

This measure shows the proportion of students in a given year who complete a qualification.

| Student Progression to Higher Level Study | | |
|--|-------------------|--|
| Level 1 Level 2 Level 3 | * % * % 30% | |
| Level 4 | 21% | |

*Information not available at this level

This measure shows the proportion of students in a given year who progress to study at a higher level after completing a qualification at levels 1-4.

| Students Retained | in Study |
|-----------------------------|---------------|
| Level 1-2 | * % |
| Level 3-4 | 52% |
| Level 5-6 | 68% |
| Level 7-8 | 73% |
| Level 9-10 | 73% |
| *Information not available | at this level |

This measure shows the proportion of students in a given year who complete a qualification or re-enrol at the same tertiary education organisation in the following year.

| | ì |
|---|---|
| The TEC funds 199 individual Private Training Establishments | |
| through its Student Achievement Component fund. These | |
| organisations range in size from those receiving funding for fewer | |
| than 20 to those receiving funding for over 1,500 equivalent | |
| full-time student places. The details in this document are only about | |
| Student Achievement Component funded provision. | |
| | |

In many cases, Private Training Establishments also receive other TEC or Government funding. This, along with the differences in size means that meaningful comparison between Private Training Establishments can be difficult.

The type of students at a specific Private Training Establishment will influence its performance as well as the quality of the provision. For example, part-time and extra-mural students often have work or family commitments and cannot devote as much time and energy to their studies. They may also have different study goals.

Government expectations of Private Training Establishments

The Government expects Private Training Establishments to:

- Enable students to complete high-quality qualifications that lead to employment or higher-level education
- Deliver tailored learning opportunities, such as marae and iwibased provision and Pasifika learning environments
- Provide specialised qualifications and training

Tertiary Education Strategy

The Tertiary Education Strategy calls for better performance from the tertiary education sector as well as raising achievement for all learners under 25, and for Māori and Pacific learners.

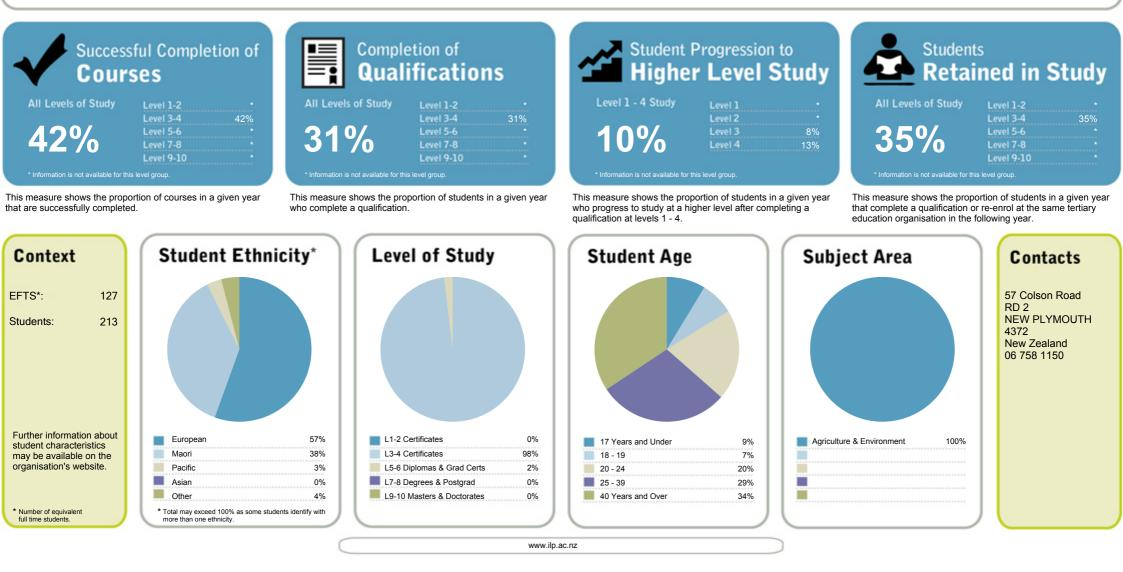
| Context | | | | | |
|---|--------|----------------|--------|--|--|
| Number of students in | total: | | 47,715 | | |
| Number of equivalent time student places: | | 27,878 | | | |
| Student ethnicity* | | Level of study | | | |
| European | 52% | Level 1-2 | 0% | | |
| Māori | 26% | Level 3-4 | 58% | | |
| Pacific | 17% | Level 5-6 | 28% | | |
| Asian | 11% | Level 7-8 | 11% | | |
| Other | 4% | Level 9-10 | 1% | | |

*Total may exceed 100% as some students identify with more than one ethnicity.



ILP Education & Training Ltd

Organisation Type: Private Training Establishment Year: 2009



Disclaimer: The results in this report are generated from data submitted by Tertiary Education Organisations. While efforts have been made to verify the information, the Tertiary Education Commission does not attest to the accuracy or completeness of the results.

Report Name: ILP Education & Training Ltd Report Version: 3



www.tec.govt.nz

ILP Education & Training Ltd

Successful Completion of ourses

Median: 74%

This measure shows the proportion of courses in a given year that are successfully completed.

| | Wedia | 1. 7470 | | |
|----|--|---------|----|---|
| 1 | EDENZ Colleges Ltd | 100% | 1 | A |
| 1 | Manaakitanga Aotearoa Charitable Trust | 100% | 1 | A |
| 5 | South Pacific Bible College | 99% | 1 | A |
| 6 | Land Based Training Ltd | 98% | 1 | A |
| 7 | Tipu Ora Charitable Trust | 98% | 1 | A |
| 8 | College of Law New Zealand Limited | 98% | 1 | С |
| 9 | Eastwest College of Intercultural Studie | 97% | 1 | E |
| 10 | Peter Minturn Goldsmith School Limited | 97% | 1 | Н |
| 11 | New Zealand College of Chiropractic | 97% | 1 | L |
| 12 | NZ Training Centre | 97% | 1 | N |
| 13 | NZ School of Outdoor Studies Limited | 96% | 1 | Ν |
| 14 | The New Zealand Film & Television School | 95% | 1 | Ν |
| 15 | Occupational Safety Management (NZ) Ltd | 95% | 1 | Ρ |
| 16 | South Seas Film and Television School | 94% | 1 | S |
| 17 | Rangi Ruru Early Childhood College | 93% | 1 | Т |
| 18 | Blueprint Centre For Learning | 93% | 1 | т |
| 19 | Air New Zealand Ltd (People Devt & Trng) | 92% | 1 | Т |
| 20 | Mr Barber Ltd | 92% | 1 | т |
| 21 | NZ Inst of Electrolysis & Beauty Therapy | 92% | 1 | V |
| 22 | ACTS Auckland City Training School | 92% | 21 | A |
| 23 | Good Shepherd College - Te Hepara Pai | 92% | 22 | Ρ |



This measure shows the proportion of students in a given year

Median: 71%

Completion of

| 1 | Action Adventure | 100% |
|----|--|------|
| 1 | Agribusiness Training Limited | 100% |
| 1 | Air New Zealand Ltd (People Devt & Trng) | 100% |
| 1 | AMES Training & Resource Centre Limited | 100% |
| 1 | Ardmore Flying School Ltd | 100% |
| 1 | Carey Baptist College | 100% |
| 1 | EDENZ Colleges Ltd | 100% |
| 1 | Horowhenua Learning Centre | 100% |
| 1 | Land Based Training Ltd | 100% |
| 1 | Mahurangi Technical Institute | 100% |
| 1 | NZ College of Early Childhood Education | 100% |
| 1 | NZ School of Acupuncture & TCM | 100% |
| 1 | Pacific Intl Hotel Mgmt School | 100% |
| 1 | South Pacific Bible College | 100% |
| 1 | Taranaki Educare Training Trust | 100% |
| 1 | The Learning Connexion Ltd | 100% |
| 1 | Trade Education | 100% |
| 1 | Trinity Methodist Theological College | 100% |
| 1 | Whitecliffe College of Arts and Design | 100% |
| 21 | AIS St Helens | 99% |
| 22 | Pathways College of Bible & Mission | 99% |

Organisation Type: Private Training Establishment

Median: 20%

Year: 2009



This measure shows the proportion of students in a given year who progress to study at a higher level after completing a qualification at levels 1 - 4.

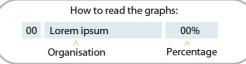
| | Pacific Training Institute | 100% | |
|----|---|------|--|
| | Peter Minturn Goldsmith School Limited | 100% | |
| 3 | AMES Training & Resource Centre Limited | 85% | |
| 4 | Manaakitanga Aotearoa Charitable Trust | 83% | |
| Ę | Hungry Creek Art And Crafts School | 73% | |
| 6 | Natcoll Design Technology | 71% | |
| 7 | Whitecliffe College of Arts and Design | 69% | |
| 8 | B Hair to Train | 67% | |
| 8 | Palmerston North School of Design | 67% | |
| 10 | Alphacrucis Limited | 66% | |
| 11 | New Zealand Tertiary College | 65% | |
| 12 | Learning Post Limited | 62% | |
| 13 | Martin-Hautus Pacific Peoples Inst | 60% | |
| 14 | Taranaki Educare Training Trust | 57% | |
| 15 | 5 Te Wananga Takiura | 56% | |
| 16 | International Travel College of NZ | 53% | |
| 17 | Sir George Seymour College | 50% | |
| 18 | AIS St Helens | 50% | |
| 18 | Laidlaw College | 50% | |
| 18 | Te Kura Motuhake O Te Ataarangi | 50% | |
| 2′ | Fairview Educational Services Limited | 47% | |
| | | | |



This measure shows the proportion of students in a given year that complete a qualification or re-enrol at the same tertiary education organisation in the following year.

Median: 66%

| % | 1 | Manaakitanga Aotearoa Charitable Trust | 100% |
|---|----|--|------|
| % | 1 | RuralTec Ltd | 100% |
| % | 1 | Taranaki Educare Training Trust | 100% |
| % | 5 | Trade Education | 97% |
| % | 6 | The New Zealand Film & Television School | 96% |
| % | 7 | Elliott Hairdressing Training Centre | 96% |
| % | 8 | Peter Minturn Goldsmith School Limited | 95% |
| % | 9 | Air New Zealand Ltd (People Devt & Trng) | 94% |
| % | 10 | EDENZ Colleges Ltd | 94% |
| % | 11 | Faith Bible College | 93% |
| % | 12 | Excel Ministries Schl of Performing Arts | 92% |
| % | 13 | South Pacific Bible College | 92% |
| % | 14 | The New Zealand School of Radio | 91% |
| % | 15 | South Seas Film and Television School | 91% |
| % | 16 | Wellington School of Beauty 2005 Ltd | 90% |
| % | 17 | New Zealand College of Chiropractic | 90% |
| % | 18 | Computer Power Institute | 89% |
| % | 19 | Te Kura Motuhake O Te Ataarangi | 88% |
| % | 20 | Sir Edmund Hillary Outdoor Pursuits | 88% |
| % | 21 | Blueprint Centre For Learning | 87% |
| % | 22 | College of Law New Zealand Limited | 87% |
| | | | |



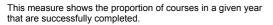


www.tec.govt.nz

ILP Education & Training Ltd

Median: 74%

Successful Completion of nurses



| | Median: | 74% | | |
|----|---|-----|----|-------|
| 24 | New Zealand College of Chinese Medicine | 91% | 23 | Mar |
| 25 | Pacific Intl Hotel Mgmt School | 91% | 24 | Mr E |
| 26 | New Zealand Institute of Education 2007 | 91% | 25 | The |
| 27 | Te Ata Hou Trust | 90% | 26 | NZ |
| 28 | Kyrewood Equestrian Centre | 90% | 27 | Rura |
| 29 | Sir Edmund Hillary Outdoor Pursuits | 90% | 28 | Nels |
| 30 | Carey Baptist College | 90% | 29 | New |
| 31 | Advance Training Centres Limited | 90% | 30 | Des |
| 32 | Travel Careers and Training Limited | 89% | 31 | Cor |
| 33 | Alpha Training and Development Centre | 89% | 32 | Blue |
| 34 | Mahurangi Technical Institute | 89% | 33 | Life |
| 35 | Airways Training Centre | 88% | 34 | Kyre |
| 36 | ACE Training Limited | 88% | 35 | Eas |
| 37 | Ellipse Institute | 88% | 36 | ACT |
| 38 | WellCare Education Ltd | 88% | 37 | New |
| 39 | The New Zealand School of Radio | 88% | 38 | Phla |
| 40 | New Zealand Tertiary College | 87% | 39 | Sou |
| 41 | Design and Arts College of New Zealand | 87% | 40 | Inte |
| 42 | Sir George Seymour College | 87% | 41 | Wel |
| 43 | Whitecliffe College of Arts and Design | 86% | 42 | Fait |
| 44 | National School of Aesthetics | 86% | 43 | Ellic |



Completion of Qualifications

This measure shows the proportion of students in a given year who complete a qualification.

| | | wiculari. | / 1 /0 |
|----|--|-----------|--------|
| 23 | Manaakitanga Aotearoa Charitable Trust | | 98% |
| 24 | Mr Barber Ltd | | 98% |
| 25 | The New Zealand Film & Television School | | 98% |
| 26 | NZ Inst of Electrolysis & Beauty Therapy | | 96% |
| 27 | RuralTec Ltd | | 95% |
| 28 | Nelson Technical Institute Ltd | | 94% |
| 29 | New Zealand School of Education Limited | | 94% |
| 30 | Design and Arts College of New Zealand | | 94% |
| 31 | Corporate Academy Group | | 93% |
| 32 | Blueprint Centre For Learning | | 93% |
| 33 | Lifeway College | | 93% |
| 34 | Kyrewood Equestrian Centre | | 93% |
| 35 | Eastwest College of Intercultural Studie | | 92% |
| 36 | ACTS Auckland City Training School | | 92% |
| 37 | New Zealand Radio Training School | | 92% |
| 38 | Phlair International College | | 91% |
| 39 | South Seas Film and Television School | | 91% |
| 40 | International Pacific College | | 90% |
| 41 | WellCare Education Ltd | | 89% |
| 42 | Faith Bible College | | 89% |
| 43 | Elliott Hairdressing Training Centre | | 89% |
| | | | |

Organisation Type: Private Training Establishment

Year: 2009



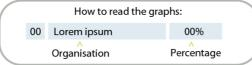
This measure shows the proportion of students in a given year who progress to study at a higher level after completing a qualification at levels 1 - 4.

| 22 | Design and Arts College of New Zealand | 44% | 23 | Pad |
|----|--|-----|----|------|
| 24 | ATC New Zealand | 42% | 25 | Sir |
| 25 | Rapu Ki Rua Institute | 42% | 26 | Cor |
| 26 | Academy of Diving Trust | 42% | 27 | The |
| 27 | Ministry Training College of NZ | 41% | 28 | AM |
| 28 | BEST Pacific Institute of Education | 40% | 29 | Sar |
| 29 | Mara Marketing Ltd | 40% | 30 | We |
| 30 | New Zealand Welding School | 39% | 31 | Nev |
| 31 | Servilles Academy of Hairdressing | 39% | 32 | Rar |
| 32 | NZ Institute of Sport | 38% | 33 | Nat |
| 33 | Agriculture New Zealand | 38% | 34 | Tra |
| 34 | Cut Above Academy | 36% | 35 | Nev |
| 35 | Turanga Ararau | 34% | 36 | Ard |
| 36 | New Zealand Management Academies Ltd | 34% | 36 | Nev |
| 37 | Workforce Development Limited | 34% | 38 | NZ |
| 38 | Advance Training Centres Limited | 33% | 39 | Inte |
| 38 | Education & Training Consultants | 33% | 39 | NZ |
| 38 | The Professional Bar & Restaurant School | 33% | 41 | Me |
| 42 | Academy New Zealand - Group | 33% | 42 | CP |
| 43 | Waikato School of Hairdressing Limited | 32% | 43 | Hor |
| 44 | Training For You Ltd | 31% | 44 | Kyr |
| | | | | |



This measure shows the proportion of students in a given year that complete a qualification or re-enrol at the same tertiary education organisation in the following year.

| Median: | 20% | | | Median: | 66% |
|---------|-----|----|---|---------|-----|
| | 44% | 23 | Pacific Intl Hotel Mgmt School | | 86% |
| | 42% | 25 | Sir George Seymour College | | 86% |
| | 42% | 26 | Corporate Academy Group | | 86% |
| | 42% | 27 | The Hairdressing College | | 85% |
| | 41% | 28 | AMES Training & Resource Centre Limited | | 85% |
| | 40% | 29 | Samala Robinson Academy | | 85% |
| | 40% | 30 | Wellington Nannies College Limited | | 85% |
| | 39% | 31 | New Zealand College of Chinese Medicine | | 85% |
| | 39% | 32 | Rangi Ruru Early Childhood College | | 85% |
| | 38% | 33 | Natcoll Design Technology | | 84% |
| | 38% | 34 | Travel Careers and Training Limited | | 84% |
| | 36% | 35 | New Zealand Tertiary College | | 84% |
| | 34% | 36 | Ardmore Flying School Ltd | | 84% |
| | 34% | 36 | New Zealand Skydiving School Ltd | | 84% |
| | 34% | 38 | NZ School of Acupuncture & TCM | | 84% |
| | 33% | 39 | International Pacific College | | 83% |
| | 33% | 39 | NZ Training Centre | | 83% |
| | 33% | 41 | Media Design School Limited | | 83% |
| | 33% | 42 | CPS Training | | 83% |
| | 32% | 43 | Horowhenua Learning Centre | | 82% |
| | 31% | 44 | Kyrewood Equestrian Centre | | 82% |



Median: 71%



www.tec.govt.nz

ILP Education & Training Ltd

Median: 74%

Successful Completion of Courses

This measure shows the proportion of courses in a given year that are successfully completed.

| | Mediar | 1: 74% | | |
|----|--|--------|----|-------|
| 45 | Whitireia Performing Arts Company | 86% | 44 | Inter |
| 46 | New Zealand Radio Training School | 86% | 45 | Pete |
| 47 | Porse ECE Training (NZ) Ltd | 86% | 45 | The |
| 48 | Solomon Group | 86% | 47 | New |
| 49 | Excel Ministries Schl of Performing Arts | 86% | 48 | The |
| 50 | North Shore International Academy | 85% | 49 | Colle |
| 51 | Queenstown Resort College | 85% | 50 | Natio |
| 52 | Bethlehem Tertiary Institute | 85% | 51 | Wail |
| 53 | NZ School of Acupuncture & TCM | 85% | 52 | Solo |
| 54 | South Pacific College of Natural Therapy | 85% | 53 | Com |
| 55 | Wellington Nannies College Limited | 84% | 54 | ACE |
| 56 | New Zealand Institute of Fashion Tech | 84% | 55 | Asht |
| 57 | Faith Bible College | 83% | 56 | Te A |
| 58 | Pathways College of Bible & Mission | 83% | 57 | Airw |
| 59 | Taranaki Educare Training Trust | 83% | 58 | Tect |
| 60 | Phlair International College | 82% | 59 | Pors |
| 61 | Ashton Warner Nanny Academy | 82% | 60 | Rang |
| 62 | Te Wananga Takiura | 82% | 61 | Med |
| 63 | Academy New Zealand - Group | 82% | 62 | Well |
| 64 | Aperfield Montessori Trust | 82% | 63 | Acad |
| 65 | Canterbury College of Natural Medicine | 82% | 64 | Alph |
| | | | | |



Completion of **Qualifications**

This measure shows the proportion of students in a given year who complete a qualification.

| | | weulan. | / 1 /0 | |
|----|--|---------|--------|--|
| 44 | International College of Camille | | 89% | |
| 45 | Peter Minturn Goldsmith School Limited | | 88% | |
| 45 | The New Zealand School of Radio | | 88% | |
| 47 | New Zealand Career College Limited | | 87% | |
| 48 | The Hairdressing College | | 87% | |
| 49 | College of Law New Zealand Limited | | 86% | |
| 50 | National School of Aesthetics | | 86% | |
| 51 | Waikato Centre for Herbal Medicine Ltd | | 86% | |
| 52 | Solomon Group | | 86% | |
| 53 | Community Colleges New Zealand Ltd | | 85% | |
| 54 | ACE Training Limited | | 85% | |
| 55 | Ashton Warner Nanny Academy | | 84% | |
| 56 | Te Ata Hou Trust | | 83% | |
| 57 | Airways Training Centre | | 83% | |
| 58 | Tectra Limited | | 83% | |
| 59 | Porse ECE Training (NZ) Ltd | | 83% | |
| 60 | Rangi Ruru Early Childhood College | | 83% | |
| 61 | Media Design School Limited | | 82% | |
| 62 | Wellington Nannies College Limited | | 82% | |
| 63 | Academy New Zealand - Group | | 82% | |
| 64 | Alpha Training and Development Centre | | 82% | |
| | | | | |

Organisation Type: Private Training Establishment

Year: 2009



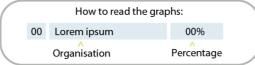
This measure shows the proportion of students in a given year who progress to study at a higher level after completing a qualification at levels 1 - 4.

| | | | | |
|----|--|------|----|----------|
| 45 | ACTS Auckland City Training School | 31% | 44 | Land B |
| 46 | New Zealand Institute of Fashion Tech | 31% | 44 | NZ Inst |
| 47 | Going Places | 31% | 47 | Whitecl |
| 48 | Winters the School of Hairdressing | 30% | 48 | Queens |
| 49 | Advanced Training Academy Limited | 29% | 49 | Advanc |
| 50 | Practical Education Institute Ltd | 29% | 50 | Eastwe |
| 51 | Anamata | 29% | 51 | The Na |
| 52 | Action Adventure | 28% | 52 | Acaden |
| 53 | Phlair International College | 28% | 53 | ACE Tr |
| 55 | Quality Education | 28% | 54 | Design |
| 56 | Excel Ministries Schl of Performing Arts | 27% | 55 | Lotus H |
| 57 | Corporate Academy Group | 27% | 56 | New Ze |
| 58 | Agribusiness Training Limited | 26% | 57 | Ministry |
| 59 | Waikato Institute of Education | 26% | 58 | Nationa |
| 60 | EOS Computer Training Limited | 26% | 59 | New Ze |
| 61 | Directions Appearance Technology Trng | 25% | 60 | Phlair I |
| 61 | IT Training Limited | 25% | 61 | Ashton |
| 61 | Metro Training Services Limited | 25% | 62 | Agricult |
| 61 | The New Zealand School of Radio | 25% | 63 | Tipu Or |
| 65 | Naturopathic College of N Z Ltd | 25% | 64 | Gestalt |
| 65 | Polyethnic Institute of Studies | 25% | 65 | Hungry |
| | | | | |



This measure shows the proportion of students in a given year that complete a qualification or re-enrol at the same tertiary education organisation in the following year.

| Median: | 20% | | | Median: | 66% |
|---------|-----|----|--|---------|-----|
| | 31% | 44 | Land Based Training Ltd | | 82% |
| | 31% | 44 | NZ Inst of Electrolysis & Beauty Therapy | | 82% |
| | 31% | 47 | Whitecliffe College of Arts and Design | | 82% |
| | 30% | 48 | Queenstown Resort College | | 82% |
| | 29% | 49 | Advanced Training Academy Limited | | 81% |
| | 29% | 50 | Eastwest College of Intercultural Studie | | 81% |
| | 29% | 51 | The Nanny Centre New Zealand Limited | | 81% |
| | 28% | 52 | Academy New Zealand - Group | | 80% |
| | 28% | 53 | ACE Training Limited | | 80% |
| | 28% | 54 | Design and Arts College of New Zealand | | 80% |
| | 27% | 55 | Lotus Holistic Centre | | 80% |
| | 27% | 56 | New Zealand Radio Training School | | 79% |
| | 26% | 57 | Ministry Training College of NZ | | 78% |
| | 26% | 58 | National School of Aesthetics | | 78% |
| | 26% | 59 | New Zealand School of Education Limited | | 78% |
| | 25% | 60 | Phlair International College | | 78% |
| | 25% | 61 | Ashton Warner Nanny Academy | | 78% |
| | 25% | 62 | Agriculture New Zealand | | 78% |
| | 25% | 63 | Tipu Ora Charitable Trust | | 77% |
| | 25% | 64 | Gestalt Institute of NZ | | 76% |
| | 25% | 65 | Hungry Creek Art And Crafts School | | 75% |



Median: 71%



www.tec.govt.nz

ILP Education & Training Ltd

Successful Completion of ourses

This measure shows the proportion of courses in a given year that are successfully completed.

| | | Median: | 74% | | |
|----|---|---------|-----|----|----|
| 66 | Ardmore Flying School Ltd | | 82% | 65 | Si |
| 67 | Techtorium NZ Institute of Info Tech | | 81% | 66 | Ra |
| 68 | Samala Robinson Academy | | 81% | 67 | Sa |
| 69 | Horowhenua Learning Centre | | 81% | 68 | E |
| 70 | Taruna College | | 81% | 69 | Ne |
| 71 | Media Design School Limited | | 81% | 70 | Ea |
| 72 | Wellpark College of Natural Therapies | | 80% | 71 | Ad |
| 73 | Corporate Academy Group | | 80% | 72 | T۲ |
| 74 | Tectra Limited | | 80% | 73 | Н |
| 75 | Pacific Training Institute | | 80% | 74 | Μ |
| 76 | AMES Training & Resource Centre Limited | | 80% | 75 | T۲ |
| 77 | Agriculture New Zealand | | 79% | 76 | Та |
| 78 | DAS Training Solutions Limited | | 79% | 77 | Tr |
| 79 | Lotus Holistic Centre | | 79% | 78 | Ne |
| 80 | AIS St Helens | | 79% | 79 | С |
| 81 | Hungry Creek Art And Crafts School | | 79% | 80 | Na |
| 82 | Freelance Animation School Limited | | 79% | 81 | Ne |
| 83 | Laidlaw College | | 79% | 82 | Tr |
| 84 | Sues Unlimited | | 78% | 83 | Ne |
| 85 | New Zealand School of Education Limited | | 78% | 84 | Ha |
| 86 | Academy of Diving Trust | | 78% | 85 | Ag |
| | | | | | |



Completion of Qualifications

This measure shows the proportion of students in a given year who complete a qualification.

| | | Median: | 71% |
|----|--|---------|-----|
| 65 | Sir George Seymour College | | 82% |
| 66 | Rapu Ki Rua Institute | | 81% |
| 67 | Samala Robinson Academy | | 81% |
| 68 | Excel Ministries Schl of Performing Arts | | 80% |
| 69 | Netcor Campus (NZ Education & Tourism) | | 80% |
| 70 | Eastbay Rural Ed Activities Prog (REAP) | | 80% |
| 71 | Advance Training Centres Limited | | 80% |
| 72 | The New Zealand College of Massage | | 80% |
| 73 | Hungry Creek Art And Crafts School | | 80% |
| 74 | Ministry Training College of NZ | | 80% |
| 75 | The College of Future Learning NZ | | 79% |
| 76 | Taruna College | | 79% |
| 77 | Training For You Ltd | | 78% |
| 78 | New Zealand Tertiary College | | 78% |
| 79 | Computer Power Institute | | 78% |
| 80 | Natcoll Design Technology | | 77% |
| 81 | New Zealand Institute of Fashion Tech | | 77% |
| 82 | Travel Careers and Training Limited | | 77% |
| 83 | New Zealand Institute of Education 2007 | | 76% |
| 84 | Hair to Train | | 76% |
| 85 | Agriculture New Zealand | | 76% |

Organisation Type: Private Training Establishment

Year: 2009



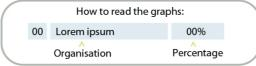
This measure shows the proportion of students in a given year who progress to study at a higher level after completing a qualification at levels 1 - 4.

| 67 | Tectra Limited | 24% | 66 | ę |
|----|---|-----|----|---|
| 68 | Quantum Learning NZ Ltd | 23% | 67 | A |
| 69 | Aronui Technical Training Centre | 22% | 68 | F |
| 70 | Northern Business College (Head Office) | 22% | 69 | Ν |
| 71 | Raffles College of Design and Commerce | 21% | 70 | ۷ |
| 72 | The Hairdressing College | 21% | 71 | ٩ |
| 73 | Sir Edmund Hillary Outdoor Pursuits | 21% | 72 | C |
| 74 | National College of Security Personnel | 20% | 73 | E |
| 74 | Solomon Group | 20% | 74 | F |
| 74 | The Hairdressing Academy Ltd | 20% | 75 | ٢ |
| 78 | Avonmore Tertiary Academy | 19% | 76 | A |
| 79 | The Nanny Centre New Zealand Limited | 19% | 77 | L |
| 80 | Electec National College of Technology | 18% | 78 | ١ |
| 80 | Te Ata Hou Trust | 18% | 79 | ١ |
| 82 | EDENZ Colleges Ltd | 17% | 80 | ŀ |
| 83 | Ashton Warner Nanny Academy | 17% | 81 | ١ |
| 83 | Eastbay Rural Ed Activities Prog (REAP) | 17% | 82 | ١ |
| 85 | RuralTec Ltd | 16% | 83 | M |
| 86 | Mahurangi Technical Institute | 16% | 84 | C |
| 87 | Stotts Cengage Education | 16% | 85 | ٦ |
| 88 | DAS Training Solutions Limited | 16% | 86 | ٢ |
| | | | | |



This measure shows the proportion of students in a given year that complete a qualification or re-enrol at the same tertiary education organisation in the following year.

| Median: | 20% | | | Median: | 66% |
|---------|-----|----|--|---------|-----|
| | 24% | 66 | South Pacific College of Natural Therapy | | 75% |
| | 23% | 67 | Alpha Training and Development Centre | | 75% |
| | 22% | 68 | Porse ECE Training (NZ) Ltd | | 75% |
| | 22% | 69 | Mr Barber Ltd | | 75% |
| | 21% | 70 | WellCare Education Ltd | | 74% |
| | 21% | 71 | NZ School of Food & Wine | | 74% |
| | 21% | 72 | Canterbury College of Natural Medicine | | 74% |
| | 20% | 73 | BEST Pacific Institute of Education | | 73% |
| | 20% | 74 | Academy of Diving Trust | | 73% |
| | 20% | 75 | NZ Graduate School of Education | | 72% |
| | 19% | 76 | AIS St Helens | | 72% |
| | 19% | 77 | Lifeway College | | 72% |
| | 18% | 78 | Wellpark College of Natural Therapies | | 72% |
| | 18% | 79 | Netcor Campus (NZ Education & Tourism) | | 72% |
| | 17% | 80 | Headquarters Hairdressing Academy | | 71% |
| | 17% | 81 | Vineyard College | | 71% |
| | 17% | 82 | Northern Business College (Head Office) | | 71% |
| | 16% | 83 | Mahurangi Technical Institute | | 71% |
| | 16% | 84 | Carey Baptist College | | 71% |
| | 16% | 85 | Turanga Ararau | | 70% |
| | 16% | 86 | NZ College of Early Childhood Education | | 70% |





www.tec.govt.nz

ILP Education & Training Ltd

Median: 74%

Successful Completion of Courses

This measure shows the proportion of courses in a given year that are successfully completed.

| | Me | dian: | 74% | | |
|-----|---|-------|-----|-----|--------|
| 87 | Anamata | | 78% | 86 | The N |
| 88 | Ministry Training College of NZ | | 78% | 87 | NZ Sc |
| 89 | Rapu Ki Rua Institute | | 77% | 88 | New Z |
| 90 | Hair to Train | | 77% | 89 | DAS 1 |
| 91 | Lifeway College | | 77% | 90 | Aroma |
| 92 | Premier Hairdressing College | | 77% | 91 | New Z |
| 93 | RuralTec Ltd | | 77% | 92 | South |
| 94 | NZ College of Early Childhood Education | | 77% | 93 | Premi |
| 95 | Martin-Hautus Pacific Peoples Inst | | 76% | 94 | Vineya |
| 96 | Natcoll Design Technology | | 76% | 95 | Turan |
| 97 | Electec National College of Technology | | 76% | 96 | Auckla |
| 98 | MSL Training Limited | | 76% | 97 | Aronu |
| 99 | ATC New Zealand | | 75% | 98 | Aperfi |
| 100 | Community Colleges New Zealand Ltd | | 75% | 99 | MSL 1 |
| 101 | Aronui Technical Training Centre | | 74% | 100 | Electe |
| 102 | Agribusiness Training Limited | | 74% | 101 | Acade |
| 103 | Alphacrucis Limited | | 74% | 102 | Heado |
| 104 | NZ Institute of Sport | | 74% | 103 | NZ Gr |
| 105 | The Learning Connexion Ltd | | 74% | 104 | NZ Sc |
| 106 | Raffles College of Design and Commerce | | 74% | 105 | Sues |
| 107 | Palmerston North School of Design | | 74% | 106 | Intern |
| | | | | | |



Completion of **Qualifications**

This measure shows the proportion of students in a given year who complete a qualification.

| | | median: | /1% |
|-----|--|---------|-----|
| 86 | The Nanny Centre New Zealand Limited | | 75% |
| 87 | NZ School of Outdoor Studies Limited | | 75% |
| 88 | New Zealand Management Academies Ltd | | 75% |
| 89 | DAS Training Solutions Limited | | 75% |
| 90 | Aromaflex International Aromatherapy Sch | | 74% |
| 91 | New Zealand College of Chinese Medicine | | 74% |
| 92 | South Pacific College of Natural Therapy | | 74% |
| 93 | Premier Hairdressing College | | 73% |
| 94 | Vineyard College | | 73% |
| 95 | Turanga Ararau | | 73% |
| 96 | Auckland Hotel & Chefs Training School | | 72% |
| 97 | Aronui Technical Training Centre | | 72% |
| 98 | Aperfield Montessori Trust | | 72% |
| 99 | MSL Training Limited | | 71% |
| 100 | Electec National College of Technology | | 71% |
| 101 | Academy of Diving Trust | | 71% |
| 102 | Headquarters Hairdressing Academy | | 70% |
| 103 | NZ Graduate School of Education | | 70% |
| 104 | NZ School of Food & Wine | | 70% |
| 105 | Sues Unlimited | | 70% |
| 106 | International Travel College of NZ | | 69% |
| | | | |

Organisation Type: Private Training Establishment

Year: 2009



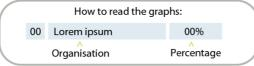
This measure shows the proportion of students in a given year who progress to study at a higher level after completing a qualification at levels 1 - 4.

| | | noulun | 2070 | | |
|-----|--|--------|------|-----|----|
| 89 | Vineyard College | | 16% | 87 | A |
| 90 | Adventure Education Limited | | 15% | 88 | Т |
| 91 | Aromaflex International Aromatherapy Sch | | 14% | 89 | F |
| 91 | Crown Institute of Studies | | 14% | 90 | Ν |
| 91 | Institute of Applied Learning Limited | | 14% | 91 | Т |
| 94 | The New Zealand College of Massage | | 14% | 92 | Ν |
| 95 | Occupational Safety Management (NZ) Ltd | | 14% | 93 | Т |
| 96 | Horowhenua Learning Centre | | 14% | 94 | B |
| 97 | Headquarters Hairdressing Academy | | 13% | 95 | F |
| 97 | NZ School of Food & Wine | | 13% | 96 | Ģ |
| 99 | Tipu Ora Charitable Trust | | 13% | 97 | F |
| 100 | Lifeway College | | 13% | 98 | C |
| 100 | Te Roopu a lwi o Te Arawa | | 13% | 98 | S |
| 102 | MSL Training Limited | | 12% | 100 | Ν |
| 103 | Waikato Institute for Leisure & Sport | | 12% | 101 | Ν |
| 104 | New Zealand Institute of Education 2007 | | 12% | 102 | E |
| 105 | Netcor Campus (NZ Education & Tourism) | | 11% | 103 | Ir |
| 106 | Auckland Hotel & Chefs Training School | | 11% | 104 | Ν |
| 106 | Wellington Nannies College Limited | | 11% | 105 | F |
| 108 | Ag Challenge Ltd | | 11% | 106 | L |
| 109 | Samala Robinson Academy | | 11% | 107 | A |
| | | | | | |



This measure shows the proportion of students in a given year that complete a qualification or re-enrol at the same tertiary education organisation in the following year.

| Median: | 20% | | Ν | ledian: | 66% |
|---------|-----|-----|---|---------|-----|
| | 16% | 87 | Aronui Technical Training Centre | | 70% |
| | 15% | 88 | Te Wananga Takiura | | 70% |
| | 14% | 89 | Rapu Ki Rua Institute | | 70% |
| | 14% | 90 | New Zealand Institute of Fashion Tech | | 69% |
| | 14% | 91 | Taruna College | | 69% |
| | 14% | 92 | Northland Hairdressing Training School | | 68% |
| | 14% | 93 | The New Zealand College of Massage | | 67% |
| | 14% | 94 | Bethlehem Tertiary Institute | | 67% |
| | 13% | 95 | Hair to Train | | 67% |
| | 13% | 96 | G and H Training Limited | | 67% |
| | 13% | 97 | Freelance Animation School Limited | | 67% |
| | 13% | 98 | Cut Above Academy | | 67% |
| | 13% | 98 | Solomon Group | | 67% |
| | 12% | 100 | NZ School of Outdoor Studies Limited | | 66% |
| | 12% | 101 | New Zealand Institute of Education 2007 | | 66% |
| | 12% | 102 | Electec National College of Technology | | 66% |
| | 11% | 103 | International Travel College of NZ | | 66% |
| | 11% | 104 | New Zealand Career College Limited | | 65% |
| | 11% | 105 | Fairview Educational Services Limited | | 65% |
| | 11% | 106 | Laidlaw College | | 65% |
| | 11% | 107 | ATC New Zealand | | 65% |



Median: 71%



www.tec.govt.nz

ILP Education & Training Ltd

Successful Completion of nurses



This measure shows the proportion of courses in a given year that are successfully completed.

| | | Median: | 74% | | |
|-----|---|---------|-----|-----|---------------|
| 108 | The Nanny Centre New Zealand Limited | | 73% | 107 | IT Training I |
| 109 | Waikato Centre for Herbal Medicine Ltd | | 73% | 108 | NZ Institute |
| 110 | Vineyard College | | 73% | 109 | Lotus Holist |
| 111 | Headquarters Hairdressing Academy | | 73% | 110 | Queenstown |
| 112 | Eastbay Rural Ed Activities Prog (REAP) | | 73% | 112 | Cut Above A |
| 113 | Elite International | | 73% | 113 | Techtorium |
| 114 | NZ Graduate School of Education | | 72% | 114 | Elite Interna |
| 115 | International Pacific College | | 72% | 115 | BEST Pacifi |
| 116 | Auckland Hotel & Chefs Training School | | 72% | 116 | Northland H |
| 117 | Turanga Ararau | | 72% | 116 | Te Kura Mo |
| 118 | Education & Training Consultants | | 72% | 118 | Te Wanang |
| 119 | Target Education | | 72% | 119 | Maata Waka |
| 120 | Ag Challenge Ltd | | 72% | 120 | New Zealan |
| 121 | New Zealand Management Academies Ltd | | 72% | 121 | Quantum Le |
| 122 | International College of Camille | | 71% | 122 | Alphacrucis |
| 123 | Wellington Catholic Education Centre | | 71% | 123 | Servilles Ac |
| 124 | Te Wananga Whare Tapere O Takitimu | | 71% | 124 | Adventure E |
| 125 | SAE Institute | | 71% | 125 | Anamata |
| 126 | New Zealand Career College Limited | | 71% | 126 | Pacific Train |
| 127 | IT Training Limited | | 71% | 127 | SAE Institut |
| 128 | New Zealand Career College (2010) Ltd | | 71% | 128 | Canterbury |



This measure shows the proportion of students in a given year

| 0 | | | meanan. | 11/0 | |
|---|-----|--|---------|------|---|
| Ď | 107 | IT Training Limited | | 69% | |
| Ď | 108 | NZ Institute of Sport | | 69% | |
| Ď | 109 | Lotus Holistic Centre | | 68% | |
| Ď | 110 | Queenstown Resort College | | 68% | - |
| Ď | 112 | Cut Above Academy | | 67% | - |
| Ď | 113 | Techtorium NZ Institute of Info Tech | | 67% | |
| Ď | 114 | Elite International | | 67% | |
| Ď | 115 | BEST Pacific Institute of Education | | 67% | |
| b | 116 | Northland Hairdressing Training School | | 67% | • |
| Ď | 116 | Te Kura Motuhake O Te Ataarangi | | 67% | • |
| b | 118 | Te Wananga Whare Tapere O Takitimu | | 67% | • |
| Ď | 119 | Maata Waka Enterprises | | 66% | • |
| Ď | 120 | New Zealand Welding School | | 66% | |
| Ď | 121 | Quantum Learning NZ Ltd | | 66% | • |
| Ď | 122 | Alphacrucis Limited | | 65% | |
| Ď | 123 | Servilles Academy of Hairdressing | | 64% | • |
| Ď | 124 | Adventure Education Limited | | 63% | |
| Ď | 125 | Anamata | | 63% | |
| Ď | 126 | Pacific Training Institute | | 62% | |
| Ď | 127 | SAE Institute | | 62% | • |
| Ď | 128 | Canterbury College of Natural Medicine | | 62% | |

Organisation Type: Private Training Establishment

Year: 2009



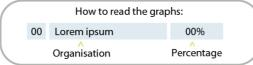
This measure shows the proportion of students in a given year who progress to study at a higher level after completing a qualification at levels 1 - 4.

| | | weulan. | 20% | | |
|-----|--|---------|-----|-----|-----|
| 110 | Air New Zealand Ltd (People Devt & Trng) | | 10% | 108 | W |
| 111 | Elliott Hairdressing Training Centre | | 10% | 110 | AI |
| 112 | Wellington School of Beauty 2005 Ltd | | 10% | 111 | Αι |
| 113 | Porse ECE Training (NZ) Ltd | | 10% | 112 | Te |
| 114 | ILP Education & Training Ltd | | 10% | 113 | Ea |
| 115 | Computer Power Institute | | 9% | 114 | No |
| 116 | New Zealand Radio Training School | | 9% | 115 | Int |
| 117 | Travel Careers and Training Limited | | 8% | 116 | NZ |
| 118 | North Shore International Academy | | 8% | 117 | D |
| 119 | Mr Barber Ltd | | 8% | 118 | A |
| 120 | Ruben Blades Hairdressing Academy | | 7% | 119 | Se |
| 121 | G and H Training Limited | | 7% | 120 | M |
| 122 | Taruna College | | 7% | 121 | A١ |
| 123 | Ellipse Institute | | 7% | 122 | Ne |
| 124 | WellCare Education Ltd | | 6% | 123 | SA |
| 125 | Northland Hairdressing Training School | | 6% | 124 | M |
| 126 | Premier Hairdressing College | | 6% | 125 | Ec |
| 127 | Chubb New Zealand Limited | | 5% | 126 | W |
| 128 | Framework Solutions Ltd | | 5% | 127 | Pr |
| 129 | New Zealand College of Chinese Medicine | | 5% | 128 | EI |
| 130 | Community Colleges New Zealand Ltd | | 4% | 129 | EI |
| | | | | | |



This measure shows the proportion of students in a given year that complete a qualification or re-enrol at the same tertiary education organisation in the following year.

| Median: | 20% | | | Median: | 66% |
|---------|-----|-----|---|---------|-----|
| | 10% | 108 | Workforce Development Limited | | 65% |
| | 10% | 110 | Alphacrucis Limited | | 64% |
| | 10% | 111 | Auckland Hotel & Chefs Training School | | 64% |
| | 10% | 112 | Te Ata Hou Trust | | 64% |
| | 10% | 113 | Eastbay Rural Ed Activities Prog (REAP) | | 63% |
| | 9% | 114 | North Shore International Academy | | 63% |
| | 9% | 115 | International College of Camille | | 63% |
| | 8% | 116 | NZ Institute of Sport | | 62% |
| | 8% | 117 | DAS Training Solutions Limited | | 62% |
| | 8% | 118 | ACTS Auckland City Training School | | 62% |
| | 7% | 119 | Servilles Academy of Hairdressing | | 62% |
| | 7% | 120 | Maata Waka Enterprises | | 62% |
| | 7% | 121 | Avonmore Tertiary Academy | | 61% |
| | 7% | 122 | New Zealand Management Academies Ltd | | 61% |
| | 6% | 123 | SAE Institute | | 61% |
| | 6% | 124 | Martin-Hautus Pacific Peoples Inst | | 61% |
| | 6% | 125 | Education & Training Consultants | | 60% |
| | 5% | 126 | Waikato Centre for Herbal Medicine Ltd | | 60% |
| | 5% | 127 | Premier Hairdressing College | | 60% |
| | 5% | 128 | Ellipse Institute | | 60% |
| | 4% | 129 | Elite International | | 60% |



Median: 71%



www.tec.govt.nz

ILP Education & Training Ltd

Successful Completion of ourses



This measure shows the proportion of courses in a given year

that are successfully completed.

| | | Median: | 74% | | |
|-----|--|---------|-----|-----|---------------------|
| 129 | Cut Above Academy | | 71% | 129 | Polyethnic Institut |
| 130 | Tumahaurangi Trust | | 71% | 130 | G and H Training |
| 131 | G and H Training Limited | | 70% | 131 | National College |
| 132 | CPS Training | | 70% | 132 | Laidlaw College |
| 133 | Northland Hairdressing Training School | | 69% | 133 | CPS Training |
| 134 | Ecumenical Board of Theological Studies | | 69% | 133 | Palmerston North |
| 135 | The College of Future Learning NZ | | 69% | 135 | Quality Education |
| 136 | Netcor Campus (NZ Education & Tourism) | | 69% | 136 | North Shore Intern |
| 137 | National College of Security Personnel | | 68% | 137 | Avonmore Tertiar |
| 138 | Fairview Educational Services Limited | | 68% | 138 | Fairview Educatio |
| 139 | School of Business Limited | | 68% | 139 | Going Places |
| 140 | NZ School of Food & Wine | | 68% | 140 | AMS Group Train |
| 141 | Quantum Learning NZ Ltd | | 68% | 141 | Bethlehem Tertiar |
| 142 | Maata Waka Enterprises | | 67% | 142 | ATC New Zealand |
| 143 | International College of Auckland | | 67% | 143 | Waikato Institute |
| 144 | Trade Education | | 67% | 144 | EOS Computer Tr |
| 146 | Te Kura Motuhake O Te Ataarangi | | 67% | 145 | Ag Challenge Ltd |
| 147 | The Professional Bar & Restaurant School | | 66% | 146 | Waikato School of |
| 148 | Waikato Institute for Leisure & Sport | | 66% | 147 | Raffles College of |
| 149 | New Zealand Welding School | | 66% | 148 | Freelance Animat |
| 150 | Workforce Development Limited | | 66% | 149 | Waikato Institute f |
| | | | | | |



Qualifications

This measure shows the proportion of students in a given year who complete a qualification.

| 0 | | IV | |
|---|-----|--|-----|
| 6 | 129 | Polyethnic Institute of Studies | 61% |
| 6 | 130 | G and H Training Limited | 61% |
| 6 | 131 | National College of Security Personnel | 61% |
| 6 | 132 | Laidlaw College | 61% |
| 6 | 133 | CPS Training | 60% |
| 6 | 133 | Palmerston North School of Design | 60% |
| 6 | 135 | Quality Education | 59% |
| 6 | 136 | North Shore International Academy | 59% |
| 6 | 137 | Avonmore Tertiary Academy | 59% |
| 6 | 138 | Fairview Educational Services Limited | 58% |
| 6 | 139 | Going Places | 58% |
| 6 | 140 | AMS Group Training | 58% |
| 6 | 141 | Bethlehem Tertiary Institute | 57% |
| 6 | 142 | ATC New Zealand | 56% |
| 6 | 143 | Waikato Institute of Education | 55% |
| 6 | 144 | EOS Computer Training Limited | 55% |
| 6 | 145 | Ag Challenge Ltd | 55% |
| 6 | 146 | Waikato School of Hairdressing Limited | 55% |
| 6 | 147 | Raffles College of Design and Commerce | 54% |
| 6 | 148 | Freelance Animation School Limited | 52% |
| 6 | 149 | Waikato Institute for Leisure & Sport | 51% |

Organisation Type: Private Training Establishment

Year: 2009



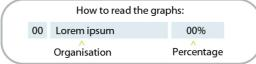
This measure shows the proportion of students in a given year who progress to study at a higher level after completing a qualification at levels 1 - 4.

| | | median: | 20% |
|-----|--|---------|-----|
| 131 | Elite International | | 4% |
| 132 | AMS Group Training | | 3% |
| 133 | Alpha Training and Development Centre | | 0% |
| 133 | Blueprint Centre For Learning | | 0% |
| 133 | International College of Auckland | | 0% |
| 133 | International College of Camille | | 0% |
| 133 | Kyrewood Equestrian Centre | | 0% |
| 133 | Land Based Training Ltd | | 0% |
| 133 | National School of Aesthetics | | 0% |
| 133 | Nelson Technical Institute Ltd | | 0% |
| 133 | NZ Inst of Electrolysis & Beauty Therapy | | 0% |
| 133 | NZ School of Acupuncture & TCM | | 0% |
| 133 | NZ School of Outdoor Studies Limited | | 0% |
| 133 | Plant and Food Research | | 0% |
| 133 | School of Business Limited | | 0% |
| 133 | Success Maker Education Centre | | 0% |
| 133 | The College of Future Learning NZ | | 0% |
| 133 | The NZ School of Travel & Tourism | | 0% |
| 133 | Trade Education | | 0% |
| 133 | Tumahaurangi Trust | | 0% |



This measure shows the proportion of students in a given year that complete a qualification or re-enrol at the same tertiary education organisation in the following year.

| Median: | 20% | | N | ledian: | 66% |
|---------|-----|-----|--|---------|-----|
| | 4% | 130 | Airways Training Centre | | 59% |
| | 3% | 131 | Nelson Technical Institute Ltd | | 59% |
| | 0% | 132 | Tectra Limited | | 59% |
| | 0% | 133 | Te Whare Wananga O Te Pihopatanga | | 59% |
| | 0% | 134 | IT Training Limited | | 58% |
| | 0% | 135 | Waikato Institute of Education | | 57% |
| | 0% | 136 | Training For You Ltd | | 57% |
| | 0% | 137 | Waikato Institute for Leisure & Sport | | 57% |
| | 0% | 138 | Waikato School of Hairdressing Limited | | 57% |
| | 0% | 139 | Sues Unlimited | | 57% |
| | 0% | 140 | Anamata | | 56% |
| | 0% | 141 | Good Shepherd College - Te Hepara Pai | | 56% |
| | 0% | 142 | New Zealand Welding School | | 56% |
| | 0% | 143 | Bay of Plenty College of Homeopathy | | 55% |
| | 0% | 144 | Community Colleges New Zealand Ltd | | 55% |
| | 0% | 145 | AMS Group Training | | 55% |
| | 0% | 146 | Pacific Training Institute | | 55% |
| | 0% | 147 | National College of Security Personnel | | 53% |
| | 0% | 148 | Agribusiness Training Limited | | 52% |
| | 0% | 149 | Metro Training Services Limited | | 52% |
| | | 150 | Te Wananga Whare Tapere O Takitimu | | 51% |



Median: 71%




www.tec.govt.nz

ILP Education & Training Ltd

Successful Completion of Courses

This measure shows the proportion of courses in a given year that are successfully completed.

| | Med | dian: | 74% | | |
|-----|--|-------|-----|-----|-----------------|
| 151 | Servilles Academy of Hairdressing | | 65% | 150 | Workforce De |
| 152 | Nelson Technical Institute Ltd | | 64% | 151 | New Zealand |
| 153 | The Hairdressing College | | 64% | 152 | Wellington Ca |
| 154 | Going Places | | 64% | 153 | Patrick's Hair |
| 155 | Adventure Education Limited | | 64% | 154 | Martin-Hautus |
| 156 | EOS Computer Training Limited | | 64% | 155 | Ruben Blades |
| 157 | Waikato Institute of Education | | 64% | 156 | Gestalt Institu |
| 158 | New Zealand Skydiving School Ltd | | 63% | 157 | Advanced Tra |
| 159 | Success Maker Education Centre | | 63% | 158 | Royal Busine |
| 160 | Quality Education | | 63% | 159 | Te Roopu a l |
| 161 | Patrick's Hairdressing Training School | | 62% | 160 | School of Bus |
| 162 | Training For You Ltd | | 62% | 161 | Metro Trainin |
| 163 | Waikato School of Hairdressing Limited | | 62% | 162 | Good Shephe |
| 164 | The NZ School of Travel & Tourism | | 62% | 163 | Chubb New Z |
| 165 | Avonmore Tertiary Academy | | 62% | 164 | The Hairdress |
| 166 | BEST Pacific Institute of Education | | 62% | 165 | Wellpark Coll |
| 167 | AMS Group Training | | 62% | 166 | Winters the S |
| 168 | Action Adventure | | 60% | 167 | Success Mak |
| 169 | International Travel College of NZ | | 60% | 168 | Te Wananga |
| 170 | Auckland College of Classical Homeopathy | | 60% | 169 | The Professio |
| 171 | Aromaflex International Aromatherapy Sch | | 59% | 170 | NZ Training C |



Completion of **Qualifications**

This measure shows the proportion of students in a given year who complete a qualification.

| % | | | wedian: | 71% |
|---|-----|--|---------|-----|
| % | 150 | Workforce Development Limited | | 51% |
| % | 151 | New Zealand Skydiving School Ltd | | 50% |
| % | 152 | Wellington Catholic Education Centre | | 50% |
| % | 153 | Patrick's Hairdressing Training School | | 50% |
| % | 154 | Martin-Hautus Pacific Peoples Inst | | 49% |
| % | 155 | Ruben Blades Hairdressing Academy | | 48% |
| % | 156 | Gestalt Institute of NZ | | 46% |
| % | 157 | Advanced Training Academy Limited | | 46% |
| % | 158 | Royal Business College | | 45% |
| % | 159 | Te Roopu a lwi o Te Arawa | | 45% |
| % | 160 | School of Business Limited | | 45% |
| % | 161 | Metro Training Services Limited | | 44% |
| % | 162 | Good Shepherd College - Te Hepara Pai | | 43% |
| % | 163 | Chubb New Zealand Limited | | 42% |
| % | 164 | The Hairdressing Academy Ltd | | 42% |
| % | 165 | Wellpark College of Natural Therapies | | 40% |
| % | 166 | Winters the School of Hairdressing | | 40% |
| % | 167 | Success Maker Education Centre | | 39% |
| % | 168 | Te Wananga Takiura | | 39% |
| % | 169 | The Professional Bar & Restaurant School | | 39% |
| % | 170 | NZ Training Centre | | 38% |

Organisation Type: Private Training Establishment

Year: 2009



This measure shows the proportion of students in a given year who progress to study at a higher level after completing a qualification at levels 1 - 4.

Median: 20%



This measure shows the proportion of students in a given year that complete a qualification or re-enrol at the same tertiary education organisation in the following year.

Median: 66%

| | | wicdian. | 0070 |
|-----|--|----------|------|
| 151 | Palmerston North School of Design | | 50% |
| 152 | The Learning Connexion Ltd | | 50% |
| 153 | Polyethnic Institute of Studies | | 48% |
| 154 | Action Adventure | | 48% |
| 155 | Advance Training Centres Limited | | 46% |
| 156 | Crown Institute of Studies | | 46% |
| 157 | Royal Business College | | 44% |
| 157 | Te Roopu a lwi o Te Arawa | | 44% |
| 159 | Raffles College of Design and Commerce | | 44% |
| 160 | Chubb New Zealand Limited | | 43% |
| 161 | Going Places | | 43% |
| 162 | Aperfield Montessori Trust | | 43% |
| 162 | The Hairdressing Academy Ltd | | 43% |
| 164 | Ag Challenge Ltd | | 43% |
| 165 | Mara Marketing Ltd | | 43% |
| 166 | Techtorium NZ Institute of Info Tech | | 42% |
| 167 | Tumahaurangi Trust | | 42% |
| 168 | Quality Education | | 41% |
| 169 | MSL Training Limited | | 41% |
| 170 | Quantum Learning NZ Ltd | | 40% |
| 171 | Adventure Education Limited | | 40% |
| | | | |

| How to read the graphs: | | |
|-------------------------|-------------------|------------|
| 00 | Lorem ipsum | 00% |
| | ^ Organisation | Percentage |

Median: 71%



www.tec.govt.nz

ILP Education & Training Ltd

Madian 740



This measure shows the proportion of courses in a given year that are successfully completed.

| | | Median: | 74% | | |
|-----|---------------------------------------|---------|-----|-----|------------------------|
| 172 | Naturopathic College of N Z Ltd | | 57% | 171 | Naturopathic College |
| 173 | Trinity Methodist Theological College | | 56% | 172 | Mara Marketing Ltd |
| 174 | The New Zealand College of Massage | | 55% | 173 | Bay of Plenty College |
| 175 | Ruben Blades Hairdressing Academy | | 55% | 174 | Tumahaurangi Trust |
| 176 | Polyethnic Institute of Studies | | 55% | 175 | Framework Solutions |
| 177 | Bay of Plenty College of Homeopathy | | 54% | 176 | Plant and Food Rese |
| 178 | Elliott Hairdressing Training Centre | | 54% | 177 | Stotts Cengage Educ |
| 179 | Metro Training Services Limited | | 53% | 178 | Crown Institute of Str |
| 180 | Computer Power Institute | | 53% | 179 | ILP Education & Trai |
| 181 | Royal Business College | | 52% | 180 | Practical Education I |
| 182 | Winters the School of Hairdressing | | 52% | 181 | Sir Edmund Hillary C |
| 183 | Practical Education Institute Ltd | | 49% | 182 | Target Education |
| 184 | Gestalt Institute of NZ | | 49% | 183 | The NZ School of Tra |
| 185 | Te Roopu a lwi o Te Arawa | | 48% | 184 | New Zealand College |
| 186 | Te Whare Wananga O Te Pihopatanga | | 48% | 185 | Ellipse Institute |
| 187 | Plant and Food Research | | 47% | 186 | Ecumenical Board of |
| 188 | The Hairdressing Academy Ltd | | 47% | 187 | Institute of Applied L |
| 189 | Framework Solutions Ltd | | 43% | 188 | Learning Post Limite |
| 190 | Learning Post Limited | | 42% | 189 | Auckland College of |
| 191 | ILP Education & Training Ltd | | 42% | 190 | Education & Training |
| 192 | Crown Institute of Studies | | 39% | 191 | Whitireia Performing |



Completion of **Qualifications**

This measure shows the proportion of students in a given year who complete a qualification.

| 171 | Naturopathic College of N Z Ltd | 38% |
|-----|---|--|
| 172 | Mara Marketing Ltd | 37% |
| 173 | Bay of Plenty College of Homeopathy | 37% |
| 174 | Tumahaurangi Trust | 35% |
| 175 | Framework Solutions Ltd | 35% |
| 176 | Plant and Food Research | 33% |
| 177 | Stotts Cengage Education | 33% |
| 178 | Crown Institute of Studies | 32% |
| 179 | ILP Education & Training Ltd | 31% |
| 180 | Practical Education Institute Ltd | 29% |
| 181 | Sir Edmund Hillary Outdoor Pursuits | 26% |
| 182 | Target Education | 25% |
| 183 | The NZ School of Travel & Tourism | 25% |
| 184 | New Zealand College of Chiropractic | 22% |
| 185 | Ellipse Institute | 21% |
| 186 | Ecumenical Board of Theological Studies | 19% |
| 187 | Institute of Applied Learning Limited | 18% |
| 188 | Learning Post Limited | 17% |
| 189 | Auckland College of Classical Homeopathy | 17% |
| 190 | Education & Training Consultants | 15% |
| 191 | Whitireia Performing Arts Company | 14% |
| | 172 173 174 175 176 177 178 179 180 181 182 183 184 185 186 187 188 189 190 | 172Mara Marketing Ltd173Bay of Plenty College of Homeopathy174Tumahaurangi Trust175Framework Solutions Ltd176Plant and Food Research177Stotts Cengage Education178Crown Institute of Studies179ILP Education & Training Ltd180Practical Education Institute Ltd181Sir Edmund Hillary Outdoor Pursuits182Target Education183The NZ School of Travel & Tourism184New Zealand College of Chiropractic185Ellipse Institute186Ecumenical Board of Theological Studies187Institute of Applied Learning Limited188Learning Post Limited189Auckland College of Classical Homeopathy190Education & Training Consultants |

Organisation Type: Private Training Establishment

Year: 2009



This measure shows the proportion of students in a given year who progress to study at a higher level after completing a qualification at levels 1 - 4.

Median: 20%



This measure shows the proportion of students in a given year that complete a qualification or re-enrol at the same tertiary education organisation in the following year.

Median: 66%

| | | meanan. | 0070 |
|-----|--|---------|------|
| 172 | Aromaflex International Aromatherapy Sch | | 40% |
| 173 | Wellington Catholic Education Centre | | 39% |
| 174 | Winters the School of Hairdressing | | 38% |
| 175 | Institute of Applied Learning Limited | | 36% |
| 176 | ILP Education & Training Ltd | | 35% |
| 177 | Ecumenical Board of Theological Studies | | 35% |
| 179 | Naturopathic College of N Z Ltd | | 33% |
| 180 | Ruben Blades Hairdressing Academy | | 33% |
| 181 | The Professional Bar & Restaurant School | | 33% |
| 182 | Pathways College of Bible & Mission | | 32% |
| 183 | EOS Computer Training Limited | | 31% |
| 184 | Patrick's Hairdressing Training School | | 30% |
| 185 | Stotts Cengage Education | | 29% |
| 186 | The College of Future Learning NZ | | 25% |
| 187 | Practical Education Institute Ltd | | 25% |
| 188 | Success Maker Education Centre | | 23% |
| 189 | Framework Solutions Ltd | | 21% |
| 190 | Auckland College of Classical Homeopathy | | 20% |
| 191 | Directions Appearance Technology Trng | | 20% |
| 192 | Target Education | | 20% |
| 193 | Occupational Safety Management (NZ) Ltd | | 19% |
| | | | |

| How to read the graphs: | | |
|-------------------------|-------------------|------------|
| 00 | Lorem ipsum | 00% |
| | ^ Organisation | Percentage |

Median: 71%



www.tec.govt.nz

ILP Education & Training Ltd

Successful Completion of Courses

This measure shows the proportion of courses in a given year that are successfully completed.

| | | Median: | 74% | |
|-----|---------------------------------------|---------|-----|--|
| 193 | Stotts Cengage Education | | 33% | |
| 194 | Chubb New Zealand Limited | | 33% | |
| 195 | Institute of Applied Learning Limited | | 31% | |
| 196 | Advanced Training Academy Limited | | 26% | |
| 197 | Mara Marketing Ltd | | 21% | |
| 199 | Directions Appearance Technology Trng | | 0% | |



This measure shows the proportion of students in a given year who complete a qualification.

| | Median. | 7 1 % |
|-----|---|-------|
| 192 | International College of Auckland | 10% |
| 193 | Te Whare Wananga O Te Pihopatanga | 3% |
| 194 | Directions Appearance Technology Trng | 0% |
| 194 | New Zealand Career College (2010) Ltd | 0% |
| 194 | Occupational Safety Management (NZ) Ltd | 0% |
| 194 | Tipu Ora Charitable Trust | 0% |

Organisation Type: Private Training Establishment

Year: 2009



This measure shows the proportion of students in a given year who progress to study at a higher level after completing a qualification at levels 1 - 4.

Median: 20%



This measure shows the proportion of students in a given year that complete a qualification or re-enrol at the same tertiary education organisation in the following year.

| | | Median: | 66% |
|-----|---|---------|-----|
| 195 | Learning Post Limited | | 17% |
| 196 | The NZ School of Travel & Tourism | | 17% |
| 197 | International College of Auckland | | 17% |
| 198 | Plant and Food Research | | 13% |
| 199 | Beauty Therapy College of New Zealand | | 0% |
| 199 | ITTI Limited | | 0% |
| 199 | New Zealand Career College 2008 Ltd | | 0% |
| 199 | New Zealand Institute of Education | | 0% |
| 199 | NZ College of Early Childhood Education | | 0% |
| 199 | School of Business Limited | | 0% |
| | | | |

| How to read the graphs: | | |
|-------------------------|-------------------|------------|
| 00 | Lorem ipsum | 00% |
| | ^ Organisation | Percentage |

Median: 71%