

All Private Training Establishments

Year: 2009



*Information not available at this level

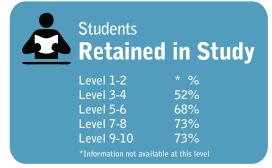
This measure shows the proportion of courses in a given year that are successfully completed.



This measure shows the proportion of students in a given year who complete a qualification.



This measure shows the proportion of students in a given year who progress to study at a higher level after completing a qualification at levels 1-4.



This measure shows the proportion of students in a given year who complete a qualification or re-enrol at the same tertiary education organisation in the following year.

About Private Training Establishments

The TEC funds 199 individual Private Training Establishments through its Student Achievement Component fund. These organisations range in size from those receiving funding for fewer than 20 to those receiving funding for over 1,500 equivalent full-time student places. The details in this document are only about Student Achievement Component funded provision.

In many cases, Private Training Establishments also receive other TEC or Government funding. This, along with the differences in size means that meaningful comparison between Private Training Establishments can be difficult.

The type of students at a specific Private Training Establishment will influence its performance as well as the quality of the provision. For example, part-time and extra-mural students often have work or family commitments and cannot devote as much time and energy to their studies. They may also have different study goals.

Government expectations of Private Training Establishments

The Government expects Private Training Establishments to:

- Enable students to complete high-quality qualifications that lead to employment or higher-level education
- Deliver tailored learning opportunities, such as marae and iwibased provision and Pasifika learning environments
- Provide specialised qualifications and training

Tertiary Education Strategy

The Tertiary Education Strategy calls for better performance from the tertiary education sector as well as raising achievement for all learners under 25, and for Māori and Pacific learners.

Context	
Number of students in total:	47,715
Number of equivalent full- time student places:	27,878

Student ethnicity*		Level of study	
European	52%	Level 1-2	0%
Māori	26%	Level 3-4	58%
Pacific	17%	Level 5-6	28%
Asian	11%	Level 7-8	11%
Other	4%	Level 9-10	1%

^{*}Total may exceed 100% as some students identify with more than one ethnicity.

Disclaimer: The results in this report are generated from data submitted by Tertiary Education Organisations. While efforts have been made to verify the information, the Tertiary Education Commission does not attest to the accuracy or completeness of the results.

Report Version: 3 Date Effective: 21 August, 2010



SAE Institute

Organisation Type: Private Training Establishment Year: 2009



This measure shows the proportion of courses in a given year that are successfully completed.

290



This measure shows the proportion of students in a given year who complete a qualification.



This measure shows the proportion of students in a given year who progress to study at a higher level after completing a qualification at levels 1 - 4.



This measure shows the proportion of students in a given year that complete a qualification or re-enrol at the same tertiary education organisation in the following year.

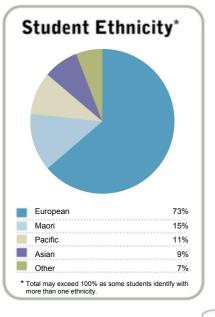
Context

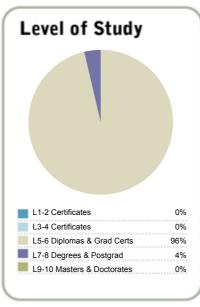
Students:

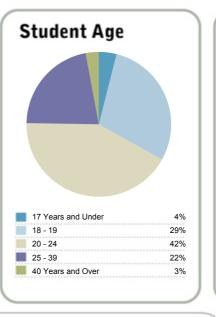
EFTS*: 159

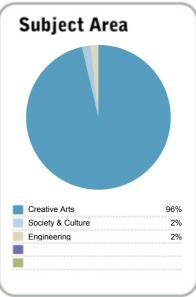
Further information about student characteristics may be available on the organisation's website.

* Number of equivalent full time students











Contacts

Parnell **AUCKLAND 1052** New Zealand 09 373 4712

www sae edu

Disclaimer: The results in this report are generated from data submitted by Tertiary Education Organisations. While efforts have been made to verify the information, the Tertiary Education Commission does not attest to the accuracy or completeness of the results.

Report Name: SAE Institute

Report Version: 3

Date Effective: 1 September, 2010

Page Title: Educational Performance & Contextual Information



SAE Institute

Organisation Type: Private Training Establishment Year: 2009



This measure shows the proportion of courses in a given year that are successfully completed.



Completion of Qualifications

This measure shows the proportion of students in a given year who complete a qualification.



Student Progression to Higher Level Study

This measure shows the proportion of students in a given year who progress to study at a higher level after completing a qualification at levels 1 - 4.



Retained in Study

This measure shows the proportion of students in a given year that complete a qualification or re-enrol at the same tertiary education organisation in the following year.

	N	Median:	74%		Mediar	: 71%
1	EDENZ Colleges Ltd	1	00%	1	Action Adventure	100%
1	Manaakitanga Aotearoa Charitable Trust	1	00%	1	Agribusiness Training Limited	100%
5	South Pacific Bible College		99%	1	Air New Zealand Ltd (People Devt & Trng)	100%
6	Land Based Training Ltd		98%	1	AMES Training & Resource Centre Limited	100%
7	Tipu Ora Charitable Trust		98%	1	Ardmore Flying School Ltd	100%
8	College of Law New Zealand Limited		98%	1	Carey Baptist College	100%
9	Eastwest College of Intercultural Studie		97%	1	EDENZ Colleges Ltd	100%
10	Peter Minturn Goldsmith School Limited		97%	1	Horowhenua Learning Centre	100%
11	New Zealand College of Chiropractic		97%	1	Land Based Training Ltd	100%
12	NZ Training Centre		97%	1	Mahurangi Technical Institute	100%
13	NZ School of Outdoor Studies Limited		96%	1	NZ College of Early Childhood Education	100%
14	The New Zealand Film & Television School		95%	1	NZ School of Acupuncture & TCM	100%
15	Occupational Safety Management (NZ) Ltd		95%	1	Pacific Intl Hotel Mgmt School	100%
16	South Seas Film and Television School		94%	1	South Pacific Bible College	100%
17	Rangi Ruru Early Childhood College		93%	1	Taranaki Educare Training Trust	100%
18	Blueprint Centre For Learning		93%	1	The Learning Connexion Ltd	100%
19	Air New Zealand Ltd (People Devt & Trng)		92%	1	Trade Education	100%
20	Mr Barber Ltd		92%	1	Trinity Methodist Theological College	100%
21	NZ Inst of Electrolysis & Beauty Therapy		92%	1	Whitecliffe College of Arts and Design	100%
22	ACTS Auckland City Training School		92%	21	AIS St Helens	99%
23	Good Shepherd College - Te Hepara Pai		92%	22	Pathways College of Bible & Mission	99%

1	Pacific Training Institute	100%
1	Peter Minturn Goldsmith School Limited	100%
3	AMES Training & Resource Centre Limited	85%
4	Manaakitanga Aotearoa Charitable Trust	83%
5	Hungry Creek Art And Crafts School	73%
6	Natcoll Design Technology	71%
7	Whitecliffe College of Arts and Design	69%
8	Hair to Train	67%
8	Palmerston North School of Design	67%
10	Alphacrucis Limited	66%
11	New Zealand Tertiary College	65%
12	Learning Post Limited	62%
13	Martin-Hautus Pacific Peoples Inst	60%
14	Taranaki Educare Training Trust	57%
15	Te Wananga Takiura	56%
16	International Travel College of NZ	53%
17	Sir George Seymour College	50%
18	AIS St Helens	50%
18	Laidlaw College	50%
18	Te Kura Motuhake O Te Ataarangi	50%
21	Fairview Educational Services Limited	47%

	Median	n: 669
1	Manaakitanga Aotearoa Charitable Trust	100%
1	RuralTec Ltd	100%
1	Taranaki Educare Training Trust	100%
5	Trade Education	97%
6	The New Zealand Film & Television School	96%
7	Elliott Hairdressing Training Centre	96%
8	Peter Minturn Goldsmith School Limited	95%
9	Air New Zealand Ltd (People Devt & Trng)	94%
10	EDENZ Colleges Ltd	94%
11	Faith Bible College	93%
12	Excel Ministries Schl of Performing Arts	92%
13	South Pacific Bible College	92%
14	The New Zealand School of Radio	91%
15	South Seas Film and Television School	91%
16	Wellington School of Beauty 2005 Ltd	90%
17	New Zealand College of Chiropractic	90%
18	Computer Power Institute	89%
19	Te Kura Motuhake O Te Ataarangi	88%
20	Sir Edmund Hillary Outdoor Pursuits	88%
21	Blueprint Centre For Learning	87%
22	College of Law New Zealand Limited	87%

How to read the graphs: 00% 00 Lorem ipsum Organisation Percentage

Disclaimer: The results in this report are generated from data submitted by Tertiary Education Organisations. While efforts have been made to verify the information, the Tertiary Education Commission does not attest to the accuracy or completeness of the results

Report Name: SAE Institute

Report Version: 3 Page Title: Comparative Educational Performance Date/Time Created: 03/09/2010 - 16:41

Date Effective: 1 September, 2010



SAE Institute

Organisation Type: Private Training Establishment Year: 2009



This measure shows the proportion of courses in a given year that are successfully completed



Completion of Qualifications

This measure shows the proportion of students in a given year who complete a qualification.



Median: 71%

Student Progression to Higher Level Study

This measure shows the proportion of students in a given year who progress to study at a higher level after completing a qualification at levels 1 - 4.



This measure shows the proportion of students in a given year

that complete a qualification or re-enrol at the same tertiary

education organisation in the following year. 44% 22 Design and Arts College of New Zealand Pacific Intl Hotel Mgmt School 24 ATC New Zealand 42% 25 Sir George Seymour College 86% Rapu Ki Rua Institute 42% Corporate Academy Group 86% Academy of Diving Trust 42% The Hairdressing College Ministry Training College of NZ 41% AMES Training & Resource Centre Limited 85% **BEST Pacific Institute of Education** 40% Samala Robinson Academy Mara Marketing Ltd 40% Wellington Nannies College Limited 85% 85% New Zealand Welding School 39% New Zealand College of Chinese Medicine 31 Servilles Academy of Hairdressing 39% Rangi Ruru Early Childhood College 85% NZ Institute of Sport 38% Natcoll Design Technology 84% 33 Agriculture New Zealand 38% Travel Careers and Training Limited 84% 84% Cut Above Academy 36% New Zealand Tertiary College Turanga Ararau 34% Ardmore Flying School Ltd 84% New Zealand Management Academies Ltd 34% New Zealand Skydiving School Ltd 84% Workforce Development Limited 34% NZ School of Acupuncture & TCM 84% Advance Training Centres Limited 33% International Pacific College 83% Education & Training Consultants 33% NZ Training Centre 83% The Professional Bar & Restaurant School 83% 33% Media Design School Limited Academy New Zealand - Group 33% **CPS Training** 83% Waikato School of Hairdressing Limited 32% Horowhenua Learning Centre 44 Training For You Ltd Kyrewood Equestrian Centre

		Median:	74%
24	New Zealand College of Chinese Medicine		91%
25	Pacific Intl Hotel Mgmt School		91%
26	New Zealand Institute of Education 2007		91%
27	Te Ata Hou Trust		90%
28	Kyrewood Equestrian Centre		90%
29	Sir Edmund Hillary Outdoor Pursuits		90%
30	Carey Baptist College		90%
31	Advance Training Centres Limited		90%
32	Travel Careers and Training Limited		89%
33	Alpha Training and Development Centre		89%
34	Mahurangi Technical Institute		89%
35	Airways Training Centre		88%
36	ACE Training Limited		88%
37	Ellipse Institute		88%
38	WellCare Education Ltd		88%
39	The New Zealand School of Radio		88%
40	New Zealand Tertiary College		87%
41	Design and Arts College of New Zealand		87%
42	Sir George Seymour College		87%
43	Whitecliffe College of Arts and Design		86%

23	Manaakitanga Aotearoa Charitable Trust	98%
24	Mr Barber Ltd	98%
25	The New Zealand Film & Television School	98%
26	NZ Inst of Electrolysis & Beauty Therapy	96%
27	RuralTec Ltd	95%
28	Nelson Technical Institute Ltd	94%
29	New Zealand School of Education Limited	94%
30	Design and Arts College of New Zealand	94%
31	Corporate Academy Group	93%
32	Blueprint Centre For Learning	93%
33	Lifeway College	93%
34	Kyrewood Equestrian Centre	93%
35	Eastwest College of Intercultural Studie	92%
36	ACTS Auckland City Training School	92%
37	New Zealand Radio Training School	92%
38	Phlair International College	91%
39	South Seas Film and Television School	91%
40	International Pacific College	90%
41	WellCare Education Ltd	89%
42	Faith Bible College	89%

43 Elliott Hairdressing Training Centre

	How to read the grap	ohs:
00	Lorem ipsum	00%
	Organisation	Percentage

Disclaimer: The results in this report are generated from data submitted by Tertiary Education Organisations. While efforts have been made to verify the information, the Tertiary Education Commission does not attest to the accuracy or completeness of the results

Report Name: SAE Institute

44 National School of Aesthetics

Date Effective: 1 September, 2010 Report Version: 3 Page Title: Comparative Educational Performance



SAE Institute

Organisation Type: Private Training Establishment Year: 2009



This measure shows the proportion of courses in a given year that are successfully completed.



Completion of **Q**ualifications

This measure shows the proportion of students in a given year who complete a qualification.



Student Progression to Higher Level Study

This measure shows the proportion of students in a given year who progress to study at a higher level after completing a qualification at levels 1 - 4.



Students **Retained in Study**

This measure shows the proportion of students in a given year that complete a qualification or re-enrol at the same tertiary education organisation in the following year.

		Median:	74%			Median:	71%
		iviculari.	7 4 70			Mculaii.	1 1 70
45	Whitireia Performing Arts Company		86%	44	International College of Camille		89%
46	New Zealand Radio Training School		86%	45	Peter Minturn Goldsmith School Limited		88%
47	Porse ECE Training (NZ) Ltd		86%	45	The New Zealand School of Radio		88%
48	Solomon Group		86%	47	New Zealand Career College Limited		87%
49	Excel Ministries Schl of Performing Arts		86%	48	The Hairdressing College		87%
50	North Shore International Academy		85%	49	College of Law New Zealand Limited		86%
51	Queenstown Resort College		85%	50	National School of Aesthetics		86%
52	Bethlehem Tertiary Institute		85%	51	Waikato Centre for Herbal Medicine Ltd		86%
53	NZ School of Acupuncture & TCM		85%	52	Solomon Group		86%
54	South Pacific College of Natural Therapy		85%	53	Community Colleges New Zealand Ltd		85%
55	Wellington Nannies College Limited		84%	54	ACE Training Limited		85%
56	New Zealand Institute of Fashion Tech		84%	55	Ashton Warner Nanny Academy		84%
57	Faith Bible College		83%	56	Te Ata Hou Trust		83%
58	Pathways College of Bible & Mission		83%	57	Airways Training Centre		83%
59	Taranaki Educare Training Trust		83%	58	Tectra Limited		83%
60	Phlair International College		82%	59	Porse ECE Training (NZ) Ltd		83%
61	Ashton Warner Nanny Academy		82%	60	Rangi Ruru Early Childhood College		83%
62	Te Wananga Takiura		82%	61	Media Design School Limited		82%
63	Academy New Zealand - Group		82%	62	Wellington Nannies College Limited		82%
64	Aperfield Montessori Trust		82%	63	Academy New Zealand - Group		82%
65	Canterbury College of Natural Medicine		82%	64	Alpha Training and Development Centre		82%

		wedian.	20%
45	ACTS Auckland City Training School		31%
46	New Zealand Institute of Fashion Tech		31%
47	Going Places		31%
48	Winters the School of Hairdressing		30%
49	Advanced Training Academy Limited		29%
50	Practical Education Institute Ltd		29%
51	Anamata		29%
52	Action Adventure		28%
53	Phlair International College		28%
55	Quality Education		28%
56	Excel Ministries Schl of Performing Arts		27%
57	Corporate Academy Group		27%
58	Agribusiness Training Limited		26%
59	Waikato Institute of Education		26%
60	EOS Computer Training Limited		26%
61	Directions Appearance Technology Trng		25%
61	IT Training Limited		25%
61	Metro Training Services Limited		25%
61	The New Zealand School of Radio		25%
65	Naturopathic College of N Z Ltd		25%
65	Polyethnic Institute of Studies		25%

	3.	
	Media	n: 66%
44	Land Based Training Ltd	82%
44	NZ Inst of Electrolysis & Beauty Therapy	82%
47	Whitecliffe College of Arts and Design	82%
48	Queenstown Resort College	82%
49	Advanced Training Academy Limited	81%
50	Eastwest College of Intercultural Studie	81%
51	The Nanny Centre New Zealand Limited	81%
52	Academy New Zealand - Group	80%
53	ACE Training Limited	80%
54	Design and Arts College of New Zealand	80%
55	Lotus Holistic Centre	80%
56	New Zealand Radio Training School	79%
57	Ministry Training College of NZ	78%
58	National School of Aesthetics	78%
59	New Zealand School of Education Limited	78%
60	Phlair International College	78%
61	Ashton Warner Nanny Academy	78%
62	Agriculture New Zealand	78%
63	Tipu Ora Charitable Trust	77%
64	Gestalt Institute of NZ	76%
65	Hungry Creek Art And Crafts School	75%

How to read the graphs: 00% 00 Lorem ipsum Organisation Percentage

Disclaimer: The results in this report are generated from data submitted by Tertiary Education Organisations. While efforts have been made to verify the information, the Tertiary Education Commission does not attest to the accuracy or completeness of the results

Report Name: SAE Institute

Date Effective: 1 September, 2010 Report Version: 3 Page Title: Comparative Educational Performance



SAE Institute

Organisation Type: Private Training Establishment Year: 2009



This measure shows the proportion of courses in a given year that are successfully completed.



Completion of

This measure shows the proportion of students in a given year who complete a qualification.



82% 81% 81% 80% 80%

80% 80% 80% 80% 79% 79% 78% 78% 78% 77% 77% 77% 76% 76% 76%

Student Progression to Higher Level Study

This measure shows the proportion of students in a given year who progress to study at a higher level after completing a qualification at levels 1 - 4.



Students **Retained in Study**

This measure shows the proportion of students in a given year that complete a qualification or re-enrol at the same tertiary education organisation in the following year.

		Median:	74%			Median:
66	Ardmore Flying School Ltd		82%	65	Sir George Seymour College	
67	Techtorium NZ Institute of Info Tech		81%	66	Rapu Ki Rua Institute	
68	Samala Robinson Academy		81%	67	Samala Robinson Academy	
69	Horowhenua Learning Centre		81%	68	Excel Ministries Schl of Performing Arts	
70	Taruna College		81%	69	Netcor Campus (NZ Education & Tourism)	
71	Media Design School Limited		81%	70	Eastbay Rural Ed Activities Prog (REAP)	
72	Wellpark College of Natural Therapies		80%	71	Advance Training Centres Limited	
73	Corporate Academy Group		80%	72	The New Zealand College of Massage	
74	Tectra Limited		80%	73	Hungry Creek Art And Crafts School	
75	Pacific Training Institute		80%	74	Ministry Training College of NZ	
76	AMES Training & Resource Centre Limited		80%	75	The College of Future Learning NZ	
77	Agriculture New Zealand		79%	76	Taruna College	
78	DAS Training Solutions Limited		79%	77	Training For You Ltd	
79	Lotus Holistic Centre		79%	78	New Zealand Tertiary College	
80	AIS St Helens		79%	79	Computer Power Institute	
81	Hungry Creek Art And Crafts School		79%	80	Natcoll Design Technology	
82	Freelance Animation School Limited		79%	81	New Zealand Institute of Fashion Tech	
83	Laidlaw College		79%	82	Travel Careers and Training Limited	
84	Sues Unlimited		78%	83	New Zealand Institute of Education 2007	
85	New Zealand School of Education Limited		78%	84	Hair to Train	
86	Academy of Diving Trust		78%	85	Agriculture New Zealand	

67	Tectra Limited	24%
68	Quantum Learning NZ Ltd	23%
69	Aronui Technical Training Centre	22%
70	Northern Business College (Head Office)	22%
71	Raffles College of Design and Commerce	21%
72	The Hairdressing College	21%
73	Sir Edmund Hillary Outdoor Pursuits	21%
74	National College of Security Personnel	20%
74	Solomon Group	20%
74	The Hairdressing Academy Ltd	20%
78	Avonmore Tertiary Academy	19%
79	The Nanny Centre New Zealand Limited	19%
80	Electec National College of Technology	18%
80	Te Ata Hou Trust	18%
82	EDENZ Colleges Ltd	17%
83	Ashton Warner Nanny Academy	17%
83	Eastbay Rural Ed Activities Prog (REAP)	17%
85	RuralTec Ltd	16%
86	Mahurangi Technical Institute	16%
87	Stotts Cengage Education	16%
88	DAS Training Solutions Limited	16%

	Me	dian:	66%
66	South Pacific College of Natural Therapy		75%
67	Alpha Training and Development Centre		75%
68	Porse ECE Training (NZ) Ltd		75%
69	Mr Barber Ltd		75%
70	WellCare Education Ltd		74%
71	NZ School of Food & Wine		74%
72	Canterbury College of Natural Medicine		74%
73	BEST Pacific Institute of Education		73%
74	Academy of Diving Trust NZ Graduate School of Education AIS St Helens		73%
75			72%
76			72%
77	Lifeway College		72%
78	Wellpark College of Natural Therapies		72%
79	Netcor Campus (NZ Education & Tourism)		72%
80	Headquarters Hairdressing Academy		71%
81	Vineyard College		71%
82	Northern Business College (Head Office)		71%
83	Mahurangi Technical Institute		71%
84	Carey Baptist College		71%
85	Turanga Ararau		70%
86	NZ College of Early Childhood Education		70%

How to read the graphs:					
00	Lorem ipsum	00%			
	Organisation	Percentage			

Disclaimer: The results in this report are generated from data submitted by Tertiary Education Organisations. While efforts have been made to verify the information, the Tertiary Education Commission does not attest to the accuracy or completeness of the results

Report Name: SAE Institute

Date Effective: 1 September, 2010 Report Version: 3



SAE Institute

Organisation Type: Private Training Establishment Year: 2009



This measure shows the proportion of courses in a given year that are successfully completed.



Completion of

This measure shows the proportion of students in a given year who complete a qualification.



Student Progression to Higher Level Study

This measure shows the proportion of students in a given year who progress to study at a higher level after completing a qualification at levels 1 - 4.



Students **Retained in Study**

This measure shows the proportion of students in a given year that complete a qualification or re-enrol at the same tertiary education organisation in the following year.

	Me	edian:	74%		
87	Anamata		78%	86	The Nanny Centre New Zealand Lim
88	Ministry Training College of NZ		78%	87	NZ School of Outdoor Studies Limite
89	Rapu Ki Rua Institute		77%	88	New Zealand Management Academi
90	Hair to Train		77%	89	DAS Training Solutions Limited
91	Lifeway College		77%	90	Aromaflex International Aromatherap
92	Premier Hairdressing College		77%	91	New Zealand College of Chinese Me
93	RuralTec Ltd		77%	92	South Pacific College of Natural The
94	NZ College of Early Childhood Education		77%	93	Premier Hairdressing College
95	Martin-Hautus Pacific Peoples Inst		76%	94	Vineyard College
96	Natcoll Design Technology		76%	95	Turanga Ararau
97	Electec National College of Technology		76%	96	Auckland Hotel & Chefs Training Sch
98	MSL Training Limited		76%	97	Aronui Technical Training Centre
99	ATC New Zealand		75%	98	Aperfield Montessori Trust
100	Community Colleges New Zealand Ltd		75%	99	MSL Training Limited
101	Aronui Technical Training Centre		74%	100	Electec National College of Technological
102	Agribusiness Training Limited		74%	101	Academy of Diving Trust
103	Alphacrucis Limited		74%	102	Headquarters Hairdressing Academy
104	NZ Institute of Sport		74%	103	NZ Graduate School of Education
105	The Learning Connexion Ltd		74%	104	NZ School of Food & Wine
106	Raffles College of Design and Commerce		74%	105	Sues Unlimited
107	Palmerston North School of Design		74%	106	International Travel College of NZ

		Median:	71%
86	The Nanny Centre New Zealand Limited		75%
87	NZ School of Outdoor Studies Limited		75%
88	New Zealand Management Academies Ltd		75%
89	DAS Training Solutions Limited		75%
90	Aromaflex International Aromatherapy Sch		74%
91	New Zealand College of Chinese Medicine		74%
92	South Pacific College of Natural Therapy		74%
93	Premier Hairdressing College		73%
94	Vineyard College		73%
95	Turanga Ararau		73%
96	Auckland Hotel & Chefs Training School		72%
97	Aronui Technical Training Centre		72%
98	Aperfield Montessori Trust		72%
99	MSL Training Limited		71%
100	Electec National College of Technology		71%
101	Academy of Diving Trust		71%
102	Headquarters Hairdressing Academy		70%
103	NZ Graduate School of Education		70%
104	NZ School of Food & Wine		70%
105	Sues Unlimited		70%

			Median:	20%
,	89	Vineyard College		16%
	90	Adventure Education Limited		15%
,	91	Aromaflex International Aromatherapy Sch		14%
,	91	Crown Institute of Studies		14%
,	91	Institute of Applied Learning Limited		14%
,	94	The New Zealand College of Massage		14%
,	95	Occupational Safety Management (NZ) Ltd		14%
,	96	Horowhenua Learning Centre		14%
,	97	Headquarters Hairdressing Academy		13%
,	97	NZ School of Food & Wine		13%
,	99	Tipu Ora Charitable Trust		13%
,	100	Lifeway College		13%
	100	Te Roopu a lwi o Te Arawa		13%
,	102	MSL Training Limited		12%
,	103	Waikato Institute for Leisure & Sport		12%
,	104	New Zealand Institute of Education 2007		12%
,	105	Netcor Campus (NZ Education & Tourism)		11%
	106	Auckland Hotel & Chefs Training School		11%
,	106	Wellington Nannies College Limited		11%
	108	Ag Challenge Ltd		11%
	109	Samala Robinson Academy		11%

		Median:	66%
87	Aronui Technical Training Centre		70%
88	Te Wananga Takiura		70%
89	Rapu Ki Rua Institute		70%
90	New Zealand Institute of Fashion Tech		69%
91	Taruna College		69%
92	Northland Hairdressing Training School		68%
93	The New Zealand College of Massage		67%
94	Bethlehem Tertiary Institute		67%
95	Hair to Train		67%
96	G and H Training Limited		67%
97	Freelance Animation School Limited		67%
98	Cut Above Academy		67%
98	Solomon Group		67%
100	NZ School of Outdoor Studies Limited		66%
101	New Zealand Institute of Education 2007		66%
102	Electec National College of Technology		66%
103	International Travel College of NZ		66%
104	New Zealand Career College Limited		65%
105	Fairview Educational Services Limited		65%
106	Laidlaw College		65%
107	ATC New Zealand		65%

How to read the graphs: 00% 00 Lorem ipsum Organisation Percentage

Disclaimer: The results in this report are generated from data submitted by Tertiary Education Organisations. While efforts have been made to verify the information, the Tertiary Education Commission does not attest to the accuracy or completeness of the results

Report Name: SAE Institute

Date Effective: 1 September, 2010 Report Version: 3 Page Title: Comparative Educational Performance



SAE Institute

Organisation Type: Private Training Establishment Year: 2009



This measure shows the proportion of courses in a given year that are successfully completed



Completion of

This measure shows the proportion of students in a given year who complete a qualification.



Student Progression to Higher Level Study

This measure shows the proportion of students in a given year who progress to study at a higher level after completing a qualification at levels 1 - 4.



This measure shows the proportion of students in a given year that complete a qualification or re-enrol at the same tertiary education organisation in the following year.

tilat	are successfully completed.		
		Median:	74%
108	The Nanny Centre New Zealand Limited		73%
109	Waikato Centre for Herbal Medicine Ltd		73%
110	Vineyard College		73%
111	Headquarters Hairdressing Academy		73%
112	Eastbay Rural Ed Activities Prog (REAP)		73%
113	Elite International		73%
114	NZ Graduate School of Education		72%
115	International Pacific College		72%
116	Auckland Hotel & Chefs Training School		72%
117	Turanga Ararau		72%
118	Education & Training Consultants		72%
119	Target Education		72%
120	Ag Challenge Ltd		72%
121	New Zealand Management Academies Ltd		72%
122	International College of Camille		71%
123	Wellington Catholic Education Centre		71%
124	Te Wananga Whare Tapere O Takitimu		71%
125	SAE Institute		71%
126	New Zealand Career College Limited		71%
127	IT Training Limited		71%
128	New Zealand Career College (2010) Ltd		71%

	ı	Median:	71%
107	IT Training Limited		69%
108	NZ Institute of Sport		69%
109	Lotus Holistic Centre		68%
110	Queenstown Resort College		68%
112	Cut Above Academy		67%
113	Techtorium NZ Institute of Info Tech		67%
114	Elite International		67%
115	BEST Pacific Institute of Education		67%
116	Northland Hairdressing Training School		67%
116	Te Kura Motuhake O Te Ataarangi		67%
118	Te Wananga Whare Tapere O Takitimu		67%
119	Maata Waka Enterprises		66%
120	New Zealand Welding School		66%
121	Quantum Learning NZ Ltd		66%
122	Alphacrucis Limited		65%
123	Servilles Academy of Hairdressing		64%
124	Adventure Education Limited		63%
125	Anamata		63%
126	Pacific Training Institute		62%
127	SAE Institute		62%

128 Canterbury College of Natural Medicine

,	110	Air New Zealand Ltd (People Devt & Trng)	10%
	111	Elliott Hairdressing Training Centre	10%
,	112	Wellington School of Beauty 2005 Ltd	10%
,	113	Porse ECE Training (NZ) Ltd	10%
	114	ILP Education & Training Ltd	10%
	115	Computer Power Institute	9%
	116	New Zealand Radio Training School	9%
,	117	Travel Careers and Training Limited	8%
,	118	North Shore International Academy	8%
	119	Mr Barber Ltd	8%
	120	Ruben Blades Hairdressing Academy	7%
	121	G and H Training Limited	7%
,	122	Taruna College	7%
,	123	Ellipse Institute	7%
,	124	WellCare Education Ltd	6%
,	125	Northland Hairdressing Training School	6%
,	126	Premier Hairdressing College	6%
,	127	Chubb New Zealand Limited	5%
,	128	Framework Solutions Ltd	5%
	129	New Zealand College of Chinese Medicine	5%
,	130	Community Colleges New Zealand Ltd	4%

	Median	: 66%
108	Workforce Development Limited	65%
110	Alphacrucis Limited	64%
111	Auckland Hotel & Chefs Training School	64%
112	Te Ata Hou Trust	64%
113	Eastbay Rural Ed Activities Prog (REAP)	63%
114	North Shore International Academy	63%
115	International College of Camille	63%
116	NZ Institute of Sport	62%
117	DAS Training Solutions Limited	62%
118	ACTS Auckland City Training School	62%
119	Servilles Academy of Hairdressing	62%
120	Maata Waka Enterprises	62%
121	Avonmore Tertiary Academy	61%
122	New Zealand Management Academies Ltd	61%
123	SAE Institute	61%
124	Martin-Hautus Pacific Peoples Inst	61%
125	Education & Training Consultants	60%
126	Waikato Centre for Herbal Medicine Ltd	60%
127	Premier Hairdressing College	60%
128	Ellipse Institute	60%
129	Elite International	60%

How to read the graphs: 00% 00 Lorem ipsum Organisation Percentage

Disclaimer: The results in this report are generated from data submitted by Tertiary Education Organisations. While efforts have been made to verify the information, the Tertiary Education Commission does not attest to the accuracy or completeness of the results

Report Name: SAE Institute

Date Effective: 1 September, 2010 Report Version: 3



SAE Institute

Organisation Type: Private Training Establishment Year: 2009



This measure shows the proportion of courses in a given year that are successfully completed.



Completion of **Qualifications**

This measure shows the proportion of students in a given year who complete a qualification.



Student Progression to Higher Level Study

This measure shows the proportion of students in a given year who progress to study at a higher level after completing a qualification at levels 1 - 4.



This measure shows the proportion of students in a given year that complete a qualification or re-enrol at the same tertiary education organisation in the following year.

		Median:	74%		Me	dian:	71%
129	Cut Above Academy		71%	129	Polyethnic Institute of Studies		61%
130	Tumahaurangi Trust		71%	130	G and H Training Limited		61%
131	G and H Training Limited		70%	131	National College of Security Personnel		61%
132	CPS Training		70%	132	Laidlaw College		61%
133	Northland Hairdressing Training School		69%	133	CPS Training		60%
134	Ecumenical Board of Theological Studies		69%	133	Palmerston North School of Design		60%
135	The College of Future Learning NZ		69%	135	Quality Education		59%
136	Netcor Campus (NZ Education & Tourism)		69%	136	North Shore International Academy		59%
137	National College of Security Personnel		68%	137	Avonmore Tertiary Academy		59%
138	Fairview Educational Services Limited		68%	138	Fairview Educational Services Limited		58%
139	School of Business Limited		68%	139	Going Places		58%
140	NZ School of Food & Wine		68%	140	AMS Group Training		58%
141	Quantum Learning NZ Ltd		68%	141	Bethlehem Tertiary Institute		57%
142	Maata Waka Enterprises		67%	142	ATC New Zealand		56%
143	International College of Auckland		67%	143	Waikato Institute of Education		55%
144	Trade Education		67%	144	EOS Computer Training Limited		55%
146	Te Kura Motuhake O Te Ataarangi		67%	145	Ag Challenge Ltd		55%
147	The Professional Bar & Restaurant School		66%	146	Waikato School of Hairdressing Limited		55%
148	Waikato Institute for Leisure & Sport		66%	147	Raffles College of Design and Commerce		54%
149	New Zealand Welding School		66%	148	Freelance Animation School Limited		52%
150	Workforce Development Limited		66%	149	Waikato Institute for Leisure & Sport		51%

	wedian:	20%
131	Elite International	4%
132	AMS Group Training	3%
133	Alpha Training and Development Centre	0%
133	Blueprint Centre For Learning	0%
133	International College of Auckland	0%
133	International College of Camille	0%
133	Kyrewood Equestrian Centre	0%
133	Land Based Training Ltd	0%
133	National School of Aesthetics	0%
133	Nelson Technical Institute Ltd	0%
133	NZ Inst of Electrolysis & Beauty Therapy	0%
133	NZ School of Acupuncture & TCM	0%
133	NZ School of Outdoor Studies Limited	0%
133	Plant and Food Research	0%
133	School of Business Limited	0%
133	Success Maker Education Centre	0%
133	The College of Future Learning NZ	0%
133	The NZ School of Travel & Tourism	0%
133	Trade Education	0%
133	Tumahaurangi Trust	0%

		Median:	66%
130	Airways Training Centre		59%
131	Nelson Technical Institute Ltd		59%
132	Tectra Limited		59%
133	Te Whare Wananga O Te Pihopatanga		59%
134	IT Training Limited		58%
135	Waikato Institute of Education		57%
136	Training For You Ltd		57%
137	Waikato Institute for Leisure & Sport		57%
138	Waikato School of Hairdressing Limited		57%
139	Sues Unlimited		57%
140	Anamata		56%
141	Good Shepherd College - Te Hepara Pai		56%
142	New Zealand Welding School		56%
143	Bay of Plenty College of Homeopathy		55%
144	Community Colleges New Zealand Ltd		55%
145	AMS Group Training		55%
146	Pacific Training Institute		55%
147	National College of Security Personnel		53%
148	Agribusiness Training Limited		52%
149	Metro Training Services Limited		52%
150	Te Wananga Whare Tapere O Takitimu		51%

How to read the graphs:						
00	Lorem ipsum	00%				
	Organisation	Percentage				

Disclaimer: The results in this report are generated from data submitted by Tertiary Education Organisations. While efforts have been made to verify the information, the Tertiary Education Commission does not attest to the accuracy or completeness of the results

Report Name: SAE Institute

Date Effective: 1 September, 2010

Report Version: 3 Page Title: Comparative Educational Performance Date/Time Created: 03/09/2010 - 16:41



SAE Institute

Organisation Type: Private Training Establishment Year: 2009



This measure shows the proportion of courses in a given year that are successfully completed.



Completion of Qualifications

This measure shows the proportion of students in a given year who complete a qualification.

	Student Progression Higher Level
ır	This measure shows the proportion of students who progress to study at a higher level after con

in a given year mpleting a qualification at levels 1 - 4.



This measure shows the proportion of students in a given year that complete a qualification or re-enrol at the same tertiary

		Median:	74%			Median:	71%
151	Servilles Academy of Hairdressing		65%	150	Workforce Development Limited		51%
152	Nelson Technical Institute Ltd		64%	151	New Zealand Skydiving School Ltd		50%
153	The Hairdressing College		64%	152	Wellington Catholic Education Centre		50%
154	Going Places		64%	153	Patrick's Hairdressing Training School		50%
155	Adventure Education Limited		64%	154	ů ů		49%
					Martin-Hautus Pacific Peoples Inst		
156	EOS Computer Training Limited		64%	155	Ruben Blades Hairdressing Academy		48%
157	Waikato Institute of Education		64%	156	Gestalt Institute of NZ		46%
158	New Zealand Skydiving School Ltd		63%	157	Advanced Training Academy Limited		46%
159	Success Maker Education Centre		63%	158	Royal Business College		45%
160	Quality Education		63%	159	Te Roopu a lwi o Te Arawa		45%
161	Patrick's Hairdressing Training School		62%	160	School of Business Limited		45%
162	Training For You Ltd		62%	161	Metro Training Services Limited		44%
163	Waikato School of Hairdressing Limited		62%	162	Good Shepherd College - Te Hepara Pai		43%
164	The NZ School of Travel & Tourism		62%	163	Chubb New Zealand Limited		42%
165	Avonmore Tertiary Academy		62%	164	The Hairdressing Academy Ltd		42%
166	BEST Pacific Institute of Education		62%	165	Wellpark College of Natural Therapies		40%
167	AMS Group Training		62%	166	Winters the School of Hairdressing		40%
168	Action Adventure		60%	167	Success Maker Education Centre		39%
169	International Travel College of NZ		60%	168	Te Wananga Takiura		39%
170	Auckland College of Classical Homeopathy		60%	169	The Professional Bar & Restaurant School		39%
171	Aromaflex International Aromatherapy Sch		59%	170	NZ Training Centre		38%

Median: 20%

education organisation in the following year.					
			Median:	66%	
	151	Palmerston North School of Design		50%	
	152	The Learning Connexion Ltd		50%	
	153	Polyethnic Institute of Studies		48%	
	154	Action Adventure		48%	
	155	Advance Training Centres Limited		46%	
	156	Crown Institute of Studies		46%	
	157	Royal Business College		44%	
	157	Te Roopu a lwi o Te Arawa		44%	
	159	Raffles College of Design and Commerce		44%	
	160	Chubb New Zealand Limited		43%	
	161	Going Places		43%	
	162	Aperfield Montessori Trust		43%	
	162	The Hairdressing Academy Ltd		43%	
	164	Ag Challenge Ltd		43%	
	165	Mara Marketing Ltd		43%	
	166	Techtorium NZ Institute of Info Tech		42%	
	167	Tumahaurangi Trust		42%	
	168	Quality Education		41%	
	169	MSL Training Limited		41%	
	170	Quantum Learning NZ Ltd		40%	
	171	Adventure Education Limited		40%	

How to read the graphs: 00% 00 Lorem ipsum Organisation Percentage

Disclaimer: The results in this report are generated from data submitted by Tertiary Education Organisations. While efforts have been made to verify the information, the Tertiary Education Commission does not attest to the accuracy or completeness of the results

Report Name: SAE Institute Date Effective: 1 September, 2010 Report Version: 3



SAE Institute

Organisation Type: Private Training Establishment Year: 2009



This measure shows the proportion of courses in a given year that are successfully completed.



Completion of **Qualifications**

This measure shows the proportion of students in a given year who complete a qualification.



Student Progression to Higher Level Study

This measure shows the proportion of students in a given year who progress to study at a higher level after completing a qualification at levels 1 - 4.



Students Retained in Study

This measure shows the proportion of students in a given year that complete a qualification or re-enrol at the same tertiary education organisation in the following year.

Wicalan. 2070

	0,		
		Median:	66%
172	Aromaflex International Aromatherapy Sch		40%
173	Wellington Catholic Education Centre		39%
174	Winters the School of Hairdressing		38%
175	Institute of Applied Learning Limited		36%
176	ILP Education & Training Ltd		35%
177	Ecumenical Board of Theological Studies		35%
179	Naturopathic College of N Z Ltd		33%
180	Ruben Blades Hairdressing Academy		33%
181	The Professional Bar & Restaurant School		33%
182	Pathways College of Bible & Mission		32%
183	EOS Computer Training Limited		31%
184	Patrick's Hairdressing Training School		30%
185	Stotts Cengage Education		29%
186	The College of Future Learning NZ		25%
187	Practical Education Institute Ltd		25%
188	Success Maker Education Centre		23%
189	Framework Solutions Ltd		21%
190	Auckland College of Classical Homeopathy		20%
191	Directions Appearance Technology Trng		20%
192	Target Education		20%
193	Occupational Safety Management (NZ) Ltd		19%

		Median:	74%			Median:	71%
172	Naturopathic College of N Z Ltd		57%	171	Naturopathic College of N Z Ltd		38%
173	Trinity Methodist Theological College		56%	172	Mara Marketing Ltd		37%
174	The New Zealand College of Massage		55%	173	Bay of Plenty College of Homeopathy		37%
175	Ruben Blades Hairdressing Academy		55%	174	Tumahaurangi Trust		35%
176	Polyethnic Institute of Studies		55%	175	Framework Solutions Ltd		35%
177	Bay of Plenty College of Homeopathy		54%	176	Plant and Food Research		33%
178	Elliott Hairdressing Training Centre		54%	177	Stotts Cengage Education		33%
179	Metro Training Services Limited		53%	178	Crown Institute of Studies		32%
180	Computer Power Institute		53%	179	ILP Education & Training Ltd		31%
181	Royal Business College		52%	180	Practical Education Institute Ltd		29%
182	Winters the School of Hairdressing		52%	181	Sir Edmund Hillary Outdoor Pursuits		26%
183	Practical Education Institute Ltd		49%	182	Target Education		25%
184	Gestalt Institute of NZ		49%	183	The NZ School of Travel & Tourism		25%
185	Te Roopu a Iwi o Te Arawa		48%	184	New Zealand College of Chiropractic		22%
186	Te Whare Wananga O Te Pihopatanga		48%	185	Ellipse Institute		21%
187	Plant and Food Research		47%	186	Ecumenical Board of Theological Studies		19%
188	The Hairdressing Academy Ltd		47%	187	Institute of Applied Learning Limited		18%
189	Framework Solutions Ltd		43%	188	Learning Post Limited		17%
190	Learning Post Limited		42%	189	Auckland College of Classical Homeopathy		17%
191	ILP Education & Training Ltd		42%	190	Education & Training Consultants		15%
192	Crown Institute of Studies		39%	191	Whitireia Performing Arts Company		14%

How to read the graphs:

00 Lorem ipsum 00%

Organisation Percentage

Disclaimer: The results in this report are generated from data submitted by Tertiary Education Organisations. While efforts have been made to verify the information, the Tertiary Education Commission does not attest to the accuracy or completeness of the results.

Report Name: SAE Institute

Date Effective: 1 September, 2010

Report Version: 3 Page Title: Comparative Educational Performance Date/Time Created: 03/09/2010 - 16:41



SAE Institute

Organisation Type: Private Training Establishment





This measure shows the proportion of courses in a given year that are successfully completed.

		Median:	74%
193	Stotts Cengage Education		33%
194	Chubb New Zealand Limited		33%
195	Institute of Applied Learning Limited		31%
196	Advanced Training Academy Limited		26%
197	Mara Marketing Ltd		21%
199	Directions Appearance Technology Trng		0%



This measure shows the proportion of students in a given year who complete a qualification.

	Median:	71%
192	International College of Auckland	10%
193	Te Whare Wānanga o Te Pihopatanga	3%
194	Directions Appearance Technology Trng	0%
194	New Zealand Career College (2010) Ltd	0%
194	Occupational Safety Management (NZ) Ltd	0%
194	Tipu Ora Charitable Trust	0%



This measure shows the proportion of students in a given year who progress to study at a higher level after completing a qualification at levels 1 - 4.



This measure shows the proportion of students in a given year that complete a qualification or re-enrol at the same tertiary education organisation in the following year.

	Median:	66%
195	Learning Post Limited	17%
196	The NZ School of Travel & Tourism	17%
197	International College of Auckland	17%
198	Plant and Food Research	13%
199	Beauty Therapy College of New Zealand	0%
199	ITTI Limited	0%
199	New Zealand Career College 2008 Ltd	0%
199	New Zealand Institute of Education	0%
199	NZ College of Early Childhood Education	0%
199	School of Business Limited	0%

How to read the graphs: 00% 00 Lorem ipsum Organisation Percentage

Disclaimer: The results in this report are generated from data submitted by Tertiary Education Organisations. While efforts have been made to verify the information, the Tertiary Education Commission does not attest to the accuracy or completeness of the results

Report Name: SAE Institute Date Effective: 1 September, 2010 Report Version: 3