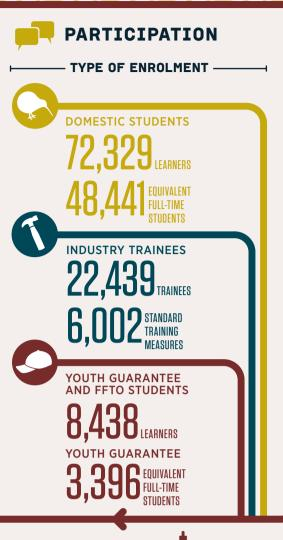
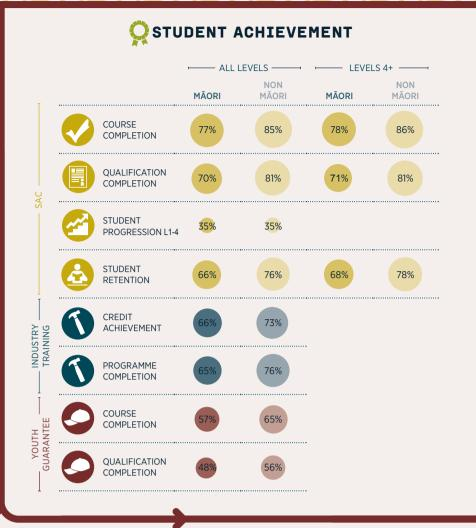
MĀORI IN TERTIARY EDUCATION 2013





MĀORI **DEVELOPMENT**

RESEARCH DEGREE MĀORI KNOWLEDGE AND DEVELOPMENT **COMPLETIONS 2012**

201

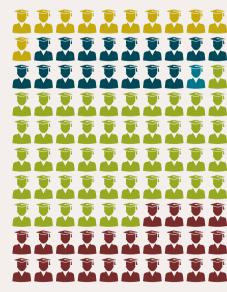
5.50%

WHERE DID STUDENTS Q COME FROM?

-PRIOR EDUCATION LEVEL----

NCEA LEVEL 3 NCEA LEVEL 2 14% **NCEA LEVEL 1 & LOWER** 48% **OTHER** 20%

OVERSEAS 1% PRIOR ACTIVITY



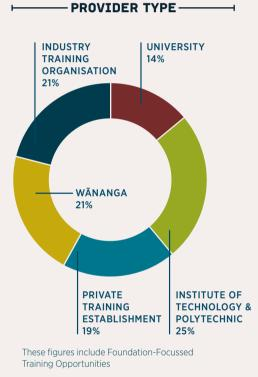
TERTIARY STUDENT SECONDARY SCHOOL 17% **OVERSEAS** 1% **EMPLOYMENT 47**% **NOT IN EMPLOYMENT**

WHERE ARE STUDENTS STUDYING?



EXTRAMURAL <1% **NORTHLAND 5**% **AUCKLAND** 20% **WAIKATO** 10% **BAY OF PLENTY** 11% **GISBORNE 3**% **HAWKES BAY** 4% **TARANAKI** 2% MANAWATU-WANGANUI WELLINGTON 11% **TASMAN** <1% **NELSON MARLBOROUGH** <1% **WEST COAST** <1% **CANTERBURY 5**% **OTAGO** 3% **SOUTHLAND** 1%

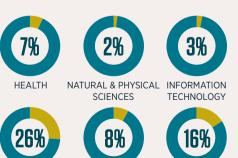
BY REGION -



18%

WHAT ARE STUDENTS STUDYING?

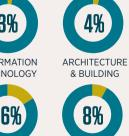
AREA OUTSIDE REGION



EDUCATION

AGRICULTURE,

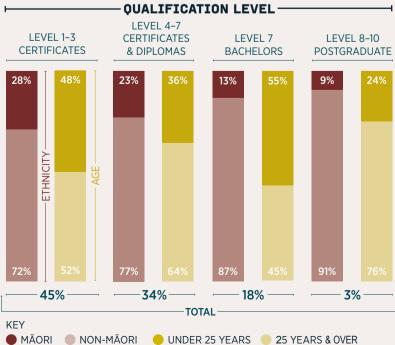
SUBJECT-





MIXED FIELD

PROGRAMMES



& PERSONAL **ENVIRONMENT & RELATED STUDIES** SERVICES These figures exclude Industry Training

Tertiary Education Commission Te Amorangi Mātauranga Matua

SOCIETY &

CULTURE

FOOD, HOSPITALITY

MANAGEMENT

& COMMERCE

ENGINEERING

& RELATED

TECHNOLOGIES