www.tec.govt.nz





### The Private Training Establishment sector

Year: 2014

Fund: Student Achievement Component



Level 1-2 78% Level 3-4 84% Level 5-6 83% Level 7-8 87%


This measure shows the proportion of courses in a given year that are successfully completed.




This measure shows the proportion of students in a given year who complete a qualification.

Level 7-8

Level 9-10



This measure shows the proportion of students in a given year who progress to study at a higher level after completing a qualification at levels 1 - 4.



This measure shows the proportion of students in a given year that complete a qualification or re-enrol at the same tertiary education organisation in the following year.

## About the Private Training Establishment sector Government expectations of the Private Training Establishment sector

In 2014 the TEC funded 244 Private Training Establishments (PTEs) through its Student Achievement Component fund and/or Youth Guarantee fund.

The size and characteristics of PTEs vary. Smaller specialised PTEs may offer a single qualification for fewer than 20 equivalent full-time students (EFTS). The largest PTEs may offer a range of qualifications to over a thousand EFTS. For these reasons comparing PTEs may be difficult.

The government expects PTEs to:

- Work with employers to ensure provision meets employment and industry needs
- Get at-risk young people into a career or further education
- Enable Maori and Pasifika learners to progress from foundation level education to higher levels of learning
- Improve adult literacy and numeracy

#### **Tertiary Education Strategy**

The Tertiary Education Strategy (TES) sets high expectations for TEO performance and attaining better outcomes especially for skills for industry, Maori and Pasifika learners, at risk young people and for adult literacy and numeracy.

Context
---------

Student ethnicity*	* Level of study					
Number of equivalent full- time s	26,767					
Number of students in total:	46,077					

Student ethnicity*		Level of study					
European	53%	Level 1-2	7%				
Maori	29%	Level 3-4	46%				
Pacific	17%	Level 5-6	30%				
Asian	9%	Level 7-8	17%				
Other	4%	Level 9-10	0%				

<sup>\*</sup>Total may exceed 100% as some students identify with more than one ethnicity.

Disclaimer: The results in this report are generated from data submitted by Tertiary Education Organisations. While efforts have been made to verify the information, the Tertiary Education Commission does not attest to the accuracy or completeness of the results.

Report Version: 1
Asset ID: M0001v01





## **EDENZ Colleges Ltd**

Organisation Type: **Private Training Establishment**Year: **2014** Fund: **Student Achievement Component** 



This measure shows the proportion of courses in a given y	ear
that are successfully completed.	




This measure shows the proportion of students in a given year who complete a qualification.



www.tec.govt.nz

This measure shows the proportion of students in a given year who progress to study at a higher level after completing a qualification at levels 1 - 4.

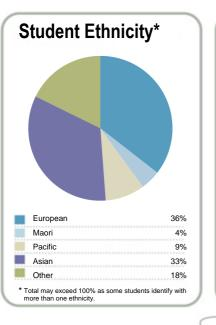


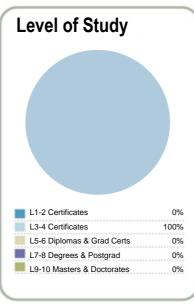
This measure shows the proportion of students in a given year that complete a qualification or re-enrol at the same tertiary education organisation in the following year.

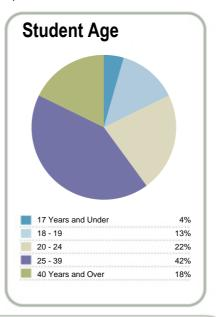
# Context EFTS\*: 11 Students: 23

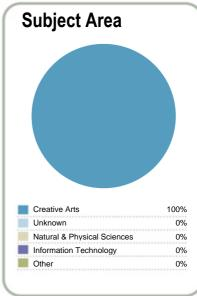
Further information about student characteristics may be available on the organisation's website.

 Number of equivalent full time students.











http://www.edenz.com

Disclaimer: The results in this report are generated from data submitted by Tertiary Education Organisations. While efforts have been made to verify the information, the Tertiary Education Commission does not attest to the accuracy or completeness of the results.





## **EDENZ Colleges Ltd**

Organisation Type: **Private Training Establishment**Year: **2014** Fund: **Student Achievement Component** 



This measure shows the proportion of courses in a given year that are successfully completed.



# Completion of **Qualifications**

This measure shows the proportion of students in a given year who complete a qualification.



# Student Progresssion to Higher Level Study

This measure shows the proportion of students in a given year who progress to study at a higher level after completing a qualification at levels 1 - 4.



This measure shows the proportion of students in a given year that complete a qualification or re-enrol at the same tertiary education organisation in the following year.

	Median:	85%		Media	n: 81%		
1	Community Colleges New Zealand Ltd	100%	1	Airways Training Centre	100%	1	Laidlaw College Incorporated
1	Kyrewood Equestrian Centre Limited	100%	1	AIS St Helens	100%	1	Taranaki Educare
1	New Zealand Training Centre	100%	1	Aromaflex Academy	100%	3	ACG Yoobee School of Design.
1	Safety N Action Limited	100%	1	Community Colleges New Zealand Ltd	100%	3	Hillary Outdoors Education Centres
1	Taranaki Educare	100%	1	CTC Aviation Training (NZ) Limited	100%	5	NZ School of Outdoor Studies Limited
1	Trinity Methodist Theological College	100%	1	Eastwest Coll of Intercultural Studies	100%	6	Whitecliffe College of Arts and Design
7	NZ School of Outdoor Studies Limited	99%	1	English Teaching College	100%	7	Hungry Creek Art and Crafts School
8	CTC Aviation Training (NZ) Limited	99%	1	Good Shepherd College - Te Hepara Pai	100%	8	New Zealand School of Education Limited
9	Peter Minturn (NZ) Goldsmith School	99%	1	Maata Waka Enterprises	100%	9	VETEL
10	College of Law NZ	99%	1	New Zealand College of Chinese Medicine	100%	10	Lifeway College
11	Eastwest Coll of Intercultural Studies	98%	1	New Zealand College of Chiropractic	100%	10	Peter Minturn (NZ) Goldsmith School
12	Techtorium NZ Institute of IT Ltd	98%	1	NZ College of Massage	100%	12	MSL Training Ltd
13	Mr Barber Training Centre	97%	1	Pacific Int Hotel Management School Ltd	100%	13	Praxis
14	Good Shepherd College - Te Hepara Pai	97%	1	Palmerston North School of Design Ltd	100%	14	New Zealand Management Academies
15	New Zealand School of Radio Limited	96%	1	Praxis	100%	15	ACG Tertiary & Careers
16	Institute of Professional Legal Studies	96%	1	Quantum Education Group QT Limited	100%	16	The Learning Connexion Limited
17	New Zealand College of Chiropractic	96%	1	Rangi Ruru Early Childhood College	100%	17	Palmerston North School of Design Ltd
18	New Zealand Skydiving School Ltd	96%	1	Skills 4 Work Incorporated	100%	18	International Travel College of NZ
19	NZ School of Acupuncture & TCM	95%	1	South Pacific Bible College	100%	19	Success Maker Education Centre
20	Evolution School of Holistic Therapies	95%	1	Southern Wings Limited	100%	20	Action Adventure
21	Alpha Training Centre	95%	1	Te Tari Puna Ora O Aotearoa/NZ Childcare	100%	21	Naturopathic College of New Zealand
22	Blueprint for Learning	94%	1	Techtorium NZ Institute of IT Ltd	100%	22	Turanga Ararau
23	Toi Whakaari: NZ Drama School	94%	1	The Learning Connexion Limited	100%	23	Ministry Training College Of Nz
24	Nelson Aviation College	94%	1	Trinity Methodist Theological College	100%	24	Faith Bible College

	Median	: 22%			Median:	75%
1	Laidlaw College Incorporated	80%	1	EDENZ Colleges Ltd		100%
1	Taranaki Educare	80%	1	Manaakitanga Aotearoa Charitable Trust		100%
3	ACG Yoobee School of Design.	78%	1	New Zealand School of Radio Limited		100%
3	Hillary Outdoors Education Centres	78%	1	Rapu Ki Rua Institute		100%
5	NZ School of Outdoor Studies Limited	75%	1	Royal Business College Limited		100%
6	Whitecliffe College of Arts and Design	70%	1	Taranaki Educare		100%
7	Hungry Creek Art and Crafts School	67%	7	NZ School of Outdoor Studies Limited		99%
8	New Zealand School of Education Limited	62%	8	New Zealand College of Chiropractic		98%
9	VETEL	62%	9	College of Law NZ		97%
10	Lifeway College	60%	10	Institute of Professional Legal Studies		97%
10	Peter Minturn (NZ) Goldsmith School	60%	11	Rangi Ruru Early Childhood College		96%
12	MSL Training Ltd	59%	12	Techtorium NZ Institute of IT Ltd		96%
13	Praxis	58%	13	North Shore Language School		96%
14	New Zealand Management Academies	55%	14	Palmerston North School of Design Ltd		95%
15	ACG Tertiary & Careers	55%	14	Peter Minturn (NZ) Goldsmith School		95%
16	The Learning Connexion Limited	54%	16	Mr Barber Training Centre		95%
17	Palmerston North School of Design Ltd	54%	17	The College of Future Learning NZ Ltd		95%
18	International Travel College of NZ	52%	18	EnterpriseMIT		93%
19	Success Maker Education Centre	50%	19	Vineyard College		93%
20	Action Adventure	49%	20	Eastwest Coll of Intercultural Studies		92%
21	Naturopathic College of New Zealand	48%	20	Toi Whakaari: NZ Drama School		92%
22	Turanga Ararau	47%	22	Sir George Seymour College		92%
23	Ministry Training College Of Nz	46%	23	Alpha Training Centre		91%
24	Faith Bible College	45%	24	Kyrewood Equestrian Centre Limited		91%

Disclaimer: The results in this report are generated from data submitted by Tertiary Education Organisations. While efforts have been made to verify the information, the Tertiary Education Commission does not attest to the accuracy or completeness of the results.

Cutoff Type: Closed
Date Effective: 22 June, 2015
Date/Time Created: 17/07/2015 - 15:34

Report Version: 2
Asset ID: M0004v02

Page Title: Educational Performance & Contextual Information





## **EDENZ Colleges Ltd**

Organisation Type: **Private Training Establishment** 

Year: 2014 Fund: Student Achievement Component



This measure shows the proportion of courses in a given year that are successfully completed.



# Completion of **Qualifications**

This measure shows the proportion of students in a given year who complete a qualification.



This measure shows the proportion of students in a given year who progress to study at a higher level after completing a qualification at levels 1 - 4.



This measure shows the proportion of students in a given year that complete a qualification or re-enrol at the same tertiary education organisation in the following year.

								qı
		Median:	85%			Median:	81%	
25	Sir George Seymour College		94%	1	Vineyard College		100%	2
26	English Teaching College		93%	1	Waikato Aero Club (Inc)		100%	2
27	Airways Training Centre		92%	1	Whitecliffe College of Arts and Design		100%	2
28	North Shore Language School		92%	28	New Zealand School of Education Limited		99%	2
29	CPS Training		92%	29	Mr Barber Training Centre		99%	2
30	Pacific Int Hotel Management School Ltd		92%	30	College of Law NZ		99%	3
31	Land Based Training Limited		92%	31	New Zealand Tertiary College Limited		99%	3
32	Harrington\Vaughan Academy of Hairdress		92%	32	Catholic Institute of Aotearoa NZ		98%	3
33	Advance Training Centres		92%	33	Institute of Professional Legal Studies		98%	3
34	Auckland City Training School		91%	34	Sir George Seymour College		98%	3
35	Air New Zealand Aviation Institute		91%	35	EnterpriseMIT		97%	3
36	Pathways Bible and Mission College		91%	36	Training For You Limited		97%	3
37	Ministry Training College Of Nz		91%	37	New Zealand Skydiving School Ltd		97%	3
38	NZ Inst of Electrolysis & Beauty Therapy		91%	38	New Zealand Management Academies		96%	3
39	Waikato Aero Club (Inc)		91%	39	Hungry Creek Art and Crafts School		96%	3
40	The National School of Aesthetics		91%	40	New Zealand School of Radio Limited		96%	3
41	Te Kura Motuhake o Te Ataarangi Inc		91%	41	Laidlaw College Incorporated		96%	4
42	South Pacific Bible College		91%	42	North Shore International Academy (NSIA)		95%	4
43	New Zealand Tertiary College Limited		91%	43	Peter Minturn (NZ) Goldsmith School		95%	4
44	Vineyard College		91%	44	Te Wananga Takiura		94%	4
45	Vet Nurse plus Limited		91%	45	North Shore Language School		92%	4
46	School of Business Ltd		91%	46	Taranaki Educare		92%	4
47	Aperfield Montessori Trust		91%	47	ATC New Zealand		92%	4
48	New Zealand Inst of Fashion Tech Ltd		90%	48	School of Business Ltd		92%	4

		I	Median:	22%	
•	25	Excel Ministries - Performing Arts		45%	
•	26	Sir George Seymour College		44%	
)	27	New Zealand Welding School		41%	
)	28	Tipu Ora		41%	
•	29	NZ College of Massage		39%	
•	30	BEST Pacific Institute of Education Ltd		39%	
•	31	Academy of Diving Trust		38%	
)	32	SENZ Training and Employment Centre		38%	
)	33	New Zealand Inst of Fashion Tech Ltd		37%	
)	34	Auckland City Training School		37%	
)	35	The Hairdressing College		36%	
)	36	Auckland Hotel & Chefs Training School		35%	
•	37	Te Wananga Takiura		35%	
•	38	Servilles Academy Limited		34%	
•	39	Advanced Training Academy Limited		33%	
•	39	Waikato School of Hairdressing Limited		33%	
•	41	Academy Group (NZ) Limited		33%	
)	42	Corporate Academy Group		32%	
•	43	Quantum Education Group ES Ltd		31%	
•	44	National Council of YMCAs of New Zealand		30%	
•	45	Elite Int School Of Beauty Therapy		30%	
•	46	The Cut Above Academy Limited		30%	
•	47	Martin-Hautus		30%	
)	48	Harrington\Vaughan Academy of Hairdress		30%	

euu	cation organisation in the following year.		
		Median:	75%
25	Patricks School of Hairdressing Limited		90%
26	NZ Inst of Electrolysis & Beauty Therapy		90%
27	South Seas Film & Television School Ltd		90%
28	Academy of Diving Trust		90%
29	School of Business Ltd		89%
30	People Potential Limited		89%
31	International Pacific College NZ		89%
32	Land Based Training Limited		89%
33	Auckland City Training School		89%
34	Tipu Ora		88%
35	Taruna College		88%
36	Te Tari Puna Ora O Aotearoa/NZ Childcare		87%
37	Animation College New Zealand Limited		87%
38	Excel Ministries - Performing Arts		87%
39	Ashton Warner Nanny Academy		87%
40	Queenstown Resort College		87%
41	ACG Tertiary & Careers		86%
42	Hawk Enterprises Ltd		86%
42	Nelson Aviation College		86%
44	Pathways Bible and Mission College		85%
45	The Cut Above Academy Limited		85%
46	Ministry Training College Of Nz		85%
47	Faith Bible College		84%
48	Tectra Limited		84%

Disclaimer: The results in this report are generated from data submitted by Tertiary Education Organisations. While efforts have been made to verify the information, the Tertiary Education Commission does not attest to the accuracy or completeness of the results.

Cutoff Type: Closed Date Effective: 22 June, 2015 Date/Time Created: 17/07/2015 - 15:34

Report Version: 2
Asset ID: M0004v02

Page Title: Educational Performance & Contextual Information





# **EDENZ Colleges Ltd**

Organisation Type: Private Training Establishment

Year: **2014** Fund: Student Achievement Component



Report Version: 2

Asset ID: M0004v02

This measure shows the proportion of courses in a given year that are successfully completed.



#### Completion of **Qualifications**

This measure shows the proportion of students in a given year who complete a qualification.



This measure shows the proportion of students in a given year who progress to study at a higher level after completing a qualification at levels 1 - 4.



This measure shows the proportion of students in a given year that complete a qualification or re-enrol at the same tertiary education organisation in the following year.

> Median: 75% 84% 84% 84% 84% 83%

> > 83% 83% 82%

> > 82% 82%

82%

81%

81% 81% 81% 81% 81%

81%

80%

	Median:	85%		Med	ian: 81	%	
40			40				40 470 4
49	NZ Graduate School of Education Limited	90%	49	Waikato Institute for Leisure and Sport			49 ATC New Zealand
50	Te Tari Puna Ora O Aotearoa/NZ Childcare	90%	50	Land Based Training Limited	92	2%	50 Future Skills Academy Limited
51	Rangi Ruru Early Childhood College	90%	51	Air New Zealand Aviation Institute	92	2%	51 Advance Training Centres
52	Ashton Warner Nanny Academy	90%	52	East Auckland Performing Arts Limited	92	2%	52 Tectra Limited
53	South Seas Film & Television School Ltd	90%	53	AMS Group Training	92	2%	53 Solomon Group
54	New Zealand Management Academies	89%	54	Tectra Limited	91	1%	New Zealand Institute of Sport
55	MSL Training Ltd	89%	55	The Hairdressing College	91	1%	55 ITTI
56	Polyethnic Institute of Studies	89%	56	Academy of Diving Trust	91	1%	NZ Institute of Education 2007 Lim
57	Whitecliffe College of Arts and Design	89%	57	Porse Education & Training	91	1%	57 Manaakitanga Aotearoa Charitable
58	NZ Institute of Education 2007 Limited	89%	58	Blueprint for Learning	90	)%	58 Hair to Train
59	Carey Baptist College	89%	59	Evolution School of Holistic Therapies	90	)%	59 Design and Arts College of NZ Ltd
60	Te Wananga Takiura	89%	60	Wellpark College	90	)%	60 Agriculture New Zealand
61	Waikato Institute for Leisure and Sport	89%	61	Queens Academic Group Limited	90	)%	60 Evolution School of Holistic Thera
62	Taratahi Agricultural Training Centre	88%	62	Advance Training Centres	90	)%	60 Pacific Training Institute (PTI)
63	NZ College of Massage	88%	63	NZ Inst of Electrolysis & Beauty Therapy	90	)%	63 Quantum Education Group Limited
64	Nelson Technical Institute Ltd	88%	64	CPS Training	89	9%	64 Nelson Technical Institute Ltd
65	Tectra Limited	88%	65	Ashton Warner Nanny Academy	89	9%	64 Waikato Institute for Leisure and S
66	Palmerston North School of Design Ltd	88%	66	The National School of Aesthetics	89	9%	66 Whitireia New Zealand Limited
67	Catholic Institute of Aotearoa NZ	88%	67	South Seas Film & Television School Ltd	89	9%	67 Land Based Training Limited
68	Air Hawke's Bay Ltd	88%	68	Wellcare Education Limited	88	3%	68 Crown Institute of Studies
69	Praxis	88%	69	Workforce Development Limited	88	3%	69 Onsite Education
70	Academy of Diving Trust	88%	70	Ministry Training College Of Nz	88	3%	70 EDENZ Colleges Ltd
71	Laidlaw College Incorporated	87%	71	Turanga Ararau	87	7%	71 Avonmore Tertiary Institute
72	Animation College New Zealand Limited	87%	72	Toi Whakaari: NZ Drama School	87	7%	72 Te Kohanga Reo National Trust B

	Me	dian:	22%		
49	ATC New Zealand		28%	49	NZ School of Food and Wine Ltd
50	Future Skills Academy Limited		28%	50	HLC
51	Advance Training Centres		28%	51	Air Hawke's Bay Ltd
52	Tectra Limited		28%	51	New Zealand Training Centre
53	Solomon Group		27%	53	Advanced Training Academy Limited
54	New Zealand Institute of Sport		27%	53	South Pacific Bible College
55	ITTI		27%	55	New Zealand Tertiary College Limited
55	NZ Institute of Education 2007 Limited		27%	56	Quantum Education Group QT Limited
57	Manaakitanga Aotearoa Charitable Trust		26%	57	ACG Yoobee School of Design.
58	Hair to Train		26%	58	Blueprint for Learning
59	Design and Arts College of NZ Ltd		26%	59	NZ School of Acupuncture & TCM
60	Agriculture New Zealand		25%	60	Porse Education & Training
60	Evolution School of Holistic Therapies		25%	61	CPS Training
60	Pacific Training Institute (PTI)		25%	62	Waikato Institute for Leisure and Sport
63	Quantum Education Group Limited		25%	63	Sue's Computer Training Company
64	Nelson Technical Institute Ltd		24%	64	NZ Graduate School of Education Limited
64	Waikato Institute for Leisure and Sport		24%	65	Academy Group (NZ) Limited
66	Whitireia New Zealand Limited		23%	66	Skills Update Training Institute
67	Land Based Training Limited		23%	67	New Zealand Institute of Sport
68	Crown Institute of Studies		23%	68	New Zealand College of Chinese Medicine
69	Onsite Education		22%	69	AIS St Helens
70	EDENZ Colleges Ltd		22%	70	AMS Group Training
71	Avonmore Tertiary Institute		21%	71	Pacific Int Hotel Management School Ltd
72	Te Kohanga Reo National Trust Board		21%	72	Good Shepherd College - Te Hepara Pai

Disclaimer: The results in this report are generated from data submitted by Tertiary Education Organisations. While efforts have been made to verify the information, the Tertiary Education Commission does not attest to the accuracy or completeness of the results.

Report Name: TEC-007286-2014-G001-Educational Performance Indicators-20150622 closed SAC.pdf Page Title: Educational Performance & Contextual Information Date/Time Created: 17/07/2015 - 15:34

Cutoff Type: Closed Date Effective: 22 June, 2015





# **EDENZ Colleges Ltd**

Organisation Type: Private Training Establishment Year: 2014 Fund: Student Achievement Component



Asset ID: M0004v02

This measure shows the proportion of courses in a given year that are successfully completed.



#### Completion of Qualifications

This measure shows the proportion of students in a given year who complete a qualification.



This measure shows the proportion of students in a given year who progress to study at a higher level after completing a qualification at levels 1 - 4.



This measure shows the proportion of students in a given year that complete a qualification or re-enrol at the same tertiary education organisation in the following year. Trinity Methodist Theological College 80%

							quan	noation at iov
	Median	n: 85%			Median:	81%		
73	Martin-Hautus	87%	73	Waikato Institute of Education		86%	73	Cornerstone E
74	Media Design School Limited	87%	74	International Travel College of NZ		86%	74	People Potent
75	Te Wananga Whare Tapere O Takitimu	87%	75	Academy Group (NZ) Limited		85%	75	Training For Y
76	Porse Education & Training	87%	76	Alpha Training Centre		85%	76	AIS St Helens
77	Samala Robinson Academy Ltd	86%	77	Vet Nurse plus Limited		84%	76	Blueprint for L
78	Hungry Creek Art and Crafts School	86%	78	People Potential Limited		84%	78	Quantum Edu
79	Servilles Academy Limited	86%	79	NZ Institute of Education 2007 Limited		84%	79	Taratahi Agric
80	New Zealand Institute of Sport	86%	80	EDENZ Colleges Ltd		84%	80	Elliott Hairdres
81	AIS St Helens	86%	81	Polyethnic Institute of Studies		84%	81	Workforce De
82	Solomon Group	86%	82	Harrington\Vaughan Academy of Hairdress		84%	82	Vineyard Colle
83	Hawk Enterprises Ltd	86%	83	SAE Institute		83%	83	English Teach
84	Faith Bible College	86%	84	Queenstown Resort College		83%	84	EastBay Rura
85	Academy Group (NZ) Limited	86%	85	MSL Training Ltd		83%	84	KAAT Trust
86	Turanga Ararau	86%	86	New Zealand Institute of Sport		83%	84	Lotus Holistic
87	Aromaflex Academy	85%	87	Avonmore Tertiary Institute		82%	84	The College o
88	New Zealand College of Chinese Medicine	85%	88	NZ Graduate School of Education Limited		82%	88	Samala Robin
89	EnterpriseMIT	85%	89	Servilles Academy Limited		82%	89	DAS Internation
90	People Potential Limited	85%	90	Solomon Group		82%	90	Patricks Scho
91	Success Maker Education Centre	85%	91	NZ School of Outdoor Studies Limited		82%	91	The Hairdress
92	Bethlehem Institute Limited	85%	92	South Pacific College of Natural Medicin		81%	92	International C
93	Queens Academic Group Limited	85%	93	Bethlehem Institute Limited		81%	93	The Professio
94	ACG Tertiary & Careers	85%	94	Auckland City Training School		81%	94	Netcor Campu
95	Design and Arts College of NZ Ltd	85%	95	Netcor Campus (NZ Education & Tourism)		80%	95	Alphacrucis In
96	Quantum Education Group Limited	85%	96	Premier Hairdressing Academy		80%	96	Polyethnic Ins

		Median:	22%	
73	Cornerstone Education		20%	72
74	People Potential Limited		19%	74
75	Training For You Limited		19%	75
76	AIS St Helens		19%	76
76	Blueprint for Learning		19%	77
78	Quantum Education Group QT Limited		19%	78
79	Taratahi Agricultural Training Centre		18%	79
80	Elliott Hairdressing Training Centre Ltd		18%	80
81	Workforce Development Limited		18%	81
82	Vineyard College		18%	81
83	English Teaching College		17%	83
84	EastBay Rural Education Activities Inc.		17%	84
84	KAAT Trust		17%	85
84	Lotus Holistic Centre		17%	86
84	The College of Future Learning NZ Ltd		17%	87
88	Samala Robinson Academy Ltd		17%	88
89	DAS International Academy		16%	89
90	Patricks School of Hairdressing Limited		16%	90
91	The Hairdressing Academy & Col of Beauty		14%	90
92	International College of Camille		14%	92
93	The Professional Bar & Restaurant School		14%	93
94	Netcor Campus (NZ Education & Tourism)		12%	94
95	Alphacrucis International College		11%	95
96	Polyethnic Institute of Studies		11%	96

Skills 4 Work Incorporated 80% 80% Media Design School Limited Waikato School of Hairdressing Limited 80% 80% MSL Training Ltd New Zealand Inst of Fashion Tech Ltd 80% Bethlehem Institute Limited 80% NZ College of Massage 79% International Aviation Academy of NZ Ltd 79% The National School of Aesthetics 79% Harrington\Vaughan Academy of Hairdress 79% Servilles Academy Limited 78% South Pacific College of Natural Medicin 78% Aronui Technical Training Centre 78% NZ Institute of Education 2007 Limited 78% Premier Hairdressing Academy 77% Corporate Academy Group East Auckland Performing Arts Limited 77% Praxis 77% Laidlaw College Incorporated 77% Auckland Hotel & Chefs Training School 77% Agriculture New Zealand New Zealand Skydiving School Ltd 76% Te Kura Motuhake o Te Ataarangi Inc

Disclaimer: The results in this report are generated from data submitted by Tertiary Education Organisations. While efforts have been made to verify the information, the Tertiary Education Commission does not attest to the accuracy or completeness of the results.





## **EDENZ Colleges Ltd**

Organisation Type: Private Training Establishment

Year: 2014 Fund: Student Achievement Component



This measure shows the proportion of courses in a given year that are successfully completed.



# Completion of **Qualifications**

This measure shows the proportion of students in a given year who complete a qualification.



# Student Progresssion to Higher Level Study

This measure shows the proportion of students in a given year who progress to study at a higher level after completing a qualification at levels 1 - 4.



This measure shows the proportion of students in a given year that complete a qualification or re-enrol at the same tertiary education organisation in the following year.

	• •						quali	fication at levels 1 - 4.	Ū		edu	cation organisation in the following year.	•	
	Median:	85%		ı	Median:	81%		N	ledian:	22%			Median:	75%
97	Quantum Education Group QT Limited	84%	97	Nelson Technical Institute Ltd		80%	97	Porse Education & Training		10%	97	The Hairdressing College		76%
98	New Zealand School of Education Limited	84%	98	ACG Tertiary & Careers		79%	98	Te Ata Hou Trust		10%	98	Air New Zealand Aviation Institute		76%
99	The Cut Above Academy Limited	84%	99	The Cut Above Academy Limited		79%	99	Air New Zealand Aviation Institute		10%	99	Te Wananga Takiura		76%
100	Ardmore Flying School	84%	100	Faith Bible College		78%	100	HLC		10%	100	ІТТІ		76%
101	Tipu Ora	84%	101	Tipu Ora		78%	101	Agribusiness Training Limited		9%	101	Whitecliffe College of Arts and Design		76%
102	The College of Future Learning NZ Ltd	84%	102	HLC		78%	102	Rapu Ki Rua Institute		9%	102	International College of Camille		76%
103	AMS Group Training	84%	103	Taruna College		78%	103	North Shore Language School		8%	103	Airways Training Centre		75%
104	Taruna College	84%	104	NZ School of Food and Wine Ltd		78%	104	National College of Security Personnel		8%	103	Anamata PTE - Whakatane		75%
105	International Aviation Academy of NZ Ltd	84%	105	Design and Arts College of NZ Ltd		77%	105	Aronui Technical Training Centre		7%	103	CTC Aviation Training (NZ) Limited		75%
106	Crown Institute of Studies	84%	106	Agriculture New Zealand		77%	106	EnterpriseMIT		7%	103	ICL Business School		75%
107	North Shore International Academy (NSIA)	83%	107	G & H Training		76%	107	NZ Inst of Electrolysis & Beauty Therapy		7%	103	Maata Waka Enterprises		75%
108	Waikato Institute of Education	83%	108	New Zealand Inst of Fashion Tech Ltd		76%	108	New Zealand School of Radio Limited		7%	103	Netcor Campus (NZ Education & Tourism)		75%
109	Onsite Education	83%	109	Sue's Computer Training Company		76%	109	Alpha Training Centre		6%	109	Turanga Ararau		75%
110	Premier Hairdressing Academy	83%	110	The Professional Bar & Restaurant School		76%	110	Premier Hairdressing Academy		6%	110	Polyethnic Institute of Studies		75%
111	Construction Trade Training Unit	83%	111	ACG Yoobee School of Design.		76%	111	Fairview Educational Services Limited		6%	111	Wellpark College		74%
112	Sue's Computer Training Company	82%	112	International College of Camille		75%	111	Travel Careers & Training Limited		6%	112	Quantum Education Group Limited		74%
113	Quantum Education Group ES Ltd	82%	113	ІТТІ		75%	113	Community Colleges New Zealand Ltd		6%	113	Southern Wings Limited		74%
114	The Learning Connexion Limited	82%	114	Onsite Education		75%	114	School of Business Ltd		5%	114	Hillary Outdoors Education Centres		74%
115	HLC	82%	115	Excel Ministries - Performing Arts		74%	115	Mara Marketing Limited		4%	115	International Travel College of NZ		74%
116	International Travel College of NZ	82%	116	The College of Future Learning NZ Ltd		74%	116	Ag Challenge Limited		4%	116	Training For You Limited		73%
117	South Pacific College of Natural Medicin	82%	117	Nelson Aviation College		73%	117	Wellcare Education Limited		4%	117	Evolution School of Holistic Therapies		73%
118	HFT Limited	82%	118	Fairview Educational Services Limited		73%	118	AMS Group Training		3%	118	Elite Int School Of Beauty Therapy		73%
119	Skills 4 Work Incorporated	82%	119	Martin-Hautus		73%	119	Mr Barber Training Centre		3%	119	Te Roopu A Iwi o Te Arawa		73%
120	East Auckland Performing Arts Limited	82%	120	NZ School of Acupuncture & TCM		72%	120	Taruna College		2%	120	Advance Training Centres		73%

Disclaimer: The results in this report are generated from data submitted by Tertiary Education Organisations. While efforts have been made to verify the information, the Tertiary Education Commission does not attest to the accuracy or completeness of the results.

Report Name: TEC-007286-2014-G001-Educational\_Performance\_Indicators-20150622\_closed\_SAC.pdf

Report Version: 2

Asset ID: M0004v02

Page Title: Educational Performance & Contextual Information





# **EDENZ Colleges Ltd**

Organisation Type: Private Training Establishment Year: 2014 Fund: Student Achievement Component



121 International College of Camille

124 Maata Waka Enterprises Queenstown Resort College 126 Skills Update Training Institute

ICL Business School Wellpark College 138 ATC New Zealand Southern Wings Limited 140 Training For You Limited

Workforce Development Limited 142 Agriculture New Zealand 143 NZ School of Food and Wine Ltd 144 EDENZ Colleges Ltd

123 Bay of Plenty College of Homeopathy Ltd

Netcor Campus (NZ Education & Tourism) New Zealand Playcentre Federation Inc Fairview Educational Services Limited Agribusiness Training Limited Royal Business College Limited Wellcare Education Limited International Pacific College NZ 135 The Hairdressing Academy & Col of Beauty

122 Lifeway College

127 SAE Institute

This measure shows the proportion of courses in a given year that are successfully completed.



#### Completion of Qualifications

This measure shows the proportion of students in a given year who complete a qualification.

Median:	85%		Med	dian:	81%
	82%	121	Quantum Education Group Limited		72%
	81%	122	Target Education		72%
	81%	123	Animation College New Zealand Limited		72%
	81%	124	Hair to Train		72%
	81%	125	International Pacific College NZ		72%
	81%	126	Agribusiness Training Limited		71%
	81%	127	Samala Robinson Academy Ltd		71%
	81%	128	HFT Limited		70%
	80%	129	Waikato School of Hairdressing Limited		70%
	80%	130	Carey Baptist College		70%
	80%	131	Te Kohanga Reo National Trust Board		70%
	80%	132	Aronui Technical Training Centre		69%
	80%	133	Taratahi Agricultural Training Centre		69%
	80%	134	Auckland Hotel & Chefs Training School		68%
	80%	135	Cornerstone Education		67%
	80%	136	BEST Pacific Institute of Education Ltd		67%
	80%	137	Elliott Hairdressing Training Centre Ltd		67%
	79%	138	The Hairdressing Academy & Col of Beauty		67%
	79%	139	Elite Int School Of Beauty Therapy		67%
	79%	140	Corporate Academy Group		67%
	78%	141	Lifeway College		65%
	78%	142	New Zealand Welding School		65%
	78%	143	International Aviation Academy of NZ Ltd		65%
	78%	144	Crown Institute of Studies		65%



This measure shows the proportion of students in a given year who progress to study at a higher level after completing a qualification at levels 1 - 4.

•			Median:	22%
Ď	121	G & H Training		2%
ó	122	Safety N Action Limited		2%
Ď	123	Construction Trade Training Unit		1%
Ď	124	Alphacrucis Limited		0%
Ď	124	Aromaflex Academy		0%
Ď	124	Ashton Warner Nanny Academy		0%
Ď	124	Kyrewood Equestrian Centre Limited		0%
Ď	124	New Zealand College of Chinese Medicine		0%
Ď	124	NZ School of Food and Wine Ltd		0%
Ď	124	Sue's Computer Training Company		0%
Ď	124	Target Education		0%
Ď	124	Te Kura Motuhake o Te Ataarangi Inc		0%
Ď	124	Te Roopu A Iwi o Te Arawa		0%
Ď	124	The National School of Aesthetics		0%
Ď	124	Trade Education Limited		0%
ó	124	Waikato Institute of Education		0%



This measure shows the proportion of students in a given year that complete a qualification or re-enrol at the same tertiary

edu	cation organisation in the following year.		
		Median:	75%
121	ATC New Zealand		73%
122	Vet Nurse plus Limited		72%
123	EastBay Rural Education Activities Inc.		72%
124	Martin-Hautus		72%
125	Avonmore Tertiary Institute		72%
126	New Zealand School of Education Limited		72%
127	Design and Arts College of NZ Ltd		71%
127	Fairview Educational Services Limited		71%
129	Solomon Group		71%
130	Hair to Train		70%
131	New Zealand Management Academies		70%
132	Onsite Education		70%
133	SAE Institute		69%
134	The Learning Connexion Limited		69%
135	Workforce Development Limited		69%
136	Aperfield Montessori Trust		69%
136	North Shore International Academy (NSIA)		69%
138	Queens Academic Group Limited		68%
139	Cornerstone Education		68%
140	Nelson Technical Institute Ltd		68%
141	Hungry Creek Art and Crafts School		68%
141	Waikato Institute of Education		68%
143	New Zealand Welding School		68%
144	Safety N Action Limited		67%

Disclaimer: The results in this report are generated from data submitted by Tertiary Education Organisations. While efforts have been made to verify the information, the Tertiary Education Commission does not attest to the accuracy or completeness of the results.

Report Name: TEC-007286-2014-G001-Educational Performance Indicators-20150622 closed SAC.pdf Report Version: 2 Page Title: Educational Performance & Contextual Information Asset ID: M0004v02





## **EDENZ Colleges Ltd**

Organisation Type: Private Training Establishment Year: 2014 Fund: Student Achievement Component



This measure shows the proportion of courses in a given year that are successfully completed.



#### Completion of Qualifications

This measure shows the proportion of students in a given year who complete a qualification.

		Median:	85%			Median:	81%
145	DAS International Academy		78%	145	Aperfield Montessori Trust		64%
146	National College of Security Personnel		78%	146	Ag Challenge Limited		63%
147	Naturopathic College of New Zealand		78%	147	Royal Business College Limited		63%
148	Lotus Holistic Centre		77%	148	Media Design School Limited		63%
149	Cornerstone Education		77%	149	EastBay Rural Education Activities Inc.		61%
150	Trade Education Limited		77%	150	Pacific Training Institute (PTI)		61%
151	Target Education		77%	151	Naturopathic College of New Zealand		60%
152	Whitireia New Zealand Limited		77%	152	DAS International Academy		60%
153	Alphacrucis International College		77%	153	Whitireia New Zealand Limited		59%
154	G & H Training		76%	154	Bay of Plenty College of Homeopathy Ltd		59%
155	Avonmore Tertiary Institute		76%	155	Te Wananga Whare Tapere O Takitimu		58%
156	Hair to Train		76%	156	NZ College of Early Childhood Education		57%
157	Te Kohanga Reo National Trust Board		76%	157	Lotus Holistic Centre		56%
158	BEST Pacific Institute of Education Ltd		76%	158	Patricks School of Hairdressing Limited		55%
159	Elite Int School Of Beauty Therapy		75%	159	SENZ Training and Employment Centre		55%
160	New Zealand Welding School		75%	160	Te Kura Motuhake o Te Ataarangi Inc		55%
161	Elliott Hairdressing Training Centre Ltd		75%	160	Te Roopu A Iwi o Te Arawa		55%
162	ACG Yoobee School of Design.		75%	162	Future Skills Academy Limited		54%
163	ІТТІ		75%	163	New Zealand Training Centre		53%
164	The Hairdressing College		75%	164	VETEL		50%
165	Excel Ministries - Performing Arts		74%	165	National College of Security Personnel		50%
166	Literacy Aotearoa		74%	166	Quantum Education Group ES Ltd		50%
167	Waikato School of Hairdressing Limited		73%	167	Success Maker Education Centre		48%
168	The Professional Bar & Restaurant School		73%	168	Alphacrucis International College		47%



This measure shows the proportion of students in a given year who progress to study at a higher level after completing a qualification at levels 1 - 4.



This measure shows the proportion of students in a given year that complete a qualification or re-enrol at the same tertiary education organisation in the following year.

Median: 75% Ag Challenge Limited 67% G & H Training 67% The Hairdressing Academy & Col of Beauty 67% Construction Trade Training Unit 66% 66% Agribusiness Training Limited Wellcare Education Limited Alphacrucis International College 66% Carey Baptist College 66% Raffles College of Design and Commerce 66% VETEL 65% Gestalt Institute of NZ 65% Crown Institute of Studies 65% Future Skills Academy Limited 65% Bay of Plenty College of Homeopathy Ltd 65% Lotus Holistic Centre 64% Ardmore Flying School 63% Te Kohanga Reo National Trust Board 63% Whitireia New Zealand Limited 63% Samala Robinson Academy Ltd 63% Lifeway College SENZ Training and Employment Centre 61% NZ College of Early Childhood Education DAS International Academy Mara Marketing Limited

Disclaimer: The results in this report are generated from data submitted by Tertiary Education Organisations. While efforts have been made to verify the information, the Tertiary Education Commission does not attest to the accuracy or completeness of the results.

Report Name: TEC-007286-2014-G001-Educational Performance Indicators-20150622 closed SAC.pdf Report Version: 2 Page Title: Educational Performance & Contextual Information Asset ID: M0004v02





# **EDENZ Colleges Ltd**

Organisation Type: Private Training Establishment Year: 2014 Fund: Student Achievement Component



This measure shows the proportion of courses in a given year that are successfully completed.



#### Completion of Qualifications

This measure shows the proportion of students in a given year who complete a qualification.

		Median:	85%			Median:	81%
169	Patricks School of Hairdressing Limited		73%	169	Skills Update Training Institute		47%
170	Corporate Academy Group		72%	170	Air Hawke's Bay Ltd		47%
171	Ag Challenge Limited		72%	171	Safety N Action Limited		45%
172	Auckland Hotel & Chefs Training School		71%	172	ICL Business School		43%
173	Aronui Technical Training Centre		71%	173	Anamata PTE - Whakatane		40%
174	Anamata PTE - Whakatane		70%	174	Literacy Aotearoa		40%
175	Te Roopu A Iwi o Te Arawa		70%	175	Hawk Enterprises Ltd		39%
176	NZ College of Early Childhood Education		69%	176	Construction Trade Training Unit		38%
177	Future Skills Academy Limited		66%	177	Manaakitanga Aotearoa Charitable Trust		34%
178	Hillary Outdoors Education Centres		65%	178	Kyrewood Equestrian Centre Limited		25%
179	Pacific Training Institute (PTI)		64%	179	Hillary Outdoors Education Centres		23%
180	VETEL		61%	180	National Council of YMCAs of New Zealand		21%
181	EastBay Rural Education Activities Inc.		57%	181	Ardmore Flying School		20%
182	SENZ Training and Employment Centre		55%	182	Mara Marketing Limited		14%
183	Manaakitanga Aotearoa Charitable Trust		47%	183	Action Adventure		
184	Te Ata Hou Trust		41%	183	Advanced Training Academy Limited		
185	Mara Marketing Limited		38%	183	Computer Power (NZ) Ltd (Spherion)		
186	National Council of YMCAs of New Zealand		32%	183	KAAT Trust		
187	Computer Power (NZ) Ltd (Spherion)		4%	183	New Zealand Playcentre Federation Inc		
188	Action Adventure		0%	183	Pathways Bible and Mission College		
188	Advanced Training Academy Limited		0%	183	Te Ata Hou Trust		
188	KAAT Trust		0%	183	Trade Education Limited		



This measure shows the proportion of students in a given year who progress to study at a higher level after completing a qualification at levels 1 - 4.



This measure shows the proportion of students in a given year that complete a qualification or re-enrol at the same tertiary education organisation in the following year.

Median: 75% Taratahi Agricultural Training Centre 58% HFT Limited 57% Catholic Institute of Aotearoa NZ 57% Te Wananga Whare Tapere O Takitimu 57% Quantum Education Group ES Ltd 55% Elliott Hairdressing Training Centre Ltd Aromaflex Academy 55% Community Colleges New Zealand Ltd 54% The Professional Bar & Restaurant School 54% National College of Security Personnel 52% Trade Education Limited 47% **English Teaching College** 46% Te Ata Hou Trust 45% Action Adventure 45% **KAAT Trust** 44% Target Education 43% 43% Naturopathic College of New Zealand National Council of YMCAs of New Zealand 42% Pacific Training Institute (PTI) 40% BEST Pacific Institute of Education Ltd 39% Literacy Aotearoa 39% Success Maker Education Centre Alphacrucis Limited 30% 192 Waikato Aero Club (Inc)

Disclaimer: The results in this report are generated from data submitted by Tertiary Education Organisations. While efforts have been made to verify the information, the Tertiary Education Commission does not attest to the accuracy or completeness of the results.

Report Name: TEC-007286-2014-G001-Educational Performance Indicators-20150622 closed SAC.pdf Report Version: 2 Asset ID: M0004v02





## **EDENZ Colleges Ltd**

Organisation Type: Private Training Establishment

Year: **2014** Fund: Student Achievement Component



This measure shows the proportion of courses in a given year that are successfully completed.

Median: 85%



This measure shows the proportion of students in a given year who complete a qualification.

Median: 81%



This measure shows the proportion of students in a given year who progress to study at a higher level after completing a qualification at levels 1 - 4.



This measure shows the proportion of students in a given year that complete a qualification or re-enrol at the same tertiary education organisation in the following year.

	Wedan	. /5%
193	New Zealand Playcentre Federation Inc	18%
194	Travel Careers & Training Limited	6%
195	AMES Training and Resource Centre Ltd	0%
195	Computer Power (NZ) Ltd (Spherion)	0%
195	Ecumenical Board of Theological Studies	0%
195	Ellipse Institute	0%
195	Mahurangi Technical Institute	0%
195	Metro Training Services (MTS)	0%
195	Plant & Food Research	0%
195	Te Kotahitanga Training	0%
195	The Film School	0%
195	The NZ School of Travel & Tourism	0%

Disclaimer: The results in this report are generated from data submitted by Tertiary Education Organisations. While efforts have been made to verify the information, the Tertiary Education Commission does not attest to the accuracy or completeness of the results.

Report Name: TEC-007286-2014-G001-Educational Performance Indicators-20150622 closed SAC.pdf Report Version: 2 Page Title: Educational Performance & Contextual Information Asset ID: M0004v02 Date/Time Created: 17/07/2015 - 15:34

Cutoff Type: Closed Date Effective: 22 June, 2015