www.tec.govt.nz





The Private Training Establishment sector

Year: 2014

Fund: Student Achievement Component



 Level 1-2
 78%

 Level 3-4
 84%


 Level 5-6
 83%

 Level 7-8
 87%


This measure shows the proportion of courses in a given year that are successfully completed.



This measure shows the proportion of students in a given year who complete a qualification.



This measure shows the proportion of students in a given year who progress to study at a higher level after completing a qualification at levels 1 - 4.



This measure shows the proportion of students in a given year that complete a qualification or re-enrol at the same tertiary education organisation in the following year.

About the Private Training Establishment sector Government expectations of the Private Training Establishment sector

In 2014 the TEC funded 244 Private Training Establishments (PTEs) through its Student Achievement Component fund and/or Youth Guarantee fund.

The size and characteristics of PTEs vary. Smaller specialised PTEs may offer a single qualification for fewer than 20 equivalent full-time students (EFTS). The largest PTEs may offer a range of qualifications to over a thousand EFTS. For these reasons comparing PTEs may be difficult.

The government expects PTEs to:

- Work with employers to ensure provision meets employment and industry needs
- Get at-risk young people into a career or further education
- Enable Maori and Pasifika learners to progress from foundation level education to higher levels of learning
- Improve adult literacy and numeracy

Tertiary Education Strategy

The Tertiary Education Strategy (TES) sets high expectations for TEO performance and attaining better outcomes especially for skills for industry, Maori and Pasifika learners, at risk young people and for adult literacy and numeracy.

`~	ni	-	v	٠
co	ш	ιe	ΧI	L

Number of students in total: 46,077

Number of equivalent full- time student places: 26,767

Student ethnicity*		Level of study				
European	53%	Level 1-2	7%			
Maori	29%	Level 3-4	46%			
Pacific	17%	Level 5-6	30%			
Asian	9%	Level 7-8	17%			
Other	4%	Level 9-10	0%			

^{*}Total may exceed 100% as some students identify with more than one ethnicity.

Disclaimer: The results in this report are generated from data submitted by Tertiary Education Organisations. While efforts have been made to verify the information, the Tertiary Education Commission does not attest to the accuracy or completeness of the results.

Report Version: 1
Asset ID: M0001v01

Cutoff Type: Closed Date Effective: 22 June, 2015 Date/Time Created: 17/07/2015 - 16:24

www.tec.govt.nz





Te Kohanga Reo National Trust Board

Organisation Type: Private Training Establishment

Year: 2014 Fund: Student Achievement Component



Comple Quali	ifications	
All Levels of Study	Level 1-2	72%
	Level 3-4	
700/	Level 5-6	61%
70%	Level 7-8	70%
	Level 9-10	

This measure shows the proportion of students in a given year

who complete a qualification.


This measure shows the proportion of students in a given year who progress to study at a higher level after completing a qualification at levels 1 - 4.

Student Progresssion to

Higher Level Study

Level 1

Level 3



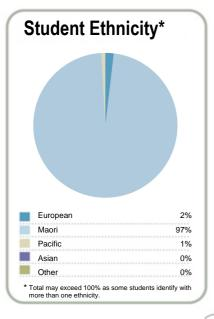
This measure shows the proportion of students in a given year that complete a qualification or re-enrol at the same tertiary education organisation in the following year.

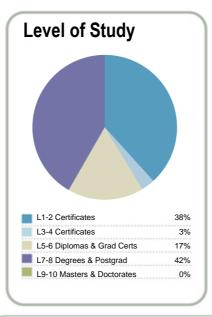
This measure shows the that are successfully com

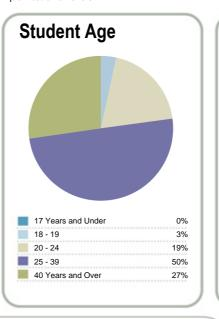
714

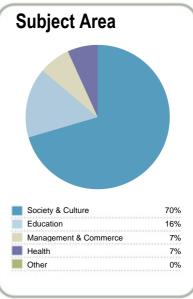
1,254

le for this level group.	J
proportion of courses in a given year ppleted.	











http://www.kohanga.ac.nz

Disclaimer: The results in this report are generated from data submitted by Tertiary Education Organisations. While efforts have been made to verify the information, the Tertiary Education Commission does not attest to the accuracy or completeness of the results.

Report Name: TEC-009381-2014-G001-Educational Performance Indicators-20150622 closed SAC.pdf

Cutoff Type: Closed Date Effective: 22 June, 2015 Page Title: Educational Performance & Contextual Information Date/Time Created: 17/07/2015 - 16:24

* Number of equivalent full time students

Further information about

student characteristics

may be available on the organisation's website.

Context

EFTS*:

Students





Te Kohanga Reo National Trust Board

Organisation Type: Private Training Establishment

Year: 2014 Fund: Student Achievement Component



This measure shows the proportion of courses in a given year that are successfully completed.



Completion of **Qualifications**

This measure shows the proportion of students in a given year who complete a qualification.



This measure shows the proportion of students in a given year who progress to study at a higher level after completing a qualification at levels 1 - 4.



This measure shows the proportion of students in a given year that complete a qualification or re-enrol at the same tertiary education organisation in the following year.

							quan	iloation at lovoid 1
	Median:	85%			Median:	81%		
1	Community Colleges New Zealand Ltd	100%	1	Airways Training Centre		100%	1	Laidlaw College Incorpo
1	Kyrewood Equestrian Centre Limited	100%	1	AIS St Helens		100%	1	Taranaki Educare
1	New Zealand Training Centre	100%	1	Aromaflex Academy		100%	3	ACG Yoobee School of
1	Safety N Action Limited	100%	1	Community Colleges New Zealand Ltd		100%	3	Hillary Outdoors Educa
1	Taranaki Educare	100%	1	CTC Aviation Training (NZ) Limited		100%	5	NZ School of Outdoor S
1	Trinity Methodist Theological College	100%	1	Eastwest Coll of Intercultural Studies		100%	6	Whitecliffe College of A
7	NZ School of Outdoor Studies Limited	99%	1	English Teaching College		100%	7	Hungry Creek Art and 0
8	CTC Aviation Training (NZ) Limited	99%	1	Good Shepherd College - Te Hepara Pai		100%	8	New Zealand School of
9	Peter Minturn (NZ) Goldsmith School	99%	1	Maata Waka Enterprises		100%	9	VETEL
10	College of Law NZ	99%	1	New Zealand College of Chinese Medicine		100%	10	Lifeway College
11	Eastwest Coll of Intercultural Studies	98%	1	New Zealand College of Chiropractic		100%	10	Peter Minturn (NZ) Gold
12	Techtorium NZ Institute of IT Ltd	98%	1	NZ College of Massage		100%	12	MSL Training Ltd
13	Mr Barber Training Centre	97%	1	Pacific Int Hotel Management School Ltd		100%	13	Praxis
14	Good Shepherd College - Te Hepara Pai	97%	1	Palmerston North School of Design Ltd		100%	14	New Zealand Managem
15	New Zealand School of Radio Limited	96%	1	Praxis		100%	15	ACG Tertiary & Careers
16	Institute of Professional Legal Studies	96%	1	Quantum Education Group QT Limited		100%	16	The Learning Connexion
17	New Zealand College of Chiropractic	96%	1	Rangi Ruru Early Childhood College		100%	17	Palmerston North Scho
18	New Zealand Skydiving School Ltd	96%	1	Skills 4 Work Incorporated		100%	18	International Travel Col
19	NZ School of Acupuncture & TCM	95%	1	South Pacific Bible College		100%	19	Success Maker Educati
20	Evolution School of Holistic Therapies	95%	1	Southern Wings Limited		100%	20	Action Adventure
21	Alpha Training Centre	95%	1	Te Tari Puna Ora O Aotearoa/NZ Childcare		100%	21	Naturopathic College of
22	Blueprint for Learning	94%	1	Techtorium NZ Institute of IT Ltd		100%	22	Turanga Ararau
23	Toi Whakaari: NZ Drama School	94%	1	The Learning Connexion Limited		100%	23	Ministry Training Colleg
24	Nelson Aviation College	94%	1	Trinity Methodist Theological College		100%	24	Faith Bible College

	'	wieulaii.	22 /0	
1	Laidlaw College Incorporated		80%	
1	Taranaki Educare		80%	
3	ACG Yoobee School of Design.		78%	
3	Hillary Outdoors Education Centres		78%	
5	NZ School of Outdoor Studies Limited		75%	
6	Whitecliffe College of Arts and Design		70%	
7	Hungry Creek Art and Crafts School		67%	
8	New Zealand School of Education Limited		62%	
9	VETEL		62%	
10	Lifeway College		60%	1
10	Peter Minturn (NZ) Goldsmith School		60%	1
12	MSL Training Ltd		59%	1
13	Praxis		58%	1
14	New Zealand Management Academies		55%	1
15	ACG Tertiary & Careers		55%	1
16	The Learning Connexion Limited		54%	1
17	Palmerston North School of Design Ltd		54%	1
18	International Travel College of NZ		52%	1
19	Success Maker Education Centre		50%	1
20	Action Adventure		49%	2
21	Naturopathic College of New Zealand		48%	2
22	Turanga Ararau		47%	2
23	Ministry Training College Of Nz		46%	2
24	Faith Bible College		45%	2

Median: 75% 1 EDENZ Colleges Ltd 100% Manaakitanga Aotearoa Charitable Trust 100% New Zealand School of Radio Limited 100% Rapu Ki Rua Institute 100% Royal Business College Limited 100% 1 Taranaki Educare 100% NZ School of Outdoor Studies Limited 99% New Zealand College of Chiropractic 98% College of Law NZ 97% Institute of Professional Legal Studies 97% Rangi Ruru Early Childhood College Techtorium NZ Institute of IT Ltd 96% North Shore Language School 96% Palmerston North School of Design Ltd 95% Peter Minturn (NZ) Goldsmith School 95% Mr Barber Training Centre 95% The College of Future Learning NZ Ltd 95% EnterpriseMIT 93% Vineyard College 93% Eastwest Coll of Intercultural Studies 92% Toi Whakaari: NZ Drama School 92% Sir George Seymour College 92% Alpha Training Centre 91% 24 Kyrewood Equestrian Centre Limited 91%

Disclaimer: The results in this report are generated from data submitted by Tertiary Education Organisations. While efforts have been made to verify the information, the Tertiary Education Commission does not attest to the accuracy or completeness of the results.

C.pdf Cutoff Type: Closed
Page Title: Educational Performance & Contextual Information Date Effective: 22 June, 2015
Date/Time Created: 17/07/2015 - 16:24

Report Version: 2 Asset ID: M0004v02





Te Kohanga Reo National Trust Board

Organisation Type: Private Training Establishment

Year: 2014 Fund: Student Achievement Component



Asset ID: M0004v02

This measure shows the proportion of courses in a given year that are successfully completed.



Completion of **Qualifications**

This measure shows the proportion of students in a given year who complete a qualification.



This measure shows the proportion of students in a given year who progress to study at a higher level after completing a qualification at levels 1 - 4.



This measure shows the proportion of students in a given year that complete a qualification or re-enrol at the same tertiary education organisation in the following year.

								qualit	ication at levels 1 - 4.			educ	cation o
	Med	dian:	85%			Median:	81%			Median:	22%		
25	Sir George Seymour College		94%	1	Vineyard College		100%	25	Excel Ministries - Performing Arts		45%	25	Patrick
26	English Teaching College		93%	1	Waikato Aero Club (Inc)		100%	26	Sir George Seymour College		44%	26	NZ Inst
27	Airways Training Centre		92%	1	Whitecliffe College of Arts and Design		100%	27	New Zealand Welding School		41%	27	South S
28	North Shore Language School		92%	28	New Zealand School of Education Limited		99%	28	Tipu Ora		41%	28	Acader
29	CPS Training		92%	29	Mr Barber Training Centre		99%	29	NZ College of Massage		39%	29	School
30	Pacific Int Hotel Management School Ltd		92%	30	College of Law NZ		99%	30	BEST Pacific Institute of Education Ltd		39%	30	People
31	Land Based Training Limited		92%	31	New Zealand Tertiary College Limited		99%	31	Academy of Diving Trust		38%	31	Interna
32	Harrington\Vaughan Academy of Hairdress		92%	32	Catholic Institute of Aotearoa NZ		98%	32	SENZ Training and Employment Centre		38%	32	Land B
33	Advance Training Centres		92%	33	Institute of Professional Legal Studies		98%	33	New Zealand Inst of Fashion Tech Ltd		37%	33	Auckla
34	Auckland City Training School		91%	34	Sir George Seymour College		98%	34	Auckland City Training School		37%	34	Tipu O
35	Air New Zealand Aviation Institute		91%	35	EnterpriseMIT		97%	35	The Hairdressing College		36%	35	Taruna
36	Pathways Bible and Mission College		91%	36	Training For You Limited		97%	36	Auckland Hotel & Chefs Training School		35%	36	Te Tari
37	Ministry Training College Of Nz		91%	37	New Zealand Skydiving School Ltd		97%	37	Te Wananga Takiura		35%	37	Animat
38	NZ Inst of Electrolysis & Beauty Therapy		91%	38	New Zealand Management Academies		96%	38	Servilles Academy Limited		34%	38	Excel N
39	Waikato Aero Club (Inc)		91%	39	Hungry Creek Art and Crafts School		96%	39	Advanced Training Academy Limited		33%	39	Ashton
40	The National School of Aesthetics		91%	40	New Zealand School of Radio Limited		96%	39	Waikato School of Hairdressing Limited		33%	40	Queen
41	Te Kura Motuhake o Te Ataarangi Inc		91%	41	Laidlaw College Incorporated		96%	41	Academy Group (NZ) Limited		33%	41	ACG T
42	South Pacific Bible College		91%	42	North Shore International Academy (NSIA)		95%	42	Corporate Academy Group		32%	42	Hawk E
43	New Zealand Tertiary College Limited		91%	43	Peter Minturn (NZ) Goldsmith School		95%	43	Quantum Education Group ES Ltd		31%	42	Nelson
44	Vineyard College		91%	44	Te Wananga Takiura		94%	44	National Council of YMCAs of New Zealand		30%	44	Pathwa
45	Vet Nurse plus Limited		91%	45	North Shore Language School		92%	45	Elite Int School Of Beauty Therapy		30%	45	The Cu
46	School of Business Ltd		91%	46	Taranaki Educare		92%	46	The Cut Above Academy Limited		30%	46	Ministry
47	Aperfield Montessori Trust		91%	47	ATC New Zealand		92%	47	Martin-Hautus		30%	47	Faith B
48	New Zealand Inst of Fashion Tech Ltd		90%	48	School of Business Ltd		92%	48	Harrington\Vaughan Academy of Hairdress		30%	48	Tectra

euu	cation organisation in the following year.		
		Median:	75
25	Patricks School of Hairdressing Limited		909
26	NZ Inst of Electrolysis & Beauty Therapy		909
27	South Seas Film & Television School Ltd		909
28	Academy of Diving Trust		909
29	School of Business Ltd		899
30	People Potential Limited		899
31	International Pacific College NZ		899
32	Land Based Training Limited		899
33	Auckland City Training School		899
34	Tipu Ora		889
35	Taruna College		889
36	Te Tari Puna Ora O Aotearoa/NZ Childcare		879
37	Animation College New Zealand Limited		879
38	Excel Ministries - Performing Arts		879
39	Ashton Warner Nanny Academy		879
40	Queenstown Resort College		879
41	ACG Tertiary & Careers		869
42	Hawk Enterprises Ltd		869
42	Nelson Aviation College		869
44	Pathways Bible and Mission College		859
45	The Cut Above Academy Limited		859
46	Ministry Training College Of Nz		859
47	Faith Bible College		849
48	Tectra Limited		849

Disclaimer: The results in this report are generated from data submitted by Tertiary Education Organisations. While efforts have been made to verify the information, the Tertiary Education Commission does not attest to the accuracy or completeness of the results.

Cutoff Type: Closed
Date Effective: 22 June, 2015
Date/Time Created: 17/07/2015 - 16:24





Te Kohanga Reo National Trust Board

Organisation Type: Private Training Establishment

Year: 2014 Fund: Student Achievement Component



This measure shows the proportion of courses in a given year that are successfully completed.



Completion of **Qualifications**

This measure shows the proportion of students in a given year who complete a qualification.



This measure shows the proportion of students in a given year who progress to study at a higher level after completing a qualification at levels 1 - 4.



This measure shows the proportion of students in a given year that complete a qualification or re-enrol at the same tertiary education organisation in the following year.

								900.	
		Median:	85%		Med	dian:	81%		
49	NZ Graduate School of Education Limited		90%	49	Waikato Institute for Leisure and Sport		92%	49	АТ
50	Te Tari Puna Ora O Aotearoa/NZ Childcare		90%	50	Land Based Training Limited		92%	50	Fu
51	Rangi Ruru Early Childhood College		90%	51	Air New Zealand Aviation Institute		92%	51	Ad
52	Ashton Warner Nanny Academy		90%	52	East Auckland Performing Arts Limited		92%	52	Te
53	South Seas Film & Television School Ltd		90%	53	AMS Group Training		92%	53	So
54	New Zealand Management Academies		89%	54	Tectra Limited		91%	54	Ne
55	MSL Training Ltd		89%	55	The Hairdressing College		91%	55	ITT
56	Polyethnic Institute of Studies		89%	56	Academy of Diving Trust		91%	55	NZ
57	Whitecliffe College of Arts and Design		89%	57	Porse Education & Training		91%	57	Ma
58	NZ Institute of Education 2007 Limited		89%	58	Blueprint for Learning		90%	58	На
59	Carey Baptist College		89%	59	Evolution School of Holistic Therapies		90%	59	De
60	Te Wananga Takiura		89%	60	Wellpark College		90%	60	Ag
61	Waikato Institute for Leisure and Sport		89%	61	Queens Academic Group Limited		90%	60	Ev
62	Taratahi Agricultural Training Centre		88%	62	Advance Training Centres		90%	60	Pa
63	NZ College of Massage		88%	63	NZ Inst of Electrolysis & Beauty Therapy		90%	63	Qu
64	Nelson Technical Institute Ltd		88%	64	CPS Training		89%	64	Ne
65	Tectra Limited		88%	65	Ashton Warner Nanny Academy		89%	64	Wa
66	Palmerston North School of Design Ltd		88%	66	The National School of Aesthetics		89%	66	Wł
67	Catholic Institute of Aotearoa NZ		88%	67	South Seas Film & Television School Ltd		89%	67	La
68	Air Hawke's Bay Ltd		88%	68	Wellcare Education Limited		88%	68	Cre
69	Praxis		88%	69	Workforce Development Limited		88%	69	On
70	Academy of Diving Trust		88%	70	Ministry Training College Of Nz		88%	70	ED
71	Laidlaw College Incorporated		87%	71	Turanga Ararau		87%	71	Av
72	Animation College New Zealand Limited		87%	72	Toi Whakaari: NZ Drama School		87%	72	Те

		Median:	22%	
49	ATC New Zealand		28%	
50	Future Skills Academy Limited		28%	
51	Advance Training Centres		28%	
52	Tectra Limited		28%	
53	Solomon Group		27%	
54	New Zealand Institute of Sport		27%	
55	ITTI		27%	
55	NZ Institute of Education 2007 Limited		27%	
57	Manaakitanga Aotearoa Charitable Trust		26%	
58	Hair to Train		26%	
59	Design and Arts College of NZ Ltd		26%	
60	Agriculture New Zealand		25%	
60	Evolution School of Holistic Therapies		25%	
60	Pacific Training Institute (PTI)		25%	
63	Quantum Education Group Limited		25%	
64	Nelson Technical Institute Ltd		24%	
64	Waikato Institute for Leisure and Sport		24%	
66	Whitireia New Zealand Limited		23%	
67	Land Based Training Limited		23%	
68	Crown Institute of Studies		23%	
69	Onsite Education		22%	
70	EDENZ Colleges Ltd		22%	
71	Avonmore Tertiary Institute		21%	
72	Te Kohanga Reo National Trust Board		21%	

cuu	cation organisation in the following year.		
		Median:	75%
49	NZ School of Food and Wine Ltd		84%
50	HLC		84%
51	Air Hawke's Bay Ltd		84%
51	New Zealand Training Centre		84%
53	Advanced Training Academy Limited		83%
53	South Pacific Bible College		83%
55	New Zealand Tertiary College Limited		83%
56	Quantum Education Group QT Limited		83%
57	ACG Yoobee School of Design.		82%
58	Blueprint for Learning		82%
59	NZ School of Acupuncture & TCM		82%
60	Porse Education & Training		82%
61	CPS Training		82%
62	Waikato Institute for Leisure and Sport		82%
63	Sue's Computer Training Company		81%
64	NZ Graduate School of Education Limited		81%
65	Academy Group (NZ) Limited		81%
66	Skills Update Training Institute		81%
67	New Zealand Institute of Sport		81%
68	New Zealand College of Chinese Medicine		81%
69	AIS St Helens		81%
70	AMS Group Training		80%
71	Pacific Int Hotel Management School Ltd		80%
72	Good Shepherd College - Te Hepara Pai		80%

Disclaimer: The results in this report are generated from data submitted by Tertiary Education Organisations. While efforts have been made to verify the information, the Tertiary Education Commission does not attest to the accuracy or completeness of the results.

C.pdf Cutoff Type: Closed
Page Title: Educational Performance & Contextual Information Date Effective: 22 June, 2015
Date/Time Created: 17/07/2015 - 16:24

Asset ID: M0004v02





Te Kohanga Reo National Trust Board

Organisation Type: Private Training Establishment

Year: 2014 Fund: Student Achievement Component



Asset ID: M0004v02

This measure shows the proportion of courses in a given year that are successfully completed.



Completion of **Qualifications**

This measure shows the proportion of students in a given year who complete a qualification.



This measure shows the proportion of students in a given year who progress to study at a higher level after completing a qualification at levels 1 - 4.



This measure shows the proportion of students in a given year that complete a qualification or re-enrol at the same tertiary education organisation in the following year.

Median: 75'

								quan	noation at io
	Media	an: 85	%			Median:	81%		
73	Martin-Hautus	87	% 7	'3	Waikato Institute of Education		86%	73	Cornerstone
74	Media Design School Limited	87	% 7	4	International Travel College of NZ		86%	74	People Poter
75	Te Wananga Whare Tapere O Takitimu	87	% 7	' 5	Academy Group (NZ) Limited		85%	75	Training For
76	Porse Education & Training	87	% 7	6	Alpha Training Centre		85%	76	AIS St Helen
77	Samala Robinson Academy Ltd	86	% 7	7	Vet Nurse plus Limited		84%	76	Blueprint for
78	Hungry Creek Art and Crafts School	86	% 7	8	People Potential Limited		84%	78	Quantum Ed
79	Servilles Academy Limited	86	% 7	9	NZ Institute of Education 2007 Limited		84%	79	Taratahi Agri
80	New Zealand Institute of Sport	86	% 8	80	EDENZ Colleges Ltd		84%	80	Elliott Hairdre
81	AIS St Helens	86	% 8	31	Polyethnic Institute of Studies		84%	81	Workforce D
82	Solomon Group	86	% 8	32	Harrington\Vaughan Academy of Hairdress		84%	82	Vineyard Col
83	Hawk Enterprises Ltd	86	% 8	3	SAE Institute		83%	83	English Tead
84	Faith Bible College	86	% 8	34	Queenstown Resort College		83%	84	EastBay Rur
85	Academy Group (NZ) Limited	86	% 8	35	MSL Training Ltd		83%	84	KAAT Trust
86	Turanga Ararau	86	% 8	86	New Zealand Institute of Sport		83%	84	Lotus Holistic
87	Aromaflex Academy	85	% 8	37	Avonmore Tertiary Institute		82%	84	The College
88	New Zealand College of Chinese Medicine	85	% 8	88	NZ Graduate School of Education Limited		82%	88	Samala Robi
89	EnterpriseMIT	85	% 8	89	Servilles Academy Limited		82%	89	DAS Internat
90	People Potential Limited	85	% 9	90	Solomon Group		82%	90	Patricks Sch
91	Success Maker Education Centre	85	% 9	91	NZ School of Outdoor Studies Limited		82%	91	The Hairdres
92	Bethlehem Institute Limited	85	% 9	92	South Pacific College of Natural Medicin		81%	92	International
93	Queens Academic Group Limited	85	% 9	3	Bethlehem Institute Limited		81%	93	The Professi
94	ACG Tertiary & Careers	85	% 9	94	Auckland City Training School		81%	94	Netcor Camp
95	Design and Arts College of NZ Ltd	85	% 9	95	Netcor Campus (NZ Education & Tourism)		80%	95	Alphacrucis I
96	Quantum Education Group Limited	85	% 9	96	Premier Hairdressing Academy		80%	96	Polyethnic In

		Median:	22%	
73	Cornerstone Education		20%	7:
74	People Potential Limited		19%	7-
75	Training For You Limited		19%	7
76	AIS St Helens		19%	7
76	Blueprint for Learning		19%	7
78	Quantum Education Group QT Limited		19%	7
79	Taratahi Agricultural Training Centre		18%	7
80	Elliott Hairdressing Training Centre Ltd		18%	8
81	Workforce Development Limited		18%	8
82	Vineyard College		18%	8
83	English Teaching College		17%	8
84	EastBay Rural Education Activities Inc.		17%	8-
84	KAAT Trust		17%	8
84	Lotus Holistic Centre		17%	8
84	The College of Future Learning NZ Ltd		17%	8
88	Samala Robinson Academy Ltd		17%	8
89	DAS International Academy		16%	8
90	Patricks School of Hairdressing Limited		16%	9
91	The Hairdressing Academy & Col of Beauty		14%	9
92	International College of Camille		14%	9:
93	The Professional Bar & Restaurant School		14%	9:
94	Netcor Campus (NZ Education & Tourism)		12%	9
95	Alphacrucis International College		11%	9
96	Polyethnic Institute of Studies		11%	9

euu	cation organisation in the following year.		
		Median:	75%
72	Trinity Methodist Theological College		80%
74	Skills 4 Work Incorporated		80%
75	Media Design School Limited		80%
76	Waikato School of Hairdressing Limited		80%
77	MSL Training Ltd		80%
78	New Zealand Inst of Fashion Tech Ltd		80%
79	Bethlehem Institute Limited		80%
80	NZ College of Massage		79%
81	International Aviation Academy of NZ Ltd		79%
31	The National School of Aesthetics		79%
83	Harrington\Vaughan Academy of Hairdress		79%
34	Servilles Academy Limited		78%
85	South Pacific College of Natural Medicin		78%
36	Aronui Technical Training Centre		78%
87	NZ Institute of Education 2007 Limited		78%
88	Premier Hairdressing Academy		77%
89	Corporate Academy Group		77%
90	East Auckland Performing Arts Limited		77%
90	Praxis		77%
92	Laidlaw College Incorporated		77%
93	Auckland Hotel & Chefs Training School		77%
94	Agriculture New Zealand		76%
95	New Zealand Skydiving School Ltd		76%
96	Te Kura Motuhake o Te Ataarangi Inc		76%

Disclaimer: The results in this report are generated from data submitted by Tertiary Education Organisations. While efforts have been made to verify the information, the Tertiary Education Commission does not attest to the accuracy or completeness of the results.

Cutoff Type: Closed Date Effective: 22 June, 2015 Date/Time Created: 17/07/2015 - 16:24

Report Name: TEC-009381-2014-G001-Educational_Performance_Indicators-20150622_closed_SAC.pdf
Report Version: 2

Page Title: Educational Performance & Contextual Information





Te Kohanga Reo National Trust Board

Organisation Type: Private Training Establishment

Year: 2014 Fund: Student Achievement Component



This measure shows the proportion of courses in a given year that are successfully completed.



Completion of **Qualifications**

This measure shows the proportion of students in a given year who complete a qualification.



This measure shows the proportion of students in a given year who progress to study at a higher level after completing a qualification at levels 1 - 4.



This measure shows the proportion of students in a given year that complete a qualification or re-enrol at the same tertiary education organisation in the following year.

	, , , , , , , , , , , , , , , , , , , ,			1			quali	ification at levels 1 - 4.	J		edu	cation organisation in the following year.		,
	Me	edian: 85%	6	ı	Median:	81%			Median:	22%			Median:	75%
97	Quantum Education Group QT Limited	84%	6 97	Nelson Technical Institute Ltd		80%	97	Porse Education & Training		10%	97	The Hairdressing College		76%
98	New Zealand School of Education Limited	84%	6 98	ACG Tertiary & Careers		79%	98	Te Ata Hou Trust		10%	98	Air New Zealand Aviation Institute		76%
99	The Cut Above Academy Limited	84%	6 99	The Cut Above Academy Limited		79%	99	Air New Zealand Aviation Institute		10%	99	Te Wananga Takiura		76%
100	Ardmore Flying School	84%	6 100	Faith Bible College		78%	100	HLC		10%	100	ITTI		76%
101	Tipu Ora	84%	6 101	Tipu Ora		78%	101	Agribusiness Training Limited		9%	101	Whitecliffe College of Arts and Design		76%
102	The College of Future Learning NZ Ltd	84%	6 102	HLC		78%	102	Rapu Ki Rua Institute		9%	102	International College of Camille		76%
103	AMS Group Training	84%	6 103	Taruna College		78%	103	North Shore Language School		8%	103	Airways Training Centre		75%
104	Taruna College	84%	6 104	NZ School of Food and Wine Ltd		78%	104	National College of Security Personnel		8%	103	Anamata PTE - Whakatane		75%
105	International Aviation Academy of NZ Ltd	84%	6 105	Design and Arts College of NZ Ltd		77%	105	Aronui Technical Training Centre		7%	103	CTC Aviation Training (NZ) Limited		75%
106	Crown Institute of Studies	84%	6 106	Agriculture New Zealand		77%	106	EnterpriseMIT		7%	103	ICL Business School		75%
107	North Shore International Academy (NSIA)	83%	6 107	G & H Training		76%	107	NZ Inst of Electrolysis & Beauty Therapy		7%	103	Maata Waka Enterprises		75%
108	Waikato Institute of Education	83%	6 108	New Zealand Inst of Fashion Tech Ltd		76%	108	New Zealand School of Radio Limited		7%	103	Netcor Campus (NZ Education & Tourism)		75%
109	Onsite Education	83%	6 109	Sue's Computer Training Company		76%	109	Alpha Training Centre		6%	109	Turanga Ararau		75%
110	Premier Hairdressing Academy	83%	6 110	The Professional Bar & Restaurant School		76%	110	Premier Hairdressing Academy		6%	110	Polyethnic Institute of Studies		75%
111	Construction Trade Training Unit	83%	6 111	ACG Yoobee School of Design.		76%	111	Fairview Educational Services Limited		6%	111	Wellpark College		74%
112	Sue's Computer Training Company	82%	6 112	International College of Camille		75%	111	Travel Careers & Training Limited		6%	112	Quantum Education Group Limited		74%
113	Quantum Education Group ES Ltd	82%	6 113	ITTI		75%	113	Community Colleges New Zealand Ltd		6%	113	Southern Wings Limited		74%
114	The Learning Connexion Limited	82%	6 114	Onsite Education		75%	114	School of Business Ltd		5%	114	Hillary Outdoors Education Centres		74%
115	HLC	82%	6 115	Excel Ministries - Performing Arts		74%	115	Mara Marketing Limited		4%	115	International Travel College of NZ		74%
116	International Travel College of NZ	82%	6 116	The College of Future Learning NZ Ltd		74%	116	Ag Challenge Limited		4%	116	Training For You Limited		73%
117	South Pacific College of Natural Medicin	82%	6 117	Nelson Aviation College		73%	117	Wellcare Education Limited		4%	117	Evolution School of Holistic Therapies		73%
118	HFT Limited	82%	6 118	Fairview Educational Services Limited		73%	118	AMS Group Training		3%	118	Elite Int School Of Beauty Therapy		73%
119	Skills 4 Work Incorporated	82%	119	Martin-Hautus		73%	119	Mr Barber Training Centre		3%	119	Te Roopu A Iwi o Te Arawa		73%
120	East Auckland Performing Arts Limited	82%	6 120	NZ School of Acupuncture & TCM		72%	120	Taruna College		2%	120	Advance Training Centres		73%

Disclaimer: The results in this report are generated from data submitted by Tertiary Education Organisations. While efforts have been made to verify the information, the Tertiary Education Commission does not attest to the accuracy or completeness of the results.

Cutoff Type: Closed Date Effective: 22 June, 2015 Date/Time Created: 17/07/2015 - 16:24

Report Version: 2 Page
Asset ID: M0004v02





Te Kohanga Reo National Trust Board

Median:

Organisation Type: Private Training Establishment

Year: 2014 Fund: Student Achievement Component



121 International College of Camille

Maata Waka EnterprisesQueenstown Resort CollegeSkills Update Training Institute

136 ICL Business School
137 Wellpark College
138 ATC New Zealand
139 Southern Wings Limited
140 Training For You Limited

Asset ID: M0004v02

141 Workforce Development Limited
142 Agriculture New Zealand
143 NZ School of Food and Wine Ltd
144 EDENZ Colleges Ltd

123 Bay of Plenty College of Homeopathy Ltd

Netcor Campus (NZ Education & Tourism)
New Zealand Playcentre Federation Inc
Fairview Educational Services Limited
Agribusiness Training Limited
Royal Business College Limited
Wellcare Education Limited
International Pacific College NZ
The Hairdressing Academy & Col of Beauty

122 Lifeway College

127 SAE Institute

This measure shows the proportion of courses in a given year that are successfully completed.



Completion of **Qualifications**

This measure shows the proportion of students in a given year who complete a qualification.

050/		Median:	040/
85%		Median:	81%
82%	121	Quantum Education Group Limited	72%
81%	122	Target Education	72%
81%	123	Animation College New Zealand Limited	72%
81%	124	Hair to Train	72%
81%	125	International Pacific College NZ	72%
81%	126	Agribusiness Training Limited	71%
81%	127	Samala Robinson Academy Ltd	71%
81%	128	HFT Limited	70%
80%	129	Waikato School of Hairdressing Limited	70%
80%	130	Carey Baptist College	70%
80%	131	Te Kohanga Reo National Trust Board	70%
80%	132	Aronui Technical Training Centre	69%
80%	133	Taratahi Agricultural Training Centre	69%
80%	134	Auckland Hotel & Chefs Training School	68%
80%	135	Cornerstone Education	67%
80%	136	BEST Pacific Institute of Education Ltd	67%
80%	137	Elliott Hairdressing Training Centre Ltd	67%
79%	138	The Hairdressing Academy & Col of Beauty	67%
79%	139	Elite Int School Of Beauty Therapy	67%
79%	140	Corporate Academy Group	67%
78%	141	Lifeway College	65%
78%	142	New Zealand Welding School	65%
78%	143	International Aviation Academy of NZ Ltd	65%
78%	144	Crown Institute of Studies	65%



This measure shows the proportion of students in a given year who progress to study at a higher level after completing a qualification at levels 1 - 4.

•			Median:	22%
Ď	121	G & H Training		2%
ó	122	Safety N Action Limited		2%
Ď	123	Construction Trade Training Unit		1%
Ď	124	Alphacrucis Limited		0%
Ď	124	Aromaflex Academy		0%
Ď	124	Ashton Warner Nanny Academy		0%
Ď	124	Kyrewood Equestrian Centre Limited		0%
ó	124	New Zealand College of Chinese Medicine		0%
Ď	124	NZ School of Food and Wine Ltd		0%
Ď	124	Sue's Computer Training Company		0%
ó	124	Target Education		0%
Ď	124	Te Kura Motuhake o Te Ataarangi Inc		0%
Ď	124	Te Roopu A Iwi o Te Arawa		0%
Ď	124	The National School of Aesthetics		0%
Ď	124	Trade Education Limited		0%
Ď	124	Waikato Institute of Education		0%



This measure shows the proportion of students in a given year that complete a qualification or re-enrol at the same tertiary education organisation in the following year.

edu	cation organisation in the following year.		
		Median:	75%
121	ATC New Zealand		73%
122	Vet Nurse plus Limited		72%
123	EastBay Rural Education Activities Inc.		72%
124	Martin-Hautus		72%
125	Avonmore Tertiary Institute		72%
126	New Zealand School of Education Limited		72%
127	Design and Arts College of NZ Ltd		71%
127	Fairview Educational Services Limited		71%
129	Solomon Group		71%
130	Hair to Train		70%
131	New Zealand Management Academies		70%
132	Onsite Education		70%
133	SAE Institute		69%
134	The Learning Connexion Limited		69%
135	Workforce Development Limited		69%
136	Aperfield Montessori Trust		69%
136	North Shore International Academy (NSIA)		69%
138	Queens Academic Group Limited		68%
139	Cornerstone Education		68%
140	Nelson Technical Institute Ltd		68%
141	Hungry Creek Art and Crafts School		68%
141	Waikato Institute of Education		68%
143	New Zealand Welding School		68%
144	Safety N Action Limited		67%

Disclaimer: The results in this report are generated from data submitted by Tertiary Education Organisations. While efforts have been made to verify the information, the Tertiary Education Commission does not attest to the accuracy or completeness of the results.

tors-20150622_closed_SAC.pdf

Page Title: Educational Performance & Contextual Information

Cutoff Type: Closed

Date Effective: 22 June, 2015

Date/Time Created: 17/07/2015 - 16:24

The Performance of Tertiary Education Organisations www.tec.govt.nz





Te Kohanga Reo National Trust Board

Organisation Type: Private Training Establishment

Year: 2014 Fund: Student Achievement Component



145 DAS International Academy 146 National College of Security Personnel 147 Naturopathic College of New Zealand Lotus Holistic Centre Cornerstone Education Trade Education Limited 151 Target Education

Whitireia New Zealand Limited 153 Alphacrucis International College

Te Kohanga Reo National Trust Board BEST Pacific Institute of Education Ltd 159 Elite Int School Of Beauty Therapy New Zealand Welding School Elliott Hairdressing Training Centre Ltd 162 ACG Yoobee School of Design.

154 G & H Training 155 Avonmore Tertiary Institute

156 Hair to Train

163 ITTI

164 The Hairdressing College

166 Literacy Aotearoa

Excel Ministries - Performing Arts

167 Waikato School of Hairdressing Limited 168 The Professional Bar & Restaurant School

This measure shows the proportion of courses in a given year that are successfully completed.



Completion of Qualifications

This measure shows the proportion of students in a given year who complete a qualification.

Marathana	0.50/			N 4 1	040/
Median:	85%			Median:	81%
	78%	145	Aperfield Montessori Trust		64%
	78%	146	Ag Challenge Limited		63%
	78%	147	Royal Business College Limited		63%
	77%	148	Media Design School Limited		63%
	77%	149	EastBay Rural Education Activities Inc.		61%
	77%	150	Pacific Training Institute (PTI)		61%
	77%	151	Naturopathic College of New Zealand		60%
	77%	152	DAS International Academy		60%
	77%	153	Whitireia New Zealand Limited		59%
	76%	154	Bay of Plenty College of Homeopathy Ltd		59%
	76%	155	Te Wananga Whare Tapere O Takitimu		58%
	76%	156	NZ College of Early Childhood Education		57%
	76%	157	Lotus Holistic Centre		56%
	76%	158	Patricks School of Hairdressing Limited		55%
	75%	159	SENZ Training and Employment Centre		55%
	75%	160	Te Kura Motuhake o Te Ataarangi Inc		55%
	75%	160	Te Roopu A Iwi o Te Arawa		55%
	75%	162	Future Skills Academy Limited		54%
	75%	163	New Zealand Training Centre		53%
	75%	164	VETEL		50%
	74%	165	National College of Security Personnel		50%
	74%	166	Quantum Education Group ES Ltd		50%
	73%	167	Success Maker Education Centre		48%
	73%	168	Alphacrucis International College		47%



This measure shows the proportion of students in a given year who progress to study at a higher level after completing a qualification at levels 1 - 4.



This measure shows the proportion of students in a given year that complete a qualification or re-enrol at the same tertiary education organisation in the following year.

cuu	cation organisation in the following year.	
	Median	: 75%
145	Ag Challenge Limited	67%
146	G & H Training	67%
147	The Hairdressing Academy & Col of Beauty	67%
148	Construction Trade Training Unit	66%
149	Agribusiness Training Limited	66%
150	Wellcare Education Limited	66%
151	Alphacrucis International College	66%
152	Carey Baptist College	66%
153	Raffles College of Design and Commerce	66%
154	VETEL	65%
155	Gestalt Institute of NZ	65%
156	Crown Institute of Studies	65%
157	Future Skills Academy Limited	65%
158	Bay of Plenty College of Homeopathy Ltd	65%
159	Lotus Holistic Centre	64%
160	Ardmore Flying School	63%
161	Te Kohanga Reo National Trust Board	63%
162	Whitireia New Zealand Limited	63%
163	Samala Robinson Academy Ltd	63%
164	Lifeway College	62%
165	SENZ Training and Employment Centre	61%
166	NZ College of Early Childhood Education	60%
167	DAS International Academy	59%
168	Mara Marketing Limited	58%

Disclaimer: The results in this report are generated from data submitted by Tertiary Education Organisations. While efforts have been made to verify the information, the Tertiary Education Commission does not attest to the accuracy or completeness of the results.

Report Name: TEC-009381-2014-G001-Educational Performance Indicators-20150622 closed SAC.pdf Report Version: 2 Page Title: Educational Performance & Contextual Information Asset ID: M0004v02 Date/Time Created: 17/07/2015 - 16:24

The Performance of Tertiary Education Organisations www.tec.govt.nz





Te Kohanga Reo National Trust Board

Organisation Type: Private Training Establishment

Year: 2014 Fund: Student Achievement Component



This measure shows the proportion of courses in a given year that are successfully completed.



Completion of Qualifications

This measure shows the proportion of students in a given year who complete a qualification.

		Median:	85%			Median:	81%
169	Patricks School of Hairdressing Limited		73%	169	Skills Update Training Institute		47%
170	Corporate Academy Group		72%	170	Air Hawke's Bay Ltd		47%
171	Ag Challenge Limited		72%	171	Safety N Action Limited		45%
172	Auckland Hotel & Chefs Training School		71%	172	ICL Business School		43%
173	Aronui Technical Training Centre		71%	173	Anamata PTE - Whakatane		40%
174	Anamata PTE - Whakatane		70%	174	Literacy Aotearoa		40%
175	Te Roopu A Iwi o Te Arawa		70%	175	Hawk Enterprises Ltd		39%
176	NZ College of Early Childhood Education		69%	176	Construction Trade Training Unit		38%
177	Future Skills Academy Limited		66%	177	Manaakitanga Aotearoa Charitable Trust		34%
178	Hillary Outdoors Education Centres		65%	178	Kyrewood Equestrian Centre Limited		25%
179	Pacific Training Institute (PTI)		64%	179	Hillary Outdoors Education Centres		23%
180	VETEL		61%	180	National Council of YMCAs of New Zealand		21%
181	EastBay Rural Education Activities Inc.		57%	181	Ardmore Flying School		20%
182	SENZ Training and Employment Centre		55%	182	Mara Marketing Limited		14%
183	Manaakitanga Aotearoa Charitable Trust		47%	183	Action Adventure		
184	Te Ata Hou Trust		41%	183	Advanced Training Academy Limited		
185	Mara Marketing Limited		38%	183	Computer Power (NZ) Ltd (Spherion)		
186	National Council of YMCAs of New Zealand		32%	183	KAAT Trust		
187	Computer Power (NZ) Ltd (Spherion)		4%	183	New Zealand Playcentre Federation Inc		
188	Action Adventure		0%	183	Pathways Bible and Mission College		
188	Advanced Training Academy Limited		0%	183	Te Ata Hou Trust		
188	KAAT Trust		0%	183	Trade Education Limited		



This measure shows the proportion of students in a given year who progress to study at a higher level after completing a qualification at levels 1 - 4.



This measure shows the proportion of students in a given year that complete a qualification or re-enrol at the same tertiary

education organisation in the following year.

		Median:	75%
169	Taratahi Agricultural Training Centre		58%
170	HFT Limited		57%
171	Catholic Institute of Aotearoa NZ		57%
172	Te Wananga Whare Tapere O Takitimu		57%
173	Quantum Education Group ES Ltd		55%
174	Elliott Hairdressing Training Centre Ltd		55%
175	Aromaflex Academy		55%
176	Community Colleges New Zealand Ltd		54%
177	The Professional Bar & Restaurant School		54%
178	National College of Security Personnel		52%
179	Trade Education Limited		47%
180	English Teaching College		46%
181	Te Ata Hou Trust		45%
182	Action Adventure		45%
183	KAAT Trust		44%
184	Target Education		43%
185	Naturopathic College of New Zealand		43%
186	National Council of YMCAs of New Zealand		42%
187	Pacific Training Institute (PTI)		40%
188	BEST Pacific Institute of Education Ltd		39%
189	Literacy Aotearoa		39%
190	Success Maker Education Centre		38%
191	Alphacrucis Limited		30%
192	Waikato Aero Club (Inc)		21%

Disclaimer: The results in this report are generated from data submitted by Tertiary Education Organisations. While efforts have been made to verify the information, the Tertiary Education Commission does not attest to the accuracy or completeness of the results.

Report Name: TEC-009381-2014-G001-Educational Performance Indicators-20150622 closed SAC.pdf Cutoff Type: Closed Report Version: 2 Page Title: Educational Performance & Contextual Information Asset ID: M0004v02

The Performance of Tertiary Education Organisations www.tec.govt.nz





Te Kohanga Reo National Trust Board

Median: 85%

Organisation Type: Private Training Establishment

Year: **2014** Fund: Student Achievement Component



This measure shows the proportion of courses in a given year that are successfully completed.



This measure shows the proportion of students in a given year who complete a qualification.

Median: 81%



This measure shows the proportion of students in a given year who progress to study at a higher level after completing a qualification at levels 1 - 4.



This measure shows the proportion of students in a given year that complete a qualification or re-enrol at the same tertiary education organisation in the following year.

		Median:	75%
193	New Zealand Playcentre Federation Inc		18%
194	Travel Careers & Training Limited		6%
195	AMES Training and Resource Centre Ltd		0%
195	Computer Power (NZ) Ltd (Spherion)		0%
195	Ecumenical Board of Theological Studies		0%
195	Ellipse Institute		0%
195	Mahurangi Technical Institute		0%
195	Metro Training Services (MTS)		0%
195	Plant & Food Research		0%
195	Te Kotahitanga Training		0%
195	The Film School		0%
195	The NZ School of Travel & Tourism		0%

Disclaimer: The results in this report are generated from data submitted by Tertiary Education Organisations. While efforts have been made to verify the information, the Tertiary Education Commission does not attest to the accuracy or completeness of the results.

Report Name: TEC-009381-2014-G001-Educational Performance Indicators-20150622 closed SAC.pdf Report Version: 2 Page Title: Educational Performance & Contextual Information Asset ID: M0004v02

Cutoff Type: Closed Date Effective: 22 June, 2015 Date/Time Created: 17/07/2015 - 16:24