www.tec.govt.nz



C



The Private Training Establishment sector

Year 2014

Fund: **Student Achievement Component**




Level 1-2 Level 3-4 84% Level 5-6 Level 7-8 87%

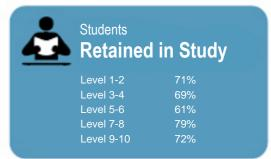
This measure shows the proportion of courses in a given year that are successfully completed.



This measure shows the proportion of students in a given year who complete a qualification.



This measure shows the proportion of students in a given year who progress to study at a higher level after completing a qualification at levels 1 - 4.



This measure shows the proportion of students in a given year that complete a qualification or re-enrol at the same tertiary education organisation in the following year.

About the Private Training Establishment sector Government expectations of the Private **Training Establishment sector**

In 2014 the TEC funded 244 Private Training Establishments (PTEs) through its Student Achievement Component fund and/or Youth Guarantee fund.

The size and characteristics of PTEs vary. Smaller specialised PTEs may offer a single qualification for fewer than 20 equivalent full-time students (EFTS). The largest PTEs may offer a range of qualifications to over a thousand EFTS. For these reasons comparing PTEs may be difficult.

The government expects PTEs to:

- Work with employers to ensure provision meets employment and
- Get at-risk young people into a career or further education
- Enable Maori and Pasifika learners to progress from foundation level education to higher levels of learning
- Improve adult literacy and numeracy

Tertiary Education Strategy

The Tertiary Education Strategy (TES) sets high expectations for TEO performance and attaining better outcomes especially for skills for industry, Maori and Pasifika learners, at risk young people and for adult literacy and numeracy.

Context	
Number of students in total:	

26.767 Number of equivalent full-time student places:

Student ethnicity*		Level of study	
European	53%	Level 1-2	7%
Maori	29%	Level 3-4	46%
Pacific	17%	Level 5-6	30%
Asian	9%	Level 7-8	17%
Other	4%	Level 9-10	0%

^{*}Total may exceed 100% as some students identify with more than one ethnicity.

Disclaimer: The results in this report are generated from data submitted by Tertiary Education Organisations. While efforts have been made to verify the information, the Tertiary Education Commission does not attest to the accuracy or completeness of the results

Report Version: 1 Asset ID: M0001v01

Cutoff Type: Closed Date Effective: 22 June, 2015 Date/Time Created: 17/07/2015 - 15:59

46,077





Vineyard College

Organisation Type: **Private Training Establishment**

Year: **2014** Fund: **Student Achievement Component**



This measure shows the proportion of courses in a given year
that are successfully completed.




This measure shows the proportion of students in a given year who complete a qualification.



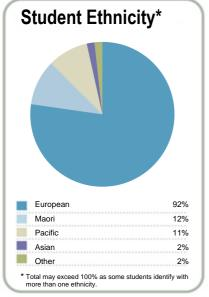
www.tec.govt.nz

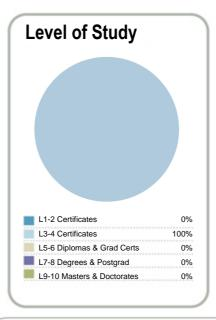
This measure shows the proportion of students in a given year who progress to study at a higher level after completing a qualification at levels 1 - 4.

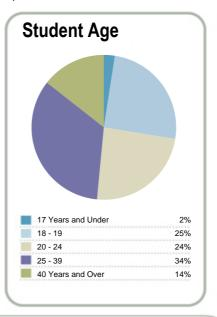


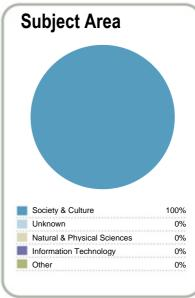
This measure shows the proportion of students in a given year that complete a qualification or re-enrol at the same tertiary education organisation in the following year.

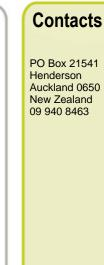
Context EFTS*: 48 Students: 61 Further information about student characteristics may be available on the organisation's website.











http://www.vineyard.org.nz

Disclaimer: The results in this report are generated from data submitted by Tertiary Education Organisations. While efforts have been made to verify the information, the Tertiary Education Commission does not attest to the accuracy or completeness of the results.

 Number of equivalent full time students.





Vineyard College

Organisation Type: **Private Training Establishment**Year: **2014** Fund: **Student Achievement Component**



This measure shows the proportion of courses in a given year that are successfully completed.



Completion of **Qualifications**

This measure shows the proportion of students in a given year who complete a qualification.



This measure shows the proportion of students in a given year who progress to study at a higher level after completing a qualification at levels 1 - 4.



This measure shows the proportion of students in a given year that complete a qualification or re-enrol at the same tertiary education organisation in the following year.

	Median:	85%		Medi	an: 8	1%			
1	Community Colleges New Zealand Ltd	100%	1	Airways Training Centre	10	00%		1	Laidlaw Co
1	Kyrewood Equestrian Centre Limited	100%	1	AIS St Helens	10	00%		1	Taranaki E
1	New Zealand Training Centre	100%	1	Aromaflex Academy	10	00%		3	ACG Yook
1	Safety N Action Limited	100%	1	Community Colleges New Zealand Ltd	10	00%		3	Hillary Out
1	Taranaki Educare	100%	1	CTC Aviation Training (NZ) Limited	10	00%		5	NZ School
1	Trinity Methodist Theological College	100%	1	Eastwest Coll of Intercultural Studies	10	00%		6	Whitecliffe
7	NZ School of Outdoor Studies Limited	99%	1	English Teaching College	10	00%		7	Hungry Cr
8	CTC Aviation Training (NZ) Limited	99%	1	Good Shepherd College - Te Hepara Pai	10	00%		8	New Zeala
9	Peter Minturn (NZ) Goldsmith School	99%	1	Maata Waka Enterprises	10	00%		9	VETEL
10	College of Law NZ	99%	1	New Zealand College of Chinese Medicine	10	00%		10	Lifeway Co
11	Eastwest Coll of Intercultural Studies	98%	1	New Zealand College of Chiropractic	10	00%		10	Peter Mint
12	Techtorium NZ Institute of IT Ltd	98%	1	NZ College of Massage	10	00%		12	MSL Train
13	Mr Barber Training Centre	97%	1	Pacific Int Hotel Management School Ltd	10	00%		13	Praxis
14	Good Shepherd College - Te Hepara Pai	97%	1	Palmerston North School of Design Ltd	10	00%		14	New Zeala
15	New Zealand School of Radio Limited	96%	1	Praxis	10	00%		15	ACG Terti
16	Institute of Professional Legal Studies	96%	1	Quantum Education Group QT Limited	10	00%		16	The Learn
17	New Zealand College of Chiropractic	96%	1	Rangi Ruru Early Childhood College	10	00%		17	Palmersto
18	New Zealand Skydiving School Ltd	96%	1	Skills 4 Work Incorporated	10	00%		18	Internation
19	NZ School of Acupuncture & TCM	95%	1	South Pacific Bible College	10	00%		19	Success M
20	Evolution School of Holistic Therapies	95%	1	Southern Wings Limited	10	00%	:	20	Action Adv
21	Alpha Training Centre	95%	1	Te Tari Puna Ora O Aotearoa/NZ Childcare	10	00%	:	21	Naturopath
22	Blueprint for Learning	94%	1	Techtorium NZ Institute of IT Ltd	10	00%	:	22	Turanga A
23	Toi Whakaari: NZ Drama School	94%	1	The Learning Connexion Limited	10	00%	:	23	Ministry Tr
24	Nelson Aviation College	94%	1	Trinity Methodist Theological College	10	00%	:	24	Faith Bible

		Miculaii.	22 /0	
1	Laidlaw College Incorporated		80%	
1	Taranaki Educare		80%	
3	ACG Yoobee School of Design.		78%	
3	Hillary Outdoors Education Centres		78%	
5	NZ School of Outdoor Studies Limited		75%	
6	Whitecliffe College of Arts and Design		70%	
7	Hungry Creek Art and Crafts School		67%	
8	New Zealand School of Education Limited		62%	
9	VETEL		62%	
10	Lifeway College		60%	
10	Peter Minturn (NZ) Goldsmith School		60%	
12	MSL Training Ltd		59%	
13	Praxis		58%	
14	New Zealand Management Academies		55%	
15	ACG Tertiary & Careers		55%	
16	The Learning Connexion Limited		54%	
17	Palmerston North School of Design Ltd		54%	
18	International Travel College of NZ		52%	
19	Success Maker Education Centre		50%	
20	Action Adventure		49%	
21	Naturopathic College of New Zealand		48%	
22	Turanga Ararau		47%	
23	Ministry Training College Of Nz		46%	
24	Faith Bible College		45%	

Median: 75% 1 EDENZ Colleges Ltd 100% Manaakitanga Aotearoa Charitable Trust 100% New Zealand School of Radio Limited 100% Rapu Ki Rua Institute 100% Royal Business College Limited 100% 1 Taranaki Educare 100% NZ School of Outdoor Studies Limited 99% New Zealand College of Chiropractic 98% College of Law NZ 97% Institute of Professional Legal Studies 97% Rangi Ruru Early Childhood College 12 Techtorium NZ Institute of IT Ltd 96% North Shore Language School 96% Palmerston North School of Design Ltd 95% 14 Peter Minturn (NZ) Goldsmith School 95% 16 Mr Barber Training Centre 95% 17 The College of Future Learning NZ Ltd 95% EnterpriseMIT 93% Vineyard College 93% Eastwest Coll of Intercultural Studies 92% Toi Whakaari: NZ Drama School 92% 22 Sir George Seymour College 92% 23 Alpha Training Centre 91% 24 Kyrewood Equestrian Centre Limited 91%

Disclaimer: The results in this report are generated from data submitted by Tertiary Education Organisations. While efforts have been made to verify the information, the Tertiary Education Commission does not attest to the accuracy or completeness of the results.

Cutoff Type: Closed
Date Effective: 22 June, 2015
Date/Time Created: 17/07/2015 - 15:59





Vineyard College

Organisation Type: **Private Training Establishment**

Year: 2014 Fund: Student Achievement Component



This measure shows the proportion of courses in a given year that are successfully completed



Completion of **Qualifications**

This measure shows the proportion of students in a given year who complete a qualification.



This measure shows the proportion of students in a given year who progress to study at a higher level after completing a qualification at levels 1 - 4.



This measure shows the proportion of students in a given year that complete a qualification or re-enrol at the same tertiary education organisation in the following year.

that	are successfully completed.		who	complete a qualification.		who progress to qualification at I		
	Median	: 85%		Median	: 81%			
25	Sir George Seymour College	94%	1	Vineyard College	100%	25	Excel Minis	
26	English Teaching College	93%	1	Waikato Aero Club (Inc)	100%	26	Sir George	
27	Airways Training Centre	92%	1	Whitecliffe College of Arts and Design	100%	27	New Zealar	
28	North Shore Language School	92%	28	New Zealand School of Education Limited	99%	28	Tipu Ora	
29	CPS Training	92%	29	Mr Barber Training Centre	99%	29	NZ College	
30	Pacific Int Hotel Management School Ltd	92%	30	College of Law NZ	99%	30	BEST Pacif	
31	Land Based Training Limited	92%	31	New Zealand Tertiary College Limited	99%	31	Academy of	
32	Harrington\Vaughan Academy of Hairdress	92%	32	Catholic Institute of Aotearoa NZ	98%	32	SENZ Train	
33	Advance Training Centres	92%	33	Institute of Professional Legal Studies	98%	33	New Zealar	
34	Auckland City Training School	91%	34	Sir George Seymour College	98%	34	Auckland C	
35	Air New Zealand Aviation Institute	91%	35	EnterpriseMIT	97%	35	The Hairdre	
36	Pathways Bible and Mission College	91%	36	Training For You Limited	97%	36	Auckland H	
37	Ministry Training College Of Nz	91%	37	New Zealand Skydiving School Ltd	97%	37	Te Wanang	
38	NZ Inst of Electrolysis & Beauty Therapy	91%	38	New Zealand Management Academies	96%	38	Servilles Ad	
39	Waikato Aero Club (Inc)	91%	39	Hungry Creek Art and Crafts School	96%	39	Advanced 1	
40	The National School of Aesthetics	91%	40	New Zealand School of Radio Limited	96%	39	Waikato Sc	
41	Te Kura Motuhake o Te Ataarangi Inc	91%	41	Laidlaw College Incorporated	96%	41	Academy G	
42	South Pacific Bible College	91%	42	North Shore International Academy (NSIA)	95%	42	Corporate A	
43	New Zealand Tertiary College Limited	91%	43	Peter Minturn (NZ) Goldsmith School	95%	43	Quantum E	
44	Vineyard College	91%	44	Te Wananga Takiura	94%	44	National Co	
45	Vet Nurse plus Limited	91%	45	North Shore Language School	92%	45	Elite Int Sch	
46	School of Business Ltd	91%	46	Taranaki Educare	92%	46	The Cut Ab	
47	Aperfield Montessori Trust	91%	47	ATC New Zealand	92%	47	Martin-Haut	
48	New Zealand Inst of Fashion Tech Ltd	90%	48	School of Business Ltd	92%	48	Harrington\	

		Median:	22%
25	Excel Ministries - Performing Arts		45%
26	Sir George Seymour College		44%
27	New Zealand Welding School		41%
28	Tipu Ora		41%
29	NZ College of Massage		39%
30	BEST Pacific Institute of Education Ltd		39%
31	Academy of Diving Trust		38%
32	SENZ Training and Employment Centre		38%
33	New Zealand Inst of Fashion Tech Ltd		37%
34	Auckland City Training School		37%
35	The Hairdressing College		36%
36	Auckland Hotel & Chefs Training School		35%
37	Te Wananga Takiura		35%
38	Servilles Academy Limited		34%
39	Advanced Training Academy Limited		33%
39	Waikato School of Hairdressing Limited		33%
41	Academy Group (NZ) Limited		33%
42	Corporate Academy Group		32%
43	Quantum Education Group ES Ltd		31%
44	National Council of YMCAs of New Zealand		30%
45	Elite Int School Of Beauty Therapy		30%
46	The Cut Above Academy Limited		30%
47	Martin-Hautus		30%
48	Harrington\Vaughan Academy of Hairdress		30%

edu	cation organisation in the following year.		
		Median:	75%
25	Patricks School of Hairdressing Limited		90%
26	NZ Inst of Electrolysis & Beauty Therapy		90%
27	South Seas Film & Television School Ltd		90%
28	Academy of Diving Trust		90%
29	School of Business Ltd		89%
30	People Potential Limited		89%
31	International Pacific College NZ		89%
32	Land Based Training Limited		89%
33	Auckland City Training School		89%
34	Tipu Ora		88%
35	Taruna College		88%
36	Te Tari Puna Ora O Aotearoa/NZ Childcare		87%
37	Animation College New Zealand Limited		87%
38	Excel Ministries - Performing Arts		87%
39	Ashton Warner Nanny Academy		87%
40	Queenstown Resort College		87%
41	ACG Tertiary & Careers		86%
42	Hawk Enterprises Ltd		86%
42	Nelson Aviation College		86%
44	Pathways Bible and Mission College		85%
45	The Cut Above Academy Limited		85%
46	Ministry Training College Of Nz		85%
47	Faith Bible College		84%
48	Tectra Limited		84%

Disclaimer: The results in this report are generated from data submitted by Tertiary Education Organisations. While efforts have been made to verify the information, the Tertiary Education Commission does not attest to the accuracy or completeness of the results.

Cutoff Type: Closed Date Effective: 22 June, 2015 Date/Time Created: 17/07/2015 - 15:59

Report Version: 2
Asset ID: M0004v02

Page Title: Educational Performance & Contextual Information





Vineyard College

Organisation Type: **Private Training Establishment**

Year: 2014 Fund: Student Achievement Component



This measure shows the proportion of courses in a given year that are successfully completed.



Completion of **Qualifications**

This measure shows the proportion of students in a given year who complete a qualification.



This measure shows the proportion of students in a given year who progress to study at a higher level after completing a qualification at levels 1 - 4.



This measure shows the proportion of students in a given year that complete a qualification or re-enrol at the same tertiary education organisation in the following year.

								qual	ification at levels 1 - 4.			edu	cation organisation in the following year.		
	Medi	ian: 8	5%		N	Median:	81%			Median:	22%			Median:	75%
49	NZ Graduate School of Education Limited	9	0%	49	Waikato Institute for Leisure and Sport		92%	49	ATC New Zealand		28%	49	NZ School of Food and Wine Ltd		84%
50	Te Tari Puna Ora O Aotearoa/NZ Childcare	9	0%	50	Land Based Training Limited		92%	50	Future Skills Academy Limited		28%	50	HLC		84%
51	Rangi Ruru Early Childhood College	9	0%	51	Air New Zealand Aviation Institute		92%	51	Advance Training Centres		28%	51	Air Hawke's Bay Ltd		84%
52	Ashton Warner Nanny Academy	9	0%	52	East Auckland Performing Arts Limited		92%	52	Tectra Limited		28%	51	New Zealand Training Centre		84%
53	South Seas Film & Television School Ltd	9	0%	53	AMS Group Training		92%	53	Solomon Group		27%	53	Advanced Training Academy Limited		83%
54	New Zealand Management Academies	8	9%	54	Tectra Limited		91%	54	New Zealand Institute of Sport		27%	53	South Pacific Bible College		83%
55	MSL Training Ltd	8	9%	55	The Hairdressing College		91%	55	ІПП		27%	55	New Zealand Tertiary College Limited		83%
56	Polyethnic Institute of Studies	8	9%	56	Academy of Diving Trust		91%	55	NZ Institute of Education 2007 Limited		27%	56	Quantum Education Group QT Limited		83%
57	Whitecliffe College of Arts and Design	8	9%	57	Porse Education & Training		91%	57	Manaakitanga Aotearoa Charitable Trust		26%	57	ACG Yoobee School of Design.		82%
58	NZ Institute of Education 2007 Limited	8	9%	58	Blueprint for Learning		90%	58	Hair to Train		26%	58	Blueprint for Learning		82%
59	Carey Baptist College	8	9%	59	Evolution School of Holistic Therapies		90%	59	Design and Arts College of NZ Ltd		26%	59	NZ School of Acupuncture & TCM		82%
60	Te Wananga Takiura	8	9%	60	Wellpark College		90%	60	Agriculture New Zealand		25%	60	Porse Education & Training		82%
61	Waikato Institute for Leisure and Sport	8	9%	61	Queens Academic Group Limited		90%	60	Evolution School of Holistic Therapies		25%	61	CPS Training		82%
62	Taratahi Agricultural Training Centre	8	8%	62	Advance Training Centres		90%	60	Pacific Training Institute (PTI)		25%	62	Waikato Institute for Leisure and Sport		82%
63	NZ College of Massage	8	8%	63	NZ Inst of Electrolysis & Beauty Therapy		90%	63	Quantum Education Group Limited		25%	63	Sue's Computer Training Company		81%
64	Nelson Technical Institute Ltd	8	8%	64	CPS Training		89%	64	Nelson Technical Institute Ltd		24%	64	NZ Graduate School of Education Limited		81%
65	Tectra Limited	8	8%	65	Ashton Warner Nanny Academy		89%	64	Waikato Institute for Leisure and Sport		24%	65	Academy Group (NZ) Limited		81%
66	Palmerston North School of Design Ltd	8	8%	66	The National School of Aesthetics		89%	66	Whitireia New Zealand Limited		23%	66	Skills Update Training Institute		81%
67	Catholic Institute of Aotearoa NZ	8	8%	67	South Seas Film & Television School Ltd		89%	67	Land Based Training Limited		23%	67	New Zealand Institute of Sport		81%
68	Air Hawke's Bay Ltd	8	8%	68	Wellcare Education Limited		88%	68	Crown Institute of Studies		23%	68	New Zealand College of Chinese Medicine		81%
69	Praxis	8	8%	69	Workforce Development Limited		88%	69	Onsite Education		22%	69	AIS St Helens		81%
70	Academy of Diving Trust	8	8%	70	Ministry Training College Of Nz		88%	70	EDENZ Colleges Ltd		22%	70	AMS Group Training		80%
71	Laidlaw College Incorporated	8	7%	71	Turanga Ararau		87%	71	Avonmore Tertiary Institute		21%	71	Pacific Int Hotel Management School Ltd		80%
72	Animation College New Zealand Limited	8	7%	72	Toi Whakaari: NZ Drama School		87%	72	Te Kohanga Reo National Trust Board		21%	72	Good Shepherd College - Te Hepara Pai		80%

Disclaimer: The results in this report are generated from data submitted by Tertiary Education Organisations. While efforts have been made to verify the information, the Tertiary Education Commission does not attest to the accuracy or completeness of the results.

Cutoff Type: Closed Date Effective: 22 June, 2015 Date/Time Created: 17/07/2015 - 15:59

Report Version: 2
Asset ID: M0004v02

Page Title: Educationa

The Performance of Tertiary Education Organisations www.tec.govt.nz





Vineyard College

Organisation Type: Private Training Establishment Year: 2014 Fund: Student Achievement Component



This measure shows the proportion of courses in a given year that are successfully completed.



Completion of **Qualifications**

This measure shows the proportion of students in a given year who complete a qualification.



This measure shows the proportion of students in a given year



This measure shows the proportion of students in a given year

that complete a qualification or re-enrol at the same tertiary

education organisation in the following year. Median: 75% 72 Trinity Methodist Theological College 80% Skills 4 Work Incorporated 80% Media Design School Limited 80% Waikato School of Hairdressing Limited 80% MSL Training Ltd 80% New Zealand Inst of Fashion Tech Ltd Bethlehem Institute Limited 80% NZ College of Massage 79% International Aviation Academy of NZ Ltd 79% The National School of Aesthetics 79% Harrington\Vaughan Academy of Hairdress 79% Servilles Academy Limited 78% South Pacific College of Natural Medicin 78% Aronui Technical Training Centre 78% NZ Institute of Education 2007 Limited 78% Premier Hairdressing Academy 77% 77% Corporate Academy Group East Auckland Performing Arts Limited 77% 90 77% Laidlaw College Incorporated 77% Auckland Hotel & Chefs Training School 77% Agriculture New Zealand 76% New Zealand Skydiving School Ltd 76% 11% Te Kura Motuhake o Te Ataarangi Inc

who progress to study at a higher level after completing a qualification at levels 1 - 4.

	N	1edian:	85%			Median:	81%
73	Martin-Hautus		87%	73	Waikato Institute of Education		86%
74	Media Design School Limited		87%	74	International Travel College of NZ		86%
75	Te Wananga Whare Tapere O Takitimu		87%	75	Academy Group (NZ) Limited		85%
76	Porse Education & Training		87%	76	Alpha Training Centre		85%
77	Samala Robinson Academy Ltd		86%	77	Vet Nurse plus Limited		84%
78	Hungry Creek Art and Crafts School		86%	78	People Potential Limited		84%
79	Servilles Academy Limited		86%	79	NZ Institute of Education 2007 Limited		84%
80	New Zealand Institute of Sport		86%	80	EDENZ Colleges Ltd		84%
81	AIS St Helens		86%	81	Polyethnic Institute of Studies		84%
82	Solomon Group		86%	82	Harrington\Vaughan Academy of Hairdress		84%
83	Hawk Enterprises Ltd		86%	83	SAE Institute		83%
84	Faith Bible College		86%	84	Queenstown Resort College		83%
85	Academy Group (NZ) Limited		86%	85	MSL Training Ltd		83%
86	Turanga Ararau		86%	86	New Zealand Institute of Sport		83%
87	Aromaflex Academy		85%	87	Avonmore Tertiary Institute		82%
88	New Zealand College of Chinese Medicine		85%	88	NZ Graduate School of Education Limited		82%
89	EnterpriseMIT		85%	89	Servilles Academy Limited		82%
90	People Potential Limited		85%	90	Solomon Group		82%
91	Success Maker Education Centre		85%	91	NZ School of Outdoor Studies Limited		82%
92	Bethlehem Institute Limited		85%	92	South Pacific College of Natural Medicin		81%
93	Queens Academic Group Limited		85%	93	Bethlehem Institute Limited		81%
94	ACG Tertiary & Careers		85%	94	Auckland City Training School		81%
95	Design and Arts College of NZ Ltd		85%	95	Netcor Campus (NZ Education & Tourism)		80%
					B		

Premier Hairdressing Academy

73 Cornerstone Education 20% 74 People Potential Limited 19% 75 Training For You Limited 19% 76 AIS St Helens 19% Blueprint for Learning 19% Quantum Education Group QT Limited Taratahi Agricultural Training Centre 18% Elliott Hairdressing Training Centre Ltd 18% Workforce Development Limited 18% Vineyard College 18% **English Teaching College** 17% EastBay Rural Education Activities Inc 17% KAAT Trust 17% Lotus Holistic Centre 17% The College of Future Learning NZ Ltd 17% Samala Robinson Academy Ltd 17% DAS International Academy 16% Patricks School of Hairdressing Limited 16% The Hairdressing Academy & Col of Beauty 14% International College of Camille 14% The Professional Bar & Restaurant School 14% Netcor Campus (NZ Education & Tourism) 12% Alphacrucis International College 11%

Disclaimer: The results in this report are generated from data submitted by Tertiary Education Organisations. While efforts have been made to verify the information, the Tertiary Education Commission does not attest to the accuracy or completeness of the results.

Date Effective: 22 June, 2015 Date/Time Created: 17/07/2015 - 15:59

Cutoff Type: Closed

96 Quantum Education Group Limited

96 Polyethnic Institute of Studies

The Performance of Tertiary Education Organisations www.tec.govt.nz





Vineyard College

Organisation Type: Private Training Establishment

Fund: Student Achievement Component Year: **2014**



This measure shows the proportion of courses in a given year that are successfully completed.



Completion of **Qualifications**

This measure shows the proportion of students in a given year who complete a qualification.



This measure shows the proportion of students in a given year who progress to study at a higher level after completing a



This measure shows the proportion of students in a given year that complete a qualification or re-enrol at the same tertiary

	, , , , , , , , , , , , , , , , , , , ,			1			quali	ification at levels 1 - 4.	J		edu	cation organisation in the following year.		,
	Me	edian: 85%	6		Median:	81%			Median:	22%			Median:	75%
97	Quantum Education Group QT Limited	84%	6 97	Nelson Technical Institute Ltd		80%	97	Porse Education & Training		10%	97	The Hairdressing College		76%
98	New Zealand School of Education Limited	84%	6 98	ACG Tertiary & Careers		79%	98	Te Ata Hou Trust		10%	98	Air New Zealand Aviation Institute		76%
99	The Cut Above Academy Limited	84%	6 99	The Cut Above Academy Limited		79%	99	Air New Zealand Aviation Institute		10%	99	Te Wananga Takiura		76%
100	Ardmore Flying School	84%	6 100	Faith Bible College		78%	100	HLC		10%	100	ITTI		76%
101	Tipu Ora	84%	6 101	Tipu Ora		78%	101	Agribusiness Training Limited		9%	101	Whitecliffe College of Arts and Design		76%
102	The College of Future Learning NZ Ltd	84%	6 102	HLC		78%	102	Rapu Ki Rua Institute		9%	102	International College of Camille		76%
103	AMS Group Training	84%	6 103	Taruna College		78%	103	North Shore Language School		8%	103	Airways Training Centre		75%
104	Taruna College	84%	6 104	NZ School of Food and Wine Ltd		78%	104	National College of Security Personnel		8%	103	Anamata PTE - Whakatane		75%
105	International Aviation Academy of NZ Ltd	84%	6 105	Design and Arts College of NZ Ltd		77%	105	Aronui Technical Training Centre		7%	103	CTC Aviation Training (NZ) Limited		75%
106	Crown Institute of Studies	84%	6 106	Agriculture New Zealand		77%	106	EnterpriseMIT		7%	103	ICL Business School		75%
107	North Shore International Academy (NSIA)	83%	6 107	G & H Training		76%	107	NZ Inst of Electrolysis & Beauty Therapy		7%	103	Maata Waka Enterprises		75%
108	Waikato Institute of Education	83%	6 108	New Zealand Inst of Fashion Tech Ltd		76%	108	New Zealand School of Radio Limited		7%	103	Netcor Campus (NZ Education & Tourism)		75%
109	Onsite Education	83%	6 109	Sue's Computer Training Company		76%	109	Alpha Training Centre		6%	109	Turanga Ararau		75%
110	Premier Hairdressing Academy	83%	6 110	The Professional Bar & Restaurant School		76%	110	Premier Hairdressing Academy		6%	110	Polyethnic Institute of Studies		75%
111	Construction Trade Training Unit	83%	6 111	ACG Yoobee School of Design.		76%	111	Fairview Educational Services Limited		6%	111	Wellpark College		74%
112	Sue's Computer Training Company	82%	6 112	International College of Camille		75%	111	Travel Careers & Training Limited		6%	112	Quantum Education Group Limited		74%
113	Quantum Education Group ES Ltd	82%	6 113	ITTI		75%	113	Community Colleges New Zealand Ltd		6%	113	Southern Wings Limited		74%
114	The Learning Connexion Limited	82%	6 114	Onsite Education		75%	114	School of Business Ltd		5%	114	Hillary Outdoors Education Centres		74%
115	HLC	82%	6 115	Excel Ministries - Performing Arts		74%	115	Mara Marketing Limited		4%	115	International Travel College of NZ		74%
116	International Travel College of NZ	82%	116	The College of Future Learning NZ Ltd		74%	116	Ag Challenge Limited		4%	116	Training For You Limited		73%
117	South Pacific College of Natural Medicin	82%	6 117	Nelson Aviation College		73%	117	Wellcare Education Limited		4%	117	Evolution School of Holistic Therapies		73%
118	HFT Limited	82%	6 118	Fairview Educational Services Limited		73%	118	AMS Group Training		3%	118	Elite Int School Of Beauty Therapy		73%
119	Skills 4 Work Incorporated	82%	6 119	Martin-Hautus		73%	119	Mr Barber Training Centre		3%	119	Te Roopu A Iwi o Te Arawa		73%
120	East Auckland Performing Arts Limited	82%	6 120	NZ School of Acupuncture & TCM		72%	120	Taruna College		2%	120	Advance Training Centres		73%

Disclaimer: The results in this report are generated from data submitted by Tertiary Education Organisations. While efforts have been made to verify the information, the Tertiary Education Commission does not attest to the accuracy or completeness of the results.

Report Name: TEC-008471-2014-G001-Educational Performance Indicators-20150622 closed SAC.pdf Report Version: 2 Page Title: Educational Performance & Contextual Information Asset ID: M0004v02 Date/Time Created: 17/07/2015 - 15:59

Cutoff Type: Closed Date Effective: 22 June, 2015

The Performance of Tertiary Education Organisations www.tec.govt.nz





Vineyard College

Organisation Type: Private Training Establishment

Year: 2014 Fund: Student Achievement Component



121 International College of Camille

123 Bay of Plenty College of Homeopathy Ltd

Netcor Campus (NZ Education & Tourism) New Zealand Playcentre Federation Inc Fairview Educational Services Limited Agribusiness Training Limited Royal Business College Limited Wellcare Education Limited International Pacific College NZ 135 The Hairdressing Academy & Col of Beauty

122 Lifeway College

127 SAE Institute

124 Maata Waka Enterprises Queenstown Resort College 126 Skills Update Training Institute

ICL Business School Wellpark College 138 ATC New Zealand Southern Wings Limited 140 Training For You Limited

Workforce Development Limited 142 Agriculture New Zealand 143 NZ School of Food and Wine Ltd 144 EDENZ Colleges Ltd

This measure shows the proportion of courses in a given year that are successfully completed.

Median



Completion of **Qualifications**

This measure shows the proportion of students in a given year who complete a qualification.

ղ։	85%			Median:	81%
	82%	121	Quantum Education Group Limited		72%
	81%	122	Target Education		72%
	81%	123	Animation College New Zealand Limited		72%
	81%	124	Hair to Train		72%
	81%	125	International Pacific College NZ		72%
	81%	126	Agribusiness Training Limited		71%
	81%	127	Samala Robinson Academy Ltd		71%
	81%	128	HFT Limited		70%
	80%	129	Waikato School of Hairdressing Limited		70%
	80%	130	Carey Baptist College		70%
	80%	131	Te Kohanga Reo National Trust Board		70%
	80%	132	Aronui Technical Training Centre		69%
	80%	133	Taratahi Agricultural Training Centre		69%
	80%	134	Auckland Hotel & Chefs Training School		68%
	80%	135	Cornerstone Education		67%
	80%	136	BEST Pacific Institute of Education Ltd		67%
	80%	137	Elliott Hairdressing Training Centre Ltd		67%
	79%	138	The Hairdressing Academy & Col of Beauty		67%
	79%	139	Elite Int School Of Beauty Therapy		67%
	79%	140	Corporate Academy Group		67%
	78%	141	Lifeway College		65%
	78%	142	New Zealand Welding School		65%
	78%	143	International Aviation Academy of NZ Ltd		65%
	78%	144	Crown Institute of Studies		65%



This measure shows the proportion of students in a given year who progress to study at a higher level after completing a qualification at levels 1 - 4.

			Median:	22%
,	121	G & H Training		2%
,	122	Safety N Action Limited		2%
,	123	Construction Trade Training Unit		1%
,	124	Alphacrucis Limited		0%
,	124	Aromaflex Academy		0%
,	124	Ashton Warner Nanny Academy		0%
,	124	Kyrewood Equestrian Centre Limited		0%
,	124	New Zealand College of Chinese Medicine		0%
,	124	NZ School of Food and Wine Ltd		0%
,	124	Sue's Computer Training Company		0%
,	124	Target Education		0%
,	124	Te Kura Motuhake o Te Ataarangi Inc		0%
,	124	Te Roopu A Iwi o Te Arawa		0%
,	124	The National School of Aesthetics		0%
,	124	Trade Education Limited		0%
,	124	Waikato Institute of Education		0%



This measure shows the proportion of students in a given year that complete a qualification or re-enrol at the same tertiary

edu	cation organisation in the following year.		
		Median:	75%
121	ATC New Zealand		73%
122	Vet Nurse plus Limited		72%
123	EastBay Rural Education Activities Inc.		72%
124	Martin-Hautus		72%
125	Avonmore Tertiary Institute		72%
126	New Zealand School of Education Limited		72%
127	Design and Arts College of NZ Ltd		71%
127	Fairview Educational Services Limited		71%
129	Solomon Group		71%
130	Hair to Train		70%
131	New Zealand Management Academies		70%
132	Onsite Education		70%
133	SAE Institute		69%
134	The Learning Connexion Limited		69%
135	Workforce Development Limited		69%
136	Aperfield Montessori Trust		69%
136	North Shore International Academy (NSIA)		69%
138	Queens Academic Group Limited		68%
139	Cornerstone Education		68%
140	Nelson Technical Institute Ltd		68%
141	Hungry Creek Art and Crafts School		68%
141	Waikato Institute of Education		68%
143	New Zealand Welding School		68%
144	Safety N Action Limited		67%

Disclaimer: The results in this report are generated from data submitted by Tertiary Education Organisations. While efforts have been made to verify the information, the Tertiary Education Commission does not attest to the accuracy or completeness of the results.

Report Name: TEC-008471-2014-G001-Educational Performance Indicators-20150622 closed SAC.pdf Cutoff Type: Closed Report Version: 2 Page Title: Educational Performance & Contextual Information Asset ID: M0004v02

1



Vineyard College

Organisation Type: Private Training Establishment

Fund: Student Achievement Component



This measure shows the proportion of courses in a given year that are successfully completed.

145 DAS International Academy
146 National College of Security Personnel
147 Naturopathic College of New Zealand
148 Lotus Holistic Centre
149 Cornerstone Education
150 Trade Education Limited
151 Target Education

152 Whitireia New Zealand Limited153 Alphacrucis International College

157 Te Kohanga Reo National Trust Board
158 BEST Pacific Institute of Education Ltd
159 Elite Int School Of Beauty Therapy
160 New Zealand Welding School
161 Elliott Hairdressing Training Centre Ltd
162 ACG Yoobee School of Design.

Excel Ministries - Performing Arts

167 Waikato School of Hairdressing Limited168 The Professional Bar & Restaurant School

154 G & H Training155 Avonmore Tertiary Institute

156 Hair to Train

163 ITTI

164 The Hairdressing College

166 Literacy Aotearoa

Median:



Completion of **Qualifications**

This measure shows the proportion of students in a given year who complete a qualification.

85% Median: 81% 78% 145 Aperfield Montessori Trust 64% 78% 146 Ag Challenge Limited 63% 78% 147 Royal Business College Limited 63% 77% 148 Media Design School Limited 63% 77% 149 EastBay Rural Education Activities Inc. 61% 77% 150 Pacific Training Institute (PTI) 61% 77% 151 Naturopathic College of New Zealand 60% 77% 152 DAS International Academy 60% 77% 153 Whitireia New Zealand Limited 59% 76% 154 Bay of Plenty College of Homeopathy Ltd 59% 76% 155 Te Wananga Whare Tapere O Takitimu 58% 76% 156 NZ College of Early Childhood Education 57% 76% 157 Lotus Holistic Centre 56% 75% 159 SENZ Training and Employment Centre 55% 75% 160 Te Kura Motuhake o Te Ataarangi Inc 55%					
78% 146 Ag Challenge Limited 63% 78% 147 Royal Business College Limited 63% 77% 148 Media Design School Limited 63% 77% 149 EastBay Rural Education Activities Inc. 61% 77% 150 Pacific Training Institute (PTI) 61% 77% 151 Naturopathic College of New Zealand 60% 77% 152 DAS International Academy 60% 77% 153 Whitireia New Zealand Limited 59% 76% 154 Bay of Plenty College of Homeopathy Ltd 59% 76% 155 Te Wananga Whare Tapere O Takitimu 58% 76% 156 NZ College of Early Childhood Education 57% 76% 157 Lotus Holistic Centre 56% 76% 158 Patricks School of Hairdressing Limited 55% 75% 159 SENZ Training and Employment Centre 55% 75% 160 Te Kura Motuhake o Te Ataarangi Inc 55% 75% 162 Fu	85%			Median:	81%
78% 147 Royal Business College Limited 63% 77% 148 Media Design School Limited 63% 77% 149 EastBay Rural Education Activities Inc. 61% 77% 150 Pacific Training Institute (PTI) 61% 77% 151 Naturopathic College of New Zealand 60% 77% 152 DAS International Academy 60% 77% 153 Whitireia New Zealand Limited 59% 76% 154 Bay of Plenty College of Homeopathy Ltd 59% 76% 155 Te Wananga Whare Tapere O Takitimu 58% 76% 156 NZ College of Early Childhood Education 57% 76% 157 Lotus Holistic Centre 56% 76% 158 Patricks School of Hairdressing Limited 55% 75% 159 SENZ Training and Employment Centre 55% 75% 160 Te Kura Motuhake o Te Ataarangi Inc 55% 75% 160 Te Roopu A Iwi o Te Arawa 55% 75% 162 <	78% 1	145	Aperfield Montessori Trust		64%
77% 148 Media Design School Limited 63% 77% 149 EastBay Rural Education Activities Inc. 61% 77% 150 Pacific Training Institute (PTI) 61% 77% 151 Naturopathic College of New Zealand 60% 77% 152 DAS International Academy 60% 77% 153 Whitireia New Zealand Limited 59% 76% 154 Bay of Plenty College of Homeopathy Ltd 59% 76% 155 Te Wananga Whare Tapere O Takitimu 58% 76% 156 NZ College of Early Childhood Education 57% 76% 157 Lotus Holistic Centre 56% 76% 158 Patricks School of Hairdressing Limited 55% 75% 159 SENZ Training and Employment Centre 55% 75% 160 Te Kura Motuhake o Te Ataarangi Inc 55% 75% 162 Future Skills Academy Limited 54% 75% 163 New Zealand Training Centre 53%	78% 1	146	Ag Challenge Limited		63%
77% 149 EastBay Rural Education Activities Inc. 61% 77% 150 Pacific Training Institute (PTI) 61% 77% 151 Naturopathic College of New Zealand 60% 77% 152 DAS International Academy 60% 77% 153 Whitireia New Zealand Limited 59% 76% 154 Bay of Plenty College of Homeopathy Ltd 59% 76% 155 Te Wananga Whare Tapere O Takitimu 58% 76% 156 NZ College of Early Childhood Education 57% 76% 157 Lotus Holistic Centre 56% 76% 158 Patricks School of Hairdressing Limited 55% 75% 159 SENZ Training and Employment Centre 55% 75% 160 Te Kura Motuhake o Te Ataarangi Inc 55% 75% 160 Te Roopu A Iwi o Te Arawa 55% 75% 162 Future Skills Academy Limited 54% 75% 163 New Zealand Training Centre 53%	78% 1	147	Royal Business College Limited		63%
77% 150 Pacific Training Institute (PTI) 61% 77% 151 Naturopathic College of New Zealand 60% 77% 152 DAS International Academy 60% 77% 153 Whitireia New Zealand Limited 59% 76% 154 Bay of Plenty College of Homeopathy Ltd 59% 76% 155 Te Wananga Whare Tapere O Takitimu 58% 76% 156 NZ College of Early Childhood Education 57% 76% 157 Lotus Holistic Centre 56% 76% 158 Patricks School of Hairdressing Limited 55% 75% 159 SENZ Training and Employment Centre 55% 75% 160 Te Kura Motuhake o Te Ataarangi Inc 55% 75% 162 Future Skills Academy Limited 54% 75% 163 New Zealand Training Centre 53%	77% 1	148	Media Design School Limited		63%
77% 151 Naturopathic College of New Zealand 60% 77% 152 DAS International Academy 60% 77% 153 Whitireia New Zealand Limited 59% 76% 154 Bay of Plenty College of Homeopathy Ltd 59% 76% 155 Te Wananga Whare Tapere O Takitimu 58% 76% 156 NZ College of Early Childhood Education 57% 76% 157 Lotus Holistic Centre 56% 76% 158 Patricks School of Hairdressing Limited 55% 75% 159 SENZ Training and Employment Centre 55% 75% 160 Te Kura Motuhake o Te Ataarangi Inc 55% 75% 160 Te Roopu A Iwi o Te Arawa 55% 75% 162 Future Skills Academy Limited 54% 75% 163 New Zealand Training Centre 53%	77% 1	149	EastBay Rural Education Activities Inc.		61%
77% 152 DAS International Academy 60% 77% 153 Whitireia New Zealand Limited 59% 76% 154 Bay of Plenty College of Homeopathy Ltd 59% 76% 155 Te Wananga Whare Tapere O Takitimu 58% 76% 156 NZ College of Early Childhood Education 57% 76% 157 Lotus Holistic Centre 56% 76% 158 Patricks School of Hairdressing Limited 55% 75% 159 SENZ Training and Employment Centre 55% 75% 160 Te Kura Motuhake o Te Ataarangi Inc 55% 75% 160 Te Roopu A Iwi o Te Arawa 55% 75% 162 Future Skills Academy Limited 54% 75% 163 New Zealand Training Centre 53%	77% 1	150	Pacific Training Institute (PTI)		61%
77% 153 Whitireia New Zealand Limited 59% 76% 154 Bay of Plenty College of Homeopathy Ltd 59% 76% 155 Te Wananga Whare Tapere O Takitimu 58% 76% 156 NZ College of Early Childhood Education 57% 76% 157 Lotus Holistic Centre 56% 76% 158 Patricks School of Hairdressing Limited 55% 75% 159 SENZ Training and Employment Centre 55% 75% 160 Te Kura Motuhake o Te Ataarangi Inc 55% 75% 160 Te Roopu A Iwi o Te Arawa 55% 75% 162 Future Skills Academy Limited 54% 75% 163 New Zealand Training Centre 53%	77% 1	151	Naturopathic College of New Zealand		60%
76% 154 Bay of Plenty College of Homeopathy Ltd 59% 76% 155 Te Wananga Whare Tapere O Takitimu 58% 76% 156 NZ College of Early Childhood Education 57% 76% 157 Lotus Holistic Centre 56% 76% 158 Patricks School of Hairdressing Limited 55% 75% 159 SENZ Training and Employment Centre 55% 75% 160 Te Kura Motuhake o Te Ataarangi Inc 55% 75% 160 Te Roopu A Iwi o Te Arawa 55% 75% 162 Future Skills Academy Limited 54% 75% 163 New Zealand Training Centre 53%	77% 1	152	DAS International Academy		60%
76% 155 Te Wananga Whare Tapere O Takitimu 58% 76% 156 NZ College of Early Childhood Education 57% 76% 157 Lotus Holistic Centre 56% 76% 158 Patricks School of Hairdressing Limited 55% 75% 159 SENZ Training and Employment Centre 55% 75% 160 Te Kura Motuhake o Te Ataarangi Inc 55% 75% 160 Te Roopu A Iwi o Te Arawa 55% 75% 162 Future Skills Academy Limited 54% 75% 163 New Zealand Training Centre 53%	77% 1	153	Whitireia New Zealand Limited		59%
76% 156 NZ College of Early Childhood Education 57% 76% 157 Lotus Holistic Centre 56% 76% 158 Patricks School of Hairdressing Limited 55% 75% 159 SENZ Training and Employment Centre 55% 75% 160 Te Kura Motuhake o Te Ataarangi Inc 55% 75% 160 Te Roopu A Iwi o Te Arawa 55% 75% 162 Future Skills Academy Limited 54% 75% 163 New Zealand Training Centre 53%	76% 1	154	Bay of Plenty College of Homeopathy Ltd		59%
76% 157 Lotus Holistic Centre 56% 76% 158 Patricks School of Hairdressing Limited 55% 75% 159 SENZ Training and Employment Centre 55% 75% 160 Te Kura Motuhake o Te Ataarangi Inc 55% 75% 160 Te Roopu A Iwi o Te Arawa 55% 75% 162 Future Skills Academy Limited 54% 75% 163 New Zealand Training Centre 53%	76% 1	155	Te Wananga Whare Tapere O Takitimu		58%
76% 158 Patricks School of Hairdressing Limited 55% 75% 159 SENZ Training and Employment Centre 55% 75% 160 Te Kura Motuhake o Te Ataarangi Inc 55% 75% 160 Te Roopu A Iwi o Te Arawa 55% 75% 162 Future Skills Academy Limited 54% 75% 163 New Zealand Training Centre 53%	76% 1	156	NZ College of Early Childhood Education		57%
75% 159 SENZ Training and Employment Centre 55% 75% 160 Te Kura Motuhake o Te Ataarangi Inc 55% 75% 160 Te Roopu A Iwi o Te Arawa 55% 75% 162 Future Skills Academy Limited 54% 75% 163 New Zealand Training Centre 53%	76% 1	157	Lotus Holistic Centre		56%
75% 160 Te Kura Motuhake o Te Ataarangi Inc 55% 75% 160 Te Roopu A Iwi o Te Arawa 55% 75% 162 Future Skills Academy Limited 54% 75% 163 New Zealand Training Centre 53%	76% 1	158	Patricks School of Hairdressing Limited		55%
75% 160 Te Roopu A Iwi o Te Arawa 55% 75% 162 Future Skills Academy Limited 54% 75% 163 New Zealand Training Centre 53%	75% 1	159	SENZ Training and Employment Centre		55%
75% 162 Future Skills Academy Limited 54% 75% 163 New Zealand Training Centre 53%	75% 1	160	Te Kura Motuhake o Te Ataarangi Inc		55%
75% 163 New Zealand Training Centre 53%	75% 1	160	Te Roopu A Iwi o Te Arawa		55%
3 1 1 1 1 1 1 1 1 1 1 1 1 1 1 1 1 1 1 1	75% 1	162	Future Skills Academy Limited		54%
75% 164 VETEL 50%	75% 1	163	New Zealand Training Centre		53%
	75% 1	164	VETEL		50%
74% 165 National College of Security Personnel 50%	74% 1	165	National College of Security Personnel		50%
74% 166 Quantum Education Group ES Ltd 50%	74% 1	166	Quantum Education Group ES Ltd		50%
73% 167 Success Maker Education Centre 48%	73% 1	167	Success Maker Education Centre		48%

168 Alphacrucis International College



Year: 2014

This measure shows the proportion of students in a given year who progress to study at a higher level after completing a qualification at levels 1 - 4.



This measure shows the proportion of students in a given year that complete a qualification or re-enrol at the same tertiary education organisation in the following year.

cuu	cation organisation in the following year.		
		Median:	75%
145	Ag Challenge Limited		67%
146	G & H Training		67%
147	The Hairdressing Academy & Col of Beauty		67%
148	Construction Trade Training Unit		66%
149	Agribusiness Training Limited		66%
150	Wellcare Education Limited		66%
151	Alphacrucis International College		66%
152	Carey Baptist College		66%
153	Raffles College of Design and Commerce		66%
154	VETEL		65%
155	Gestalt Institute of NZ		65%
156	Crown Institute of Studies		65%
157	Future Skills Academy Limited		65%
158	Bay of Plenty College of Homeopathy Ltd		65%
159	Lotus Holistic Centre		64%
160	Ardmore Flying School		63%
161	Te Kohanga Reo National Trust Board		63%
162	Whitireia New Zealand Limited		63%
163	Samala Robinson Academy Ltd		63%
164	Lifeway College		62%
165	SENZ Training and Employment Centre		61%
166	NZ College of Early Childhood Education		60%
167	DAS International Academy		59%
168	Mara Marketing Limited		58%

Disclaimer: The results in this report are generated from data submitted by Tertiary Education Organisations. While efforts have been made to verify the information, the Tertiary Education Commission does not attest to the accuracy or completeness of the results.

Report Name: TEC-008471-2014-G001-Educational_Performance_Indicators-20150622_closed_SAC.pdf
Report Version: 2
Asset ID: M0004v02

Page Title: Educational Performance & Contextual Information

Cutoff Type: Closed
Date Effective: 22 June, 2015
Date/Time Created: 17/07/2015 - 16:00





Vineyard College

Organisation Type: Private Training Establishment

Year: 2014 Fund: Student Achievement Component



Patricks School of Hairdressing Limit

172 Auckland Hotel & Chefs Training Sch

Aronui Technical Training Centre

NZ College of Early Childhood Educa

Hillary Outdoors Education Centres

Future Skills Academy Limited

181 EastBay Rural Education Activities In

SENZ Training and Employment Cen

Manaakitanga Aotearoa Charitable T

National Council of YMCAs of New Z

Computer Power (NZ) Ltd (Spherion)

Advanced Training Academy Limited

170 Corporate Academy Group

174 Anamata PTE - Whakatane

175 Te Roopu A Iwi o Te Arawa

179 Pacific Training Institute (PTI)

Te Ata Hou Trust

Action Adventure

188 KAAT Trust

Mara Marketing Limited

180 VETEL

171 Ag Challenge Limited

This measure shows the proportion of courses in a given year that are successfully completed.



Completion of **Qualifications**

This measure shows the proportion of students in a given year who complete a qualification.

	Median:	85%			Median:	81%
ted		73%	169	Skills Update Training Institute		47%
		72%	170	Air Hawke's Bay Ltd		47%
		72%	171	Safety N Action Limited		45%
hool		71%	172	ICL Business School		43%
		71%	173	Anamata PTE - Whakatane		40%
		70%	174	Literacy Aotearoa		40%
		70%	175	Hawk Enterprises Ltd		39%
ation		69%	176	Construction Trade Training Unit		38%
		66%	177	Manaakitanga Aotearoa Charitable Trust		34%
		65%	178	Kyrewood Equestrian Centre Limited		25%
		64%	179	Hillary Outdoors Education Centres		23%
		61%	180	National Council of YMCAs of New Zealand		21%
nc.		57%	181	Ardmore Flying School		20%
ntre		55%	182	Mara Marketing Limited		14%
Trust		47%	183	Action Adventure		
		41%	183	Advanced Training Academy Limited		
		38%	183	Computer Power (NZ) Ltd (Spherion)		
Zealand		32%	183	KAAT Trust		
)		4%	183	New Zealand Playcentre Federation Inc		
		0%	183	Pathways Bible and Mission College		
t		0%	183	Te Ata Hou Trust		
		0%	183	Trade Education Limited		



This measure shows the proportion of students in a given year who progress to study at a higher level after completing a qualification at levels 1 - 4.



This measure shows the proportion of students in a given year that complete a qualification or re-enrol at the same tertiary education organisation in the following year.

Median: 75% Taratahi Agricultural Training Centre 58% HFT Limited 57% 57% Catholic Institute of Aotearoa NZ Te Wananga Whare Tapere O Takitimu 57% Quantum Education Group ES Ltd 55% Elliott Hairdressing Training Centre Ltd 55% Aromaflex Academy 55% Community Colleges New Zealand Ltd 54% The Professional Bar & Restaurant School 54% National College of Security Personnel 52% Trade Education Limited 47% 46% **English Teaching College** Te Ata Hou Trust 45% Action Adventure 45% **KAAT Trust** 44% Target Education 43% 43% Naturopathic College of New Zealand National Council of YMCAs of New Zealand 42% Pacific Training Institute (PTI) 40% BEST Pacific Institute of Education Ltd 39% Literacy Aotearoa 39% Success Maker Education Centre Alphacrucis Limited 30% 192 Waikato Aero Club (Inc)

Disclaimer: The results in this report are generated from data submitted by Tertiary Education Organisations. While efforts have been made to verify the information, the Tertiary Education Commission does not attest to the accuracy or completeness of the results.

Report Name: TEC-008471-2014-G001-Educational_Performance_Indicators-20150622_closed_SAC.pdf
Report Version: 2
Asset ID: M0004v02

Page Title: Educational Per

Cutoff Type: Closed
Date Effective: 22 June, 2015
Date/Time Created: 17/07/2015 - 16:00





Vineyard College

Organisation Type: **Private Training Establishment**

Year: 2014 Fund: Student Achievement Component



Completion of Qualifications

Student Progresssion to
Higher Level Study

Students
Retained in Study

This measure shows the proportion of courses in a given year that are successfully completed.

Median: 85%

This measure shows the proportion of students in a given year who complete a qualification.

This measure shows the proportion of students in a given year who progress to study at a higher level after completing a qualification at levels 1 - 4.

This measure shows the proportion of students in a given year that complete a qualification or re-enrol at the same tertiary education organisation in the following year.

Median: 75% New Zealand Playcentre Federation Inc 18% Travel Careers & Training Limited 6% 0% AMES Training and Resource Centre Ltd Computer Power (NZ) Ltd (Spherion) 0% 0% Ecumenical Board of Theological Studies Ellipse Institute Mahurangi Technical Institute 0% Metro Training Services (MTS) 0% Plant & Food Research 0% Te Kotahitanga Training The Film School 0% 0% 195 The NZ School of Travel & Tourism

Median: 81%

Disclaimer: The results in this report are generated from data submitted by Tertiary Education Organisations. While efforts have been made to verify the information, the Tertiary Education Commission does not attest to the accuracy or completeness of the results.

Report Name: TEC-008471-2014-G001-Educational_Performance_Indicators-20150622_closed_SAC.pdf

Report Version: 2

Asset ID: M0004v02

Page Title: Educational Performance & Contextual Information