

Tertiary Education Commission Te Amorangi Mātauranga Matua

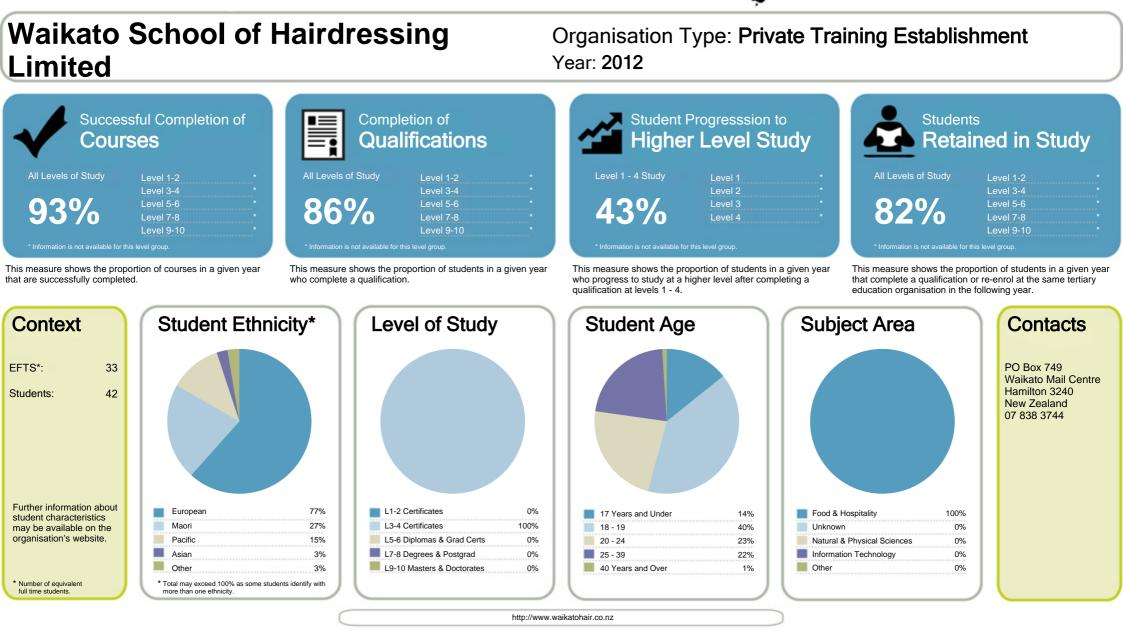
The Private Training Establishment sector

Year: 2012

	Successful Co Courses	Inpletion of		Completion Qualifica			Progresss r Level			itudents Retaine o	d in Study
	Level 1-2 Level 3-4 Level 5-6 Level 7-8	68% 80% 81% 86%		Level 1-2 Level 3-4 Level 5-6 Level 7-8 Level 9-10	92% 75% 79% 100% 91%	Level 1 Level 2 Level 3 Level 4	* % 26% 31% 22% available for this level	group.		evel 1-2 evel 3-4 evel 5-6 evel 7-8 evel 9-10	62% 65% 61% 82% 77%
	e shows the proportion of successfully completed.	courses in a given		e shows the proportior mplete a qualification.	n of students in a given	This measure shows the pro year who progress to study			year that complete	a qualification or	of students in a give re-enrol at the same
		ning Establish	mont conto	r. Covernment	avpostations of t	a qualification at levels 1 - 4	k.		tertiary education	organisation in the	e following year.
		ning Establishi	nent secto		expectations of t ablishment sector	he Private	ι. 	Context	tertiary education	organisation in the	e following year.
bout	the Private Trai	Private Training Esta	blishments	Training Esta		he Private	ι.	Context Number of stu		organisation in the	e tollowing year. 48,441
About 2012 ti PTEs) th	the Private Trai	Private Training Esta hievement Compon	blishments ent fund.	Training Esta	ablishment sector	he Private		Number of stu			
bout 2012 tl TEs) th he size TEs ma	the Private Trai	Private Training Esta hievement Compon f PTEs vary. Smalle ication for fewer tha	blishments ent fund. r specialised n 20	Training Esta The governmen • Enable employ	ablishment sector t expects PTEs to: students to complete h ment or higher-level ed	he Private	t lead to	Number of stu	idents in total: uivalent full- time s		48,441 27,441
2012 th 2TEs) th De size TEs ma quivaler fer a ra	the Private Trai	Private Training Esta hievement Compon f PTEs vary. Smalle ication for fewer tha EFTS). The largest f to over a thousand f	blishments ent fund. r specialised n 20 PTEs may	Training Esta The governmen • Enable employ • Deliver provisio	ablishment sector t expects PTEs to: students to complete h ment or higher-level ed tailored learning oppor on and Pasifika learning	he Private r high-quality qualifications that lucation tunities, such as marae and g environments and training	t lead to	Number of stu Number of eq	idents in total: uivalent full- time s	student places:	48,441 27,441
2012 th 2012 th TEs) th TEs ma quivaler fer a ra	the Private Trai	Private Training Esta hievement Compon f PTEs vary. Smalle ication for fewer tha EFTS). The largest f to over a thousand f	blishments ent fund. r specialised n 20 PTEs may	Training Esta The governmen • Enable employ • Deliver provisio	ablishment sector t expects PTEs to: students to complete h ment or higher-level ed tailored learning oppor	he Private r high-quality qualifications that lucation tunities, such as marae and g environments and training	t lead to	Number of stu Number of eq Student ethn	idents in total: uivalent full- time s icity*	student places:	48,441 27,441
2012 th 2012 th TEs) th TEs ma quivaler fer a ra	the Private Trai	Private Training Esta hievement Compon f PTEs vary. Smalle ication for fewer tha EFTS). The largest f to over a thousand f	blishments ent fund. r specialised n 20 PTEs may	Training Esta The governmen • Enable employ • Deliver provisio • Provide	ablishment sector t expects PTEs to: students to complete h ment or higher-level ed tailored learning oppor on and Pasifika learning	he Private r high-quality qualifications that lucation tunities, such as marae and g environments and training	t lead to	Number of stu Number of eq Student ethn European	idents in total: uivalent full- time s icity* 55%	student places: Level of stu Level 1-2	48,441 27,441 Idy 1%
bout 2012 til TEs) th rEs ma guivaler fer a ra	the Private Trai	Private Training Esta hievement Compon f PTEs vary. Smalle ication for fewer tha EFTS). The largest f to over a thousand f	blishments ent fund. r specialised n 20 PTEs may	Training Esta The governmen • Enable employ • Deliver provisio • Provide Tertiary Edu	Ablishment sector t expects PTEs to: students to complete h ment or higher-level ed tailored learning oppor on and Pasifika learning e specialised qualification acation Strategy ucation Strategy calls for	he Private r high-quality qualifications that lucation tunities, such as marae and g environments and training	t lead to iwi-based he tertiary	Number of stu Number of eq Student ethn European Maori	idents in total: uivalent full- time s icity* 55% 28%	student places: Level of stu Level 1-2 Level 3-4	48,441 27,441 Idy 1% 48%



Tertiary Education Commission Te Amorangi Mātauranga Matua



www.tec.govt.nz



Waikato School of Hairdressing Limited

Median: 85%

Successful Completion of Courses



who complete a qualification.

Completion of **Qualifications**

This measure shows the proportion of students in a given year

This measure shows the proportion of courses in a given year that are successfully completed.

1	ICL Business School	100%	1	Ai
1	Manaakitanga Aotearoa Charitable Trust	100%	1	AI
1	Occupational Safety Management (NZ) Ltd	100%	1	AM
1	Royal Business College Limited	100%	1	Ar
1	Techtorium NZ Institute of IT Ltd	100%	1	Ar
1	The Film School	100%	1	Ca
7	Good Shepherd College - Te Hepara Pai	99%	1	С
8	Ardmore Flying School	99%	1	Ea
9	Waikato Institute of Education	98%	1	E
10	North Shore Language School	98%	1	Er
11	Air Hawke's Bay Ltd	98%	1	Ηι
12	New Zealand College of Chiropractic	98%	1	Int
13	NZ School of Outdoor Studies Limited	97%	1	M
14	Literacy Aotearoa	96%	1	Ne
15	Peter Minturn (NZ) Goldsmith School	96%	1	Ne
16	HLC	96%	1	Ne
17	Alpha Training Centre	96%	1	NZ
18	South Pacific Bible College	96%	1	NZ
19	Pacific Int Hotel Management School Ltd	95%	1	Qı
20	The Hairdressing College	95%	1	Qı
21	Quantum Education Group ES Ltd	95%	1	So



Organisation Type: **Private Training Establishment** Year: **2012**

Median: 23%



This measure shows the proportion of students in a given year who progress to study at a higher level after completing a qualification at levels 1 - 4.

1	Hungry Creek Art and Crafts School	100%	
2	NZ School of Outdoor Studies Limited	89%	
3	Yoobee School of Design.	81%	
4	Peter Minturn (NZ) Goldsmith School	70%	
5	Manaakitanga Aotearoa Charitable Trust	69%	
6	Kyrewood Equestrian Centre Limited	67%	
6	New Zealand College of Chinese Medicine	67%	
6	Whitecliffe College of Arts and Design	67%	
9	Raffles College of Design and Commerce	64%	
10	Faith Bible College	64%	
10	The Sir Edmund Hillary Outdoor Pursuits	64%	
12	Martin-Hautus	63%	
12	Palmerston North School of Design Ltd	63%	
14	Tipu Ora	60%	
15	The Learning Connexion Limited	59%	
16	Action Adventure	54%	1
17	New Zealand Career College Ltd	52%	
18	New Zealand Management Academies	52%	
19	Alphacrucis Limited	50%	
19	Pacific Training Institute (PTI)	50%	2
21	Rapu Ki Rua Institute	47%	2



This measure shows the proportion of students in a given year that complete a qualification or re-enrol at the same tertiary education organisation in the following year.

Median: 77%

)%	1	EDENZ Colleges Ltd	100%
9%	1	Evolution School of Holistic Therapies	100%
1%	1	Manaakitanga Aotearoa Charitable Trust	100%
0%	1	North Shore Language School	100%
9%	1	NZ School of Outdoor Studies Limited	100%
7%	1	Peter Minturn (NZ) Goldsmith School	100%
7%	1	Solomon Group	100%
7%	8	Elliott Hairdressing Training Centre Ltd	99%
4%	9	Mr Barber Training Centre	97%
4%	10	College of Law NZ	97%
4%	11	Institute of Professional Legal Studies	97%
3%	12	Te Wananga Whare Tapere O Takitimu	97%
3%	13	New Zealand College of Chiropractic	96%
)%	14	Pathways Bible and Mission College	95%
9%	14	The Sir Edmund Hillary Outdoor Pursuits	95%
4%	16	NZ Inst of Electrolysis & Beauty Therapy	94%
2%	17	Ardmore Flying School	93%
2%	17	Trinity Methodist Theological College	93%
)%	19	New Zealand School of Radio Limited	92%
)%	20	Academy of Diving Trust	92%
7%	21	The Hairdressing College	91%



Waikato School of Hairdressing Limited

Successful Completion of Courses



This measure shows the proportion of courses in a given year that are successfully completed.

tindat				
	Μ	ledian:	85%	
22	EDENZ Colleges Ltd		95%	
23	Travel Careers & Training Limited		94%	
24	Mr Barber Training Centre		94%	
25	South Seas Film & Television School Ltd		94%	
26	Waikato School of Hairdressing Limited		93%	
27	Vineyard College		93%	2
28	Tectra Limited		93%	2
29	Institute of Professional Legal Studies		93%	2
30	Quantum Education Group QT Limited		93%	3
31	Sir George Seymour College		93%	3
32	School of Business Ltd		93%	3
33	Faith Bible College		93%	З
34	Blueprint for Learning		93%	3
35	Kyrewood Equestrian Centre Limited		93%	З
36	Evolution School of Holistic Therapies		93%	з
37	Construction Trade Training Unit		93%	З
38	Martin-Hautus		92%	3
39	NZ Inst of Electrolysis & Beauty Therapy		92%	З
40	Servilles Academy Limited		92%	4
41	Lifeway College		92%	4

42 New Zealand Training Centre



Completion of

This measure shows the proportion of students in a given year who complete a qualification.

Median: 82%

	I	viedian:	82%	
1	Te Tari Puna Ora O Aotearoa/NZ Childcare		100%	
1	Te Wananga Whare Tapere O Takitimu		100%	
1	The Learning Connexion Limited		100%	
1	Wellpark College		100%	
1	Whitecliffe College of Arts and Design		100%	
27	Tectra Limited		98%	
28	The Film School		98%	
29	Airways Training Centre		98%	
30	Kyrewood Equestrian Centre Limited		97%	
31	Techtorium NZ Institute of IT Ltd		97%	
32	Vineyard College		97%	
33	Laidlaw College Incorporated		97%	
34	NZ School of Outdoor Studies Limited		97%	
35	Waikato Institute for Leisure and Sport		96%	
36	Polyethnic Institute of Studies		96%	
37	The College of Future Learning NZ Ltd		96%	
38	HLC		96%	
39	Quantum Education Group Limited		95%	
40	Academy of Diving Trust		95%	
41	Sir George Seymour College		95%	
42	Travel Careers & Training Limited		95%	

Organisation Type: **Private Training Establishment** Year: **2012**



This measure shows the proportion of students in a given year who progress to study at a higher level after completing a qualification at levels 1 - 4.

		Median:	23%	
22	The College of Future Learning NZ Ltd		47%	22
23	Ministry Training College of NZ		46%	23
24	Computer Power (NZ) Ltd (Spherion)		44%	24
24	Naturopathic College of New Zealand		44%	25
26	Ellipse Institute		44%	26
27	Design and Arts College of NZ Ltd		44%	27
28	Waikato School of Hairdressing Limited		43%	28
29	Excel Ministries - Performing Arts		43%	28
30	Te Roopu A Iwi o Te Arawa		43%	30
31	Sir George Seymour College		42%	31
32	The NZ School of Travel & Tourism		42%	32
33	The Hairdressing College		41%	33
34	Workforce Development Limited		41%	34
35	International Travel College of NZ		41%	35
36	New Zealand Tertiary College Limited		40%	36
37	The Cut Above Academy Limited		39%	37
38	New Zealand Welding School		39%	38
39	Academy Group (NZ) Limited		38%	39
40	Te Wananga Takiura		37%	40
41	Mara Marketing Limited		35%	41
42	Servilles Academy Limited		35%	42



This measure shows the proportion of students in a given year that complete a qualification or re-enrol at the same tertiary education organisation in the following year.

		Median:	77%
22	New Zealand Training Centre		91%
23	Queenstown Resort College		90%
24	Porse ECE Training (NZ) Limited		90%
25	Te Tari Puna Ora O Aotearoa/NZ Childcare		90%
26	The Film School		90%
27	Rangi Ruru Early Childhood College		89%
28	Faith Bible College		89%
28	Lifeway College		89%
30	Whitireia New Zealand Limited		89%
31	Sir George Seymour College		88%
32	The College of Future Learning NZ Ltd		88%
33	AMES Training and Resource Centre Ltd		87%
34	Hair to Train		87%
35	Animation College New Zealand Limited		87%
36	People Potential Limited		86%
37	MSL Training Ltd		86%
38	New Zealand Tertiary College Limited		86%
39	Blueprint for Learning		86%
40	Travel Careers & Training Limited		86%
41	South Seas Film & Television School Ltd		85%
42	New Zealand College of Chinese Medicine		85%

Disclaimer: The results in this report are generated from data submitted by Tertiary Education Organisations. While efforts have been made to verify the information, the Tertiary Education Commission does not attest to the accuracy or completeness of the results.

91%



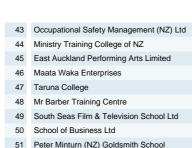
Waikato School of Hairdressing Limited

Successful Completion of Courses



This measure shows the proportion of courses in a given year that are successfully completed.

	M	ledian:	85%		
43	Alphacrucis International College		91%	43	Occupational Safety Management (NZ) Ltd
44	Target Education		91%	44	Ministry Training College of NZ
45	Eastwest Coll of Intercultural Studies		91%	45	East Auckland Performing Arts Limited
46	Toi Whakaari: NZ Drama School		91%	46	Maata Waka Enterprises
47	South Pacific College of Natural Medicin		91%	47	Taruna College
48	Te Wananga Takiura		91%	48	Mr Barber Training Centre
49	Trinity Methodist Theological College		90%	49	South Seas Film & Television School Ltd
50	Queenstown Resort College		90%	50	School of Business Ltd
51	New Zealand College of Chinese Medicine		90%	51	Peter Minturn (NZ) Goldsmith School
52	Taranaki Educare		90%	52	Blueprint for Learning
53	Polyethnic Institute of Studies		90%	53	Target Education
54	Porse ECE Training (NZ) Limited		90%	54	Evolution School of Holistic Therapies
55	MSL Training Ltd		90%	55	Institute of Professional Legal Studies
56	Academy of Diving Trust		90%	56	NZ Inst of Electrolysis & Beauty Therapy
57	Air New Zealand Aviation Institute		89%	57	ATC New Zealand
58	New Zealand School of Radio Limited		89%	58	Academy Group (NZ) Limited
59	Bethlehem Institute Limited		89%	59	MSL Training Ltd
60	NZ College of Early Childhood Education		89%	60	Construction Trade Training Unit
61	Rangi Ruru Early Childhood College		89%	61	Mahurangi Technical Institute
62	New Zealand Management Academies		89%	62	New Zealand School of Education Limited
63	Whitecliffe College of Arts and Design		89%	63	New Zealand School of Radio Limited



This measure shows the proportion of studen who complete a qualification.

Completion of

Qualificatior

ns	Higher Level Study
nts in a given year	This measure shows the proportion of students in a given year who progress to study at a higher level after completing a qualification at levels 1 - 4.
Median: 82%	Median: 23%

Student Progresssion to

Year: 2012

9	95%	43	Institute of Applied Learning Limited	35%	43	Carey Bapt
9	94%	44	Hair to Train	35%	44	Ashton Wa
9	93%	45	Travel Careers & Training Limited	34%	45	Excel Minis
9	93%	46	Praxis	33%	46	Mahurangi
9	93%	46	Te Kura Motuhake o Te Ataarangi Inc	33%	47	Bethlehem
9	93%	48	Ashton Warner Nanny Academy	31%	48	Internationa
9	93%	48	Fairview Educational Services Limited	31%	49	Servilles A
9	93%	50	Adventure Education	31%	50	Techtorium
9	93%	51	BEST Pacific Institute of Education Ltd	31%	51	ACE Traini
9	93%	52	Tectra Limited	31%	51	EastBay R
9	91%	53	NZ Institute of Education 2007 Limited	30%	51	ITTI
9	91%	54	Academy of Diving Trust	29%	51	Kyrewood I
9	91%	55	New Zealand Inst of Fashion Tech Ltd	29%	51	Pacific Int H
9	91%	56	ATC New Zealand	29%	51	Praxis
9	91%	56	Crown Institute of Studies	29%	51	South Paci
9	90%	56	Success Maker Education Centre	29%	51	Toi Whaka
9	90%	59	Auckland City Training School	28%	59	Te Wanang
9	90%	60	Quantum Education Group ES Ltd	27%	60	Yoobee Sc
\$	89%	61	Advance Training Centres	26%	61	AMS Group
1	89%	62	Lifeway College	26%	62	Ag Challen
1	89%	63	Vineyard College	25%	63	Eastwest C

Organisation Type: Private Training Establishment



This measure shows the proportion of students in a given year that complete a qualification or re-enrol at the same tertiary education organisation in the following year.

%			Median:	77%
6	43	Carey Baptist College		85%
6	44	Ashton Warner Nanny Academy		84%
%	45	Excel Ministries - Performing Arts		84%
6	46	Mahurangi Technical Institute		84%
6	47	Bethlehem Institute Limited		84%
6	48	International College of Camille		84%
6	49	Servilles Academy Limited		84%
6	50	Techtorium NZ Institute of IT Ltd		84%
%	51	ACE Training Limited		83%
6	51	EastBay Rural Education Activities Inc.		83%
6	51	ІТТІ		83%
6	51	Kyrewood Equestrian Centre Limited		83%
6	51	Pacific Int Hotel Management School Ltd		83%
6	51	Praxis		83%
6	51	South Pacific Bible College		83%
6	51	Toi Whakaari: NZ Drama School		83%
6	59	Te Wananga Takiura		83%
%	60	Yoobee School of Design.		83%
%	61	AMS Group Training		83%
6	62	Ag Challenge Limited		83%
%	63	Eastwest Coll of Intercultural Studies		83%



Waikato School of Hairdressing Limited

Modian: 85%

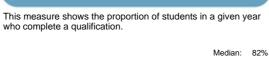
Successful Completion of Courses



Completion of Qualifications

This measure shows the proportion of courses in a given year that are successfully completed.

	N	ledian:	85%		
64	Quantum Education Group Limited		89%	64	S
65	New Zealand Tertiary College Limited		89%	65	F
66	Tipu Ora		89%	66	E
67	Praxis		89%	67	F
68	Taratahi Agricultural Training Centre		89%	68	٦
69	Media Design School Limited		88%	69	٦
70	Carey Baptist College		88%	70	I
71	North Shore International Academy (NSIA)		88%	71	E
72	Wellington Nannies College Limited		88%	72	ŀ
73	English Teaching College		88%	73	F
74	Academy Group (NZ) Limited		88%	74	۱
75	Te Tari Puna Ora O Aotearoa/NZ Childcare		88%	75	٦
76	Ministry Training College of NZ		88%	76	ŀ
77	The National School of Aesthetics		87%	77	١
78	New Zealand Inst of Fashion Tech Ltd		87%	78	ŀ
79	Ashton Warner Nanny Academy		87%	78	S
80	New Zealand Career College Ltd		87%	80	۱
81	The Cut Above Academy Limited		87%	81	١
82	NZ Graduate School of Education Limited		86%	82	٦
83	NZ School of Acupuncture & TCM		86%	83	٦
84	Taruna College		86%	84	A



64	Servilles Academy Limited	89%
65	Porse ECE Training (NZ) Limited	89%
66	Elliott Hairdressing Training Centre Ltd	89%
67	Faith Bible College	89%
68	The Cut Above Academy Limited	88%
69	Toi Whakaari: NZ Drama School	87%
70	International Pacific College NZ	87%
71	Bethlehem Institute Limited	87%
72	AMS Group Training	87%
73	Palmerston North School of Design Ltd	86%
74	Waikato School of Hairdressing Limited	86%
	· · · · · · · · · · · · · · · · · · ·	0070
75	Training For You Limited	85%
75 76	Training For You Limited Hair to Train	
	•	85%
76	Hair to Train	85% 85%
76 77	Hair to Train NZ Graduate School of Education Limited	85% 85% 85%
76 77 78	Hair to Train NZ Graduate School of Education Limited Alpha Training Centre	85% 85% 85% 85%
76 77 78 78	Hair to Train NZ Graduate School of Education Limited Alpha Training Centre Solomon Group	85% 85% 85% 85%
76 77 78 78 80	Hair to Train NZ Graduate School of Education Limited Alpha Training Centre Solomon Group Wellcare Education Limited	85% 85% 85% 85% 85% 84%
76 77 78 78 80 81	Hair to Train NZ Graduate School of Education Limited Alpha Training Centre Solomon Group Wellcare Education Limited NZ School of Food and Wine Ltd	85% 85% 85% 85% 85% 84% 84%
76 77 78 78 80 81 82	Hair to Train NZ Graduate School of Education Limited Alpha Training Centre Solomon Group Wellcare Education Limited NZ School of Food and Wine Ltd Taratahi Agricultural Training Centre	85% 85% 85% 85% 85% 84% 84%

Organisation Type: **Private Training Establishment** Year: **2012**

Median: 23%



This measure shows the proportion of students in a given year who progress to study at a higher level after completing a qualification at levels 1 - 4.

	moduli	2070		
64	Harrington\Vaughan Academy of Hairdress	25%	64	Palm
65	New Zealand Institute of Sport	25%	65	The N
66	The Hairdressing Academy & Col of Beauty	25%	66	Polye
67	Quantum Education Group Limited	25%	67	Waik
68	MSL Training Ltd	24%	68	Minis
69	Corporate Academy Group	24%	69	Gesta
69	ІТТІ	24%	70	Anam
71	DAS International Academy	23%	71	Waik
72	Advanced Training Academy Limited	23%	72	Alpha
72	Land Based Training Limited	23%	73	NZ S
74	Training For You Limited	23%	74	AIS S
75	Elliott Hairdressing Training Centre Ltd	23%	75	Adva
76	PEI	22%	76	White
77	Taranaki Educare	22%	77	Interr
77	Waikato Institute of Education	22%	78	Media
79	Metro Training Services (MTS)	21%	79	Corp
80	Anamata PTE - Whakatane	20%	80	The C
80	Aronui Technical Training Centre	20%	81	Wellp
80	Te Ata Hou Trust	20%	82	NZ In
83	The Professional Bar & Restaurant School	19%	83	Tipu
84	Evolution School of Holistic Therapies	19%	84	North



This measure shows the proportion of students in a given year that complete a qualification or re-enrol at the same tertiary education organisation in the following year.

		Median:	77%
64	Palmerston North School of Design Ltd		83%
65	The National School of Aesthetics		82%
66	Polyethnic Institute of Studies		82%
67	Waikato School of Hairdressing Limited		82%
68	Ministry Training College of NZ		82%
69	Gestalt Institute of NZ		82%
70	Anamata PTE - Whakatane		82%
71	Waikato Institute of Education		82%
72	Alpha Training Centre		81%
73	NZ School of Acupuncture & TCM		81%
74	AIS St Helens		81%
75	Advance Training Centres		81%
76	Whitecliffe College of Arts and Design		81%
77	International Pacific College NZ		81%
78	Media Design School Limited		81%
79	Corporate Academy Group		80%
80	The Cut Above Academy Limited		80%
81	Wellpark College		80%
82	NZ Institute of Education 2007 Limited		80%
83	Tipu Ora		80%
84	North Shore International Academy (NSIA)		80%



Waikato School of Hairdressing Limited


Successful Completion of Courses



Completion of Qualifications

This measure shows the proportion of courses in a given year that are successfully completed.

	Median	: 85%		
85	Auckland City Training School	86%	85	The Sir
86	Laidlaw College Incorporated	86%	86	Ashton V
87	Pathways Bible and Mission College	86%	87	Yoobee
88	Turanga Ararau	86%	88	Internati
89	International College of Camille	86%	89	Land Ba
90	Te Roopu A lwi o Te Arawa	86%	90	Air New
91	International Travel College of NZ	85%	91	SAE Ins
92	Ag Challenge Limited	85%	92	The Hai
93	Aperfield Montessori Trust	85%	93	Rangi R
94	National College of Security Personnel	85%	94	People I
95	Onsite Education	85%	95	Te Roop
96	AIS St Helens	85%	96	Excel M
97	Land Based Training Limited	85%	97	Corpora
98	Waikato Institute for Leisure and Sport	85%	98	The Nat
99	Animation College New Zealand Limited	85%	99	New Zea
100	New Zealand Institute of Sport	85%	100	Lifeway
101	The Learning Connexion Limited	85%	101	South P
102	Catholic Institute of Aotearoa NZ	85%	102	Wellingt
103	Solomon Group	85%	103	ITTI
104	Wellpark College	85%	104	New Zea
105	Yoobee School of Design.	85%	105	Queens



86	Ashton Warner Nanny Academy	83%
87	Yoobee School of Design.	83%
88	International Travel College of NZ	83%
89	Land Based Training Limited	83%
90	Air New Zealand Aviation Institute	82%
91	SAE Institute	82%
92	The Hairdressing College	82%
93	Rangi Ruru Early Childhood College	82%
94	People Potential Limited	82%
95	Te Roopu A Iwi o Te Arawa	82%
96	Excel Ministries - Performing Arts	82%
97	Corporate Academy Group	82%
98	The National School of Aesthetics	82%
99	New Zealand Inst of Fashion Tech Ltd	82%
100	Lifeway College	81%
101	South Pacific Bible College	81%
102	Wellington Nannies College Limited	81%
103	ІТТІ	80%
104	New Zealand Institute of Sport	80%
105	Queenstown Resort College	80%

Organisation Type: Private Training Establishment Year: 2012

Median: 23%



This measure shows the proportion of students in a given year who progress to study at a higher level after completing a qualification at levels 1 - 4.

		Median:	23%	
85	Onsite Education		18%	85
86	Learning Post Ltd		18%	85
87	Taratahi Agricultural Training Centre		18%	85
88	New Zealand School of Radio Limited		17%	88
89	Quantum Education Group QT Limited		17%	89
90	AIS St Helens		17%	90
90	Nelson Technical Institute Ltd		17%	91
90	School of Business Ltd		17%	92
90	Solomon Group		17%	93
94	Stotts Correspondence Education Ltd		16%	94
95	Alphacrucis International College		15%	95
95	Turanga Ararau		15%	96
97	Agriculture New Zealand		15%	96
98	EDENZ Colleges Ltd		15%	98
99	Samala Robinson Academy Ltd		15%	99
100	Netcor Campus (NZ Education & Tourism)		14%	100
100	Te Kohanga Reo National Trust Board		14%	101
102	International College of Camille		14%	102
103	NZ School of Food and Wine Ltd		13%	103
103	Trade Education Limited		13%	104
105	Air New Zealand Aviation Institute		13%	105



This measure shows the proportion of students in a given year that complete a qualification or re-enrol at the same tertiary education organisation in the following year.

6			Median:	77%
6	85	Harrington\Vaughan Academy of Hairdress		80%
6	85	Pacific Training Institute (PTI)		80%
6	85	Patricks School of Hairdressing Limited		80%
6	88	Premier Hairdressing Academy		80%
6	89	BEST Pacific Institute of Education Ltd		80%
6	90	Land Based Training Limited		79%
6	91	Vineyard College		79%
6	92	Wellington Nannies College Limited		79%
6	93	NZ Graduate School of Education Limited		79%
6	94	Quantum Education Group QT Limited		78%
6	95	New Zealand Institute of Sport		78%
6	96	Good Shepherd College - Te Hepara Pai		78%
6	96	Rapu Ki Rua Institute		78%
6	98	Taruna College		77%
6	99	Alphacrucis International College		77%
6	100	HLC		77%
6	101	Air New Zealand Aviation Institute		77%
6	102	New Zealand Career College Ltd		76%
6	103	Samala Robinson Academy Ltd		76%
6	104	Auckland Hotel & Chefs Training School		76%
6	105	Academy Group (NZ) Limited		76%

Disclaimer: The results in this report are generated from data submitted by Tertiary Education Organisations. While efforts have been made to verify the information, the Tertiary Education Commission does not attest to the accuracy or completeness of the results.

83%



Waikato School of Hairdressing Limited

Madian, 050/

Successful Completion of Courses



Completion of Qualifications

This measure shows the proportion of courses in a given year that are successfully completed.

		Median:	85%		
106	CPS Training		84%	106	Pathways
107	Hungry Creek Art and Crafts School		84%	107	Harringtor
108	International Pacific College NZ		84%	108	NZ Colleg
109	Excel Ministries - Performing Arts		84%	109	New Zeala
110	Rapu Ki Rua Institute		84%	110	Netcor Ca
111	Te Kura Motuhake o Te Ataarangi Inc		83%	111	Turanga A
112	Corporate Academy Group		83%	112	Patricks S
113	Agriculture New Zealand		83%	113	Design an
114	NZ College of Massage		83%	114	Onsite Ed
115	People Potential Limited		83%	115	Waikato Ir
116	Mahurangi Technical Institute		83%	116	Trinity Me
117	AMES Training and Resource Centre Ltd		83%	117	Good She
118	Anamata PTE - Whakatane		82%	118	Workforce
119	New Zealand Skydiving School Ltd		82%	119	New Zeala
120	ІТТІ		82%	120	Agriculture
121	Palmerston North School of Design Ltd		82%	121	Te Wanar
122	SAE Institute		82%	122	Bay of Ple
123	Aromaflex Academy		82%	123	Premier H
124	New Zealand Playcentre Federation Inc		82%	124	New Zeala
125	Trade Education Limited		81%	125	Media Des
126	Samala Robinson Academy Ltd		81%	126	Sue's Con



		Median:	82%
106	Pathways Bible and Mission College		80%
107	Harrington\Vaughan Academy of Hairdress		80%
108	NZ College of Early Childhood Education		79%
109	New Zealand Career College Ltd		79%
110	Netcor Campus (NZ Education & Tourism)		79%
111	Turanga Ararau		79%
112	Patricks School of Hairdressing Limited		78%
113	Design and Arts College of NZ Ltd		78%
114	Onsite Education		78%
115	Waikato Institute of Education		77%
116	Trinity Methodist Theological College		77%
117	Good Shepherd College - Te Hepara Pai		76%
118	Workforce Development Limited		76%
119	New Zealand Welding School		76%
120	Agriculture New Zealand		76%
121	Te Wananga Takiura		75%
122	Bay of Plenty College of Homeopathy Ltd		75%
123	Premier Hairdressing Academy		75%
124	New Zealand Training Centre		74%
125	Media Design School Limited		74%
126	Sue's Computer Training Company		74%

Organisation Type: **Private Training Establishment** Year: **2012**



This measure shows the proportion of students in a given year who progress to study at a higher level after completing a qualification at levels 1 - 4.

	inoutai	2070	
106	Waikato Institute for Leisure and Sport	13%	10
107	Avonmore Tertiary Institute	12%	10
108	Auckland Hotel & Chefs Training School	11%	10
108	North Shore Language School	11%	10
110	English Teaching College	11%	11
110	NZ Inst of Electrolysis & Beauty Therapy	11%	11
112	Whitireia New Zealand Limited	11%	11
113	North Shore International Academy (NSIA)	11%	11
114	Mr Barber Training Centre	10%	11-
115	Community Colleges New Zealand Ltd	10%	11
116	Framework Solutions Limited	9%	11
117	Occupational Safety Management (NZ) Ltd	8%	11
118	Chubb Training Solutions	8%	11
119	Blueprint for Learning	7%	11
120	Porse ECE Training (NZ) Limited	7%	12
121	Elite Int School Of Beauty Therapy	7%	12
122	EastBay Rural Education Activities Inc.	7%	12
123	Wellington Nannies College Limited	7%	12
124	Ag Challenge Limited	6%	12
125	Aromaflex Academy	6%	12
125	Mahurangi Technical Institute	6%	12



This measure shows the proportion of students in a given year that complete a qualification or re-enrol at the same tertiary education organisation in the following year.

Median:	23%			Median:	77%
	13%	106	Waikato Institute for Leisure and Sport		76%
	12%	107	Hungry Creek Art and Crafts School		76%
	11%	108	New Zealand Management Academies		75%
	11%	109	New Zealand Inst of Fashion Tech Ltd		75%
	11%	110	Wellcare Education Limited		75%
	11%	111	Auckland City Training School		75%
	11%	111	Target Education		75%
	11%	111	Trade Education Limited		75%
	10%	114	International Travel College of NZ		75%
	10%	115	Laidlaw College Incorporated		75%
	9%	116	Design and Arts College of NZ Ltd		74%
	8%	117	National College of Security Personnel		73%
	8%	118	Institute of Applied Learning Limited		73%
	7%	119	Agriculture New Zealand		72%
	7%	120	Construction Trade Training Unit		72%
	7%	121	Turanga Ararau		72%
	7%	122	DAS International Academy		72%
	7%	123	Quantum Education Group ES Ltd		71%
	6%	124	Raffles College of Design and Commerce		71%
	6%	125	Te Ata Hou Trust		70%
	6%	126	New Zealand School of Education Limited		70%



Waikato School of Hairdressing Limited

Successful Completion of Courses



Completion of Qualifications

This measure shows the proportion of courses in a given year that are successfully completed.

		Median:	85%		
127	AMS Group Training		81%	127	Royal Business C
128	Wellcare Education Limited		81%	128	Auckland Hotel &
129	Crown Institute of Studies		81%	129	Raffles College o
130	Patricks School of Hairdressing Limited		80%	130	Aronui Technical
131	Hair to Train		80%	131	Praxis
132	Metro Training Services (MTS)		80%	132	Samala Robinson
133	East Auckland Performing Arts Limited		79%	133	Trade Education
134	Netcor Campus (NZ Education & Tourism)		79%	134	Auckland City Tra
135	ATC New Zealand		79%	135	Te Kohanga Reo
136	Airways Training Centre		79%	136	G & H Training
137	New Zealand Welding School		79%	137	Pacific Int Hotel M
138	DAS International Academy		79%	138	Martin-Hautus
139	NZ Institute of Education 2007 Limited		79%	139	NZ Institute of Ec
140	Design and Arts College of NZ Ltd		79%	140	EastBay Rural Ed
141	Avonmore Tertiary Institute		79%	141	New Zealand Co
142	Fairview Educational Services Limited		78%	142	New Zealand Sky
143	College of Law NZ		78%	143	Ag Challenge Lin
144	Framework Solutions Limited		78%	144	DAS Internationa
145	NZ School of Food and Wine Ltd		78%	145	Literacy Aotearoa
146	Nelson Technical Institute Ltd		77%	146	Vet Nurse plus Li
147	Queens Academic Group Limited		77%	147	Alphacrucis Inter



This measure shows the proportion of students in a given year who complete a qualification.

Modian: 82%

		Median:	82%
127	Royal Business College Limited		74%
128	Auckland Hotel & Chefs Training School		74%
129	Raffles College of Design and Commerce		74%
130	Aronui Technical Training Centre		74%
131	Praxis		73%
132	Samala Robinson Academy Ltd		73%
133	Trade Education Limited		72%
134	Auckland City Training School		72%
135	Te Kohanga Reo National Trust Board		71%
136	G & H Training		71%
137	Pacific Int Hotel Management School Ltd		71%
138	Martin-Hautus		71%
139	NZ Institute of Education 2007 Limited		70%
140	EastBay Rural Education Activities Inc.		70%
141	New Zealand College of Chinese Medicine		70%
142	New Zealand Skydiving School Ltd		69%
143	Ag Challenge Limited		69%
144	DAS International Academy		69%
145	Literacy Aotearoa		69%
146	Vet Nurse plus Limited		69%
147	Alphacrucis International College		68%

Organisation Type: Private Training Establishment Year: 2012

Modian



This measure shows the proportion of students in a given year who progress to study at a higher level after completing a qualification at levels 1 - 4.

127Taruna College128Agribusiness Training Limited129National College of Security Personnel130AMS Group Training131NZ College of Massage132HLC133Premier Hairdressing Academy134G & H Training135People Potential Limited136Wellcare Education Limited137Alpha Training Centre138Carey Baptist College139Construction Trade Training Unit139Fashion and Faces International131Lotus Holistic Centre132Plant & Food Research133Plant & Food Research134Polyethnic Institute of Studies			Median:
129National College of Security Personnel129National College of Security Personnel130AMS Group Training131NZ College of Massage132HLC133Premier Hairdressing Academy134G & H Training135People Potential Limited136Wellcare Education Limited137Alpha Training Centre137Avatar Institute of Learning137Construction Trade Training Unit137Fashion and Faces International137Lotus Holistic Centre137Patricks School of Hairdressing Limited137Plant & Food Research	127	Taruna College	
AMS Group Training130AKS Group Training131NZ College of Massage132HLC133Premier Hairdressing Academy134G & H Training135People Potential Limited136Wellcare Education Limited137Alpha Training Centre137Avatar Institute of Learning137Carey Baptist College137Construction Trade Training Unit137Fashion and Faces International137Lotus Holistic Centre137Plant & Scool of Hairdressing Limited137Plant & Food Research	128	Agribusiness Training Limited	
NZ College of Massage131NZ College of Massage132HLC133Premier Hairdressing Academy134G & H Training135People Potential Limited136Wellcare Education Limited137Alpha Training Centre137Avatar Institute of Learning137Carey Baptist College137Construction Trade Training Unit137Fashion and Faces International137Lotus Holistic Centre137Patricks School of Hairdressing Limited137Plant & Food Research	129	National College of Security Personnel	
132HLC132HLC133Premier Hairdressing Academy134G & H Training135People Potential Limited136Wellcare Education Limited137Alpha Training Centre137Avatar Institute of Learning137Carey Baptist College137Construction Trade Training Unit137Fashion and Faces International137Lotus Holistic Centre137Patricks School of Hairdressing Limited137Plant & Food Research	130	AMS Group Training	
 Net Alexan Anno 1999 Premier Hairdressing Academy G & H Training People Potential Limited Wellcare Education Limited Wellcare Education Limited Alpha Training Centre Avatar Institute of Learning Carey Baptist College Construction Trade Training Unit Fashion and Faces International Lotus Holistic Centre Patricks School of Hairdressing Limited Plant & Food Research 	131	NZ College of Massage	
134G & H Training134G & H Training135People Potential Limited136Wellcare Education Limited137Alpha Training Centre137Avatar Institute of Learning137Carey Baptist College137Construction Trade Training Unit137Fashion and Faces International137Lotus Holistic Centre137Patricks School of Hairdressing Limited137Plant & Food Research	132	HLC	
 People Potential Limited Wellcare Education Limited Alpha Training Centre Avatar Institute of Learning Carey Baptist College Construction Trade Training Unit Fashion and Faces International Lotus Holistic Centre Patricks School of Hairdressing Limited Plant & Food Research 	133	Premier Hairdressing Academy	
 Wellcare Education Limited Wellcare Education Limited Alpha Training Centre Avatar Institute of Learning Carey Baptist College Construction Trade Training Unit Fashion and Faces International Lotus Holistic Centre Patricks School of Hairdressing Limited Plant & Food Research 	134	G & H Training	
137 Alpha Training Centre 137 Avatar Institute of Learning 137 Carey Baptist College 137 Construction Trade Training Unit 137 Fashion and Faces International 137 Lotus Holistic Centre 137 Patricks School of Hairdressing Limited 137 Plant & Food Research	135	People Potential Limited	
 Avatar Institute of Learning Avatar Institute of Learning Carey Baptist College Construction Trade Training Unit Fashion and Faces International Lotus Holistic Centre Patricks School of Hairdressing Limited Plant & Food Research 	136	Wellcare Education Limited	
 Carey Baptist College Construction Trade Training Unit Fashion and Faces International Lotus Holistic Centre Patricks School of Hairdressing Limited Plant & Food Research 	137	Alpha Training Centre	
 Construction Trade Training Unit Construction Trade Training Unit Fashion and Faces International Lotus Holistic Centre Patricks School of Hairdressing Limited Plant & Food Research 	137	Avatar Institute of Learning	
 Fashion and Faces International Lotus Holistic Centre Patricks School of Hairdressing Limited Plant & Food Research 	137	Carey Baptist College	
 Lotus Holistic Centre Patricks School of Hairdressing Limited Plant & Food Research 	137	Construction Trade Training Unit	
137 Patricks School of Hairdressing Limited 137 Plant & Food Research	137	Fashion and Faces International	
137 Plant & Food Research	137	Lotus Holistic Centre	
	137	Patricks School of Hairdressing Limited	
137 Polyethnic Institute of Studies	137	Plant & Food Research	
	137	Polyethnic Institute of Studies	



This measure shows the proportion of students in a given year that complete a qualification or re-enrol at the same tertiary education organisation in the following year.

23%			Median:	77%
6%	127	Action Adventure		70%
6%	128	New Zealand Skydiving School Ltd		70%
6%	129	Martin-Hautus		70%
5%	130	Elite Int School Of Beauty Therapy		70%
5%	131	New Zealand Welding School		69%
5%	132	Training For You Limited		69%
4%	133	ATC New Zealand		68%
4%	134	Te Kura Motuhake o Te Ataarangi Inc		68%
4%	135	Onsite Education		68%
2%	136	School of Business Ltd		68%
0%	137	Lotus Holistic Centre		68%
0%	138	Netcor Campus (NZ Education & Tourism)		68%
0%	139	G & H Training		67%
0%	140	SAE Institute		67%
0%	141	Taratahi Agricultural Training Centre		67%
0%	142	Community Colleges New Zealand Ltd		67%
0%	142	Queens Academic Group Limited		67%
0%	144	Maata Waka Enterprises		66%
0%	145	NZ College of Early Childhood Education		66%
	146	Te Kohanga Reo National Trust Board		66%
	147	Avonmore Tertiary Institute		65%



Waikato School of Hairdressing Limited

Successful Completion of Courses



Completion of Qualifications

This measure shows the proportion of courses in a given year that are successfully completed.

		Median:	85%		
148	Sue's Computer Training Company		77%	148	Rapu Ki Rua Institute
149	Te Wananga Whare Tapere O Takitimu		77%	149	Elite Int School Of Beauty Therapy
150	Success Maker Education Centre		76%	150	Action Adventure
151	The College of Future Learning NZ Ltd		76%	151	National College of Security Person
152	Bay of Plenty College of Homeopathy Ltd		76%	152	Anamata PTE - Whakatane
153	Vet Nurse plus Limited		76%	153	Crown Institute of Studies
154	Auckland Hotel & Chefs Training School		76%	154	Fairview Educational Services Limit
155	Action Adventure		75%	155	Metro Training Services (MTS)
156	Aronui Technical Training Centre		75%	156	Gestalt Institute of NZ
157	The Hairdressing Academy & Col of Beauty		75%	157	The Professional Bar & Restaurant
158	Whitireia New Zealand Limited		74%	158	CPS Training
159	Pacific Training Institute (PTI)		74%	159	Catholic Institute of Aotearoa NZ
160	Workforce Development Limited		73%	160	Whitireia New Zealand Limited
161	Alphacrucis Limited		73%	161	Mara Marketing Limited
162	Premier Hairdressing Academy		73%	162	The Hairdressing Academy & Col o
163	Elite Int School Of Beauty Therapy		73%	163	Advanced Training Academy Limite
164	Harrington\Vaughan Academy of Hairdress		72%	164	Advance Training Centres
165	Elliott Hairdressing Training Centre Ltd		72%	165	Aperfield Montessori Trust
166	G & H Training		72%	166	The NZ School of Travel & Tourism
167	New Zealand School of Education Limited		71%	167	North Shore International Academy
168	The Professional Bar & Restaurant School		71%	168	BEST Pacific Institute of Education

This measure shows the proportion of students in a given year who complete a qualification.

%		Media	an: 82%
%	148	Rapu Ki Rua Institute	68%
%	149	Elite Int School Of Beauty Therapy	66%
%	150	Action Adventure	66%
%	151	National College of Security Personnel	66%
%	152	Anamata PTE - Whakatane	65%
%	153	Crown Institute of Studies	65%
%	154	Fairview Educational Services Limited	65%
%	155	Metro Training Services (MTS)	65%
%	156	Gestalt Institute of NZ	63%
%	157	The Professional Bar & Restaurant School	62%
%	158	CPS Training	62%
%	159	Catholic Institute of Aotearoa NZ	62%
%	160	Whitireia New Zealand Limited	61%
%	161	Mara Marketing Limited	61%
%	162	The Hairdressing Academy & Col of Beauty	58%
%	163	Advanced Training Academy Limited	58%
%	164	Advance Training Centres	57%
%	165	Aperfield Montessori Trust	54%
%	166	The NZ School of Travel & Tourism	54%
%	167	North Shore International Academy (NSIA)	53%
%	168	BEST Pacific Institute of Education Ltd	52%

Organisation Type: Private Training Establishment Year: 2012



This measure shows the proportion of students in a given year who progress to study at a higher level after completing a qualification at levels 1 - 4.

Median: 23%



This measure shows the proportion of students in a given year that complete a qualification or re-enrol at the same tertiary education organisation in the following year.

Modian: 77%

		median:	11%
148	Quantum Education Group Limited		65%
149	English Teaching College		65%
150	The Learning Connexion Limited		65%
151	Aronui Technical Training Centre		64%
152	Fairview Educational Services Limited		64%
153	Taranaki Educare		64%
154	Advanced Training Academy Limited		63%
155	The Hairdressing Academy & Col of Beauty		63%
156	Sue's Computer Training Company		63%
157	Tectra Limited		63%
158	Workforce Development Limited		61%
159	Metro Training Services (MTS)		61%
160	South Pacific College of Natural Medicin		61%
161	The Professional Bar & Restaurant School		60%
162	Bay of Plenty College of Homeopathy Ltd		59%
163	Mara Marketing Limited		59%
164	Stotts Correspondence Education Ltd		58%
165	Te Roopu A Iwi o Te Arawa		58%
166	Crown Institute of Studies		58%
167	NZ College of Massage		57%
168	CPS Training		57%



Waikato School of Hairdressing Limited

Successful Completion of Courses



Completion of Qualifications

This measure shows the proportion of courses in a given year that are successfully completed.

	Me	edian:	85%		
169	International Aviation Academy of NZ Ltd		71%	169	Lotus Holistic Centre
170	BEST Pacific Institute of Education Ltd		71%	170	Plant & Food Research
171	Training For You Limited		70%	170	Te Kura Motuhake o Te Ataarangi Inc
172	Raffles College of Design and Commerce		69%	172	Pacific Training Institute (PTI)
173	Agribusiness Training Limited		68%	173	Adventure Education
174	Lotus Holistic Centre		67%	174	Te Ata Hou Trust
175	Adventure Education		67%	175	Nelson Technical Institute Ltd
176	Ecumenical Board of Theological Studies		67%	176	PEI
177	The Sir Edmund Hillary Outdoor Pursuits		66%	177	Success Maker Education Centre
178	The NZ School of Travel & Tourism		66%	178	ICL Business School
179	Advanced Training Academy Limited		65%	179	Queens Academic Group Limited
180	Naturopathic College of New Zealand		64%	180	Naturopathic College of New Zealand
181	Maata Waka Enterprises		64%	181	North Shore Language School
182	Te Kohanga Reo National Trust Board		63%	182	Agribusiness Training Limited
183	Workbase		62%	183	Computer Power (NZ) Ltd (Spherion)
184	EastBay Rural Education Activities Inc.		62%	184	Alphacrucis Limited
185	Mara Marketing Limited		61%	185	Te Whare Wananga O Te Pihopatanga
186	Gestalt Institute of NZ		61%	186	Community Colleges New Zealand Ltd
187	Advance Training Centres		59%	187	Ardmore Flying School
188	Stotts Correspondence Education Ltd		50%	188	Ellipse Institute
189	KAAT Trust		50%	189	Stotts Correspondence Education Ltd



who complete a qualification.

85%			Median:	82%
71%	169	Lotus Holistic Centre		50%
71%	170	Plant & Food Research		50%
70%	170	Te Kura Motuhake o Te Ataarangi Inc		50%
69%	172	Pacific Training Institute (PTI)		50%
68%	173	Adventure Education		49%
67%	174	Te Ata Hou Trust		44%
67%	175	Nelson Technical Institute Ltd		44%
67%	176	PEI		42%
66%	177	Success Maker Education Centre		41%
66%	178	ICL Business School		40%
65%	179	Queens Academic Group Limited		39%
64%	180	Naturopathic College of New Zealand		37%
64%	181	North Shore Language School		37%
63%	182	Agribusiness Training Limited		34%
62%	183	Computer Power (NZ) Ltd (Spherion)		34%
62%	184	Alphacrucis Limited		33%
61%	185	Te Whare Wananga O Te Pihopatanga		29%
61%	186	Community Colleges New Zealand Ltd		27%
59%	187	Ardmore Flying School		26%
50%	188	Ellipse Institute		21%
50%	189	Stotts Correspondence Education Ltd		17%

Organisation Type: Private Training Establishment Year: 2012



This measure shows the proportion of students in a given year who progress to study at a higher level after completing a qualification at levels 1 - 4.

Median: 23%



This measure shows the proportion of students in a given year that complete a qualification or re-enrol at the same tertiary education organisation in the following year.

Median: 77%

169	Royal Business College Limited	56%
170	Airways Training Centre	56%
171	Aromaflex Academy	55%
172	Alphacrucis Limited	54%
172	Te Whare Wananga O Te Pihopatanga	54%
174	East Auckland Performing Arts Limited	54%
175	Nelson Technical Institute Ltd	53%
176	Catholic Institute of Aotearoa NZ	53%
177	Adventure Education	52%
178	The NZ School of Travel & Tourism	52%
179	Computer Power (NZ) Ltd (Spherion)	51%
180	ICL Business School	50%
180	Success Maker Education Centre	50%
182	Ellipse Institute	49%
183	Aperfield Montessori Trust	48%
184	NZ School of Food and Wine Ltd	47%
185	Agribusiness Training Limited	47%
186	Occupational Safety Management (NZ) Ltd	45%
187	Naturopathic College of New Zealand	42%
188	Learning Post Ltd	41%
189	Ecumenical Board of Theological Studies	39%



Waikato School of Hairdressing Limited

Madian, 050/

Successful Completion of Courses



Completion of Qualifications

This measure shows the proportion of courses in a given year that are successfully completed.

		Median:	85%	
190	Computer Power (NZ) Ltd (Spherion)		46%	1
191	PEI		46%	1
192	Te Ata Hou Trust		44%	1
193	Te Whare Wananga O Te Pihopatanga		44%	1
194	Community Colleges New Zealand Ltd		30%	1
195	Ellipse Institute		24%	1
196	Chubb Training Solutions		7%	1
197	Plant & Food Research		0%	1

This measure shows the proportion of students in a given year who complete a qualification.

6		Median:	82%
6	190	Framework Solutions Limited	17%
6	191	Taranaki Educare	10%
6	192	New Zealand Playcentre Federation Inc	2%
6	193	Chubb Training Solutions	0%
6	193	Ecumenical Board of Theological Studies	0%
6	193	International Aviation Academy of NZ Ltd	0%
6	193	KAAT Trust	0%
6	193	Learning Post Ltd	
	193	Workbase	0%

Organisation Type: **Private Training Establishment** Year: **2012**



This measure shows the proportion of students in a given year who progress to study at a higher level after completing a qualification at levels 1 - 4.

Median: 23%



This measure shows the proportion of students in a given year that complete a qualification or re-enrol at the same tertiary education organisation in the following year.

Median: 77%

		weulan.	1170
190	PEI		32%
191	Framework Solutions Limited		31%
192	Plant & Food Research		30%
193	Literacy Aotearoa		28%
194	Chubb Training Solutions		23%
195	New Zealand Playcentre Federation Inc		19%
196	Avatar Institute of Learning		11%
197	Fashion and Faces International		11%
198	Workbase		9%
199	KAAT Trust		0%