

Tertiary Education Commission Te Amorangi Mātauranga Matua

All Private Training Establishments

Year: 2009



Successful Completion of **Courses**

Level 1-2	* %
Level 3-4	69%
Level 5-6	73%
Level 7-8	84%

nformation not available at this level

This measure shows the proportion of courses in a given year that are successfully completed.

About Private Training Establishments

Completion of Qualifications

Level 1-2	* %
Level 3-4	65%
Level 5-6	69%
Level 7-8	91%
Level 9-10	95%
*Information not av	ailable at this level

This measure shows the proportion of students in a given year who complete a qualification.

	ogression to Level Study
Level 1 Level 2 Level 3	* % * % 30%
Level 4	21%

*Information not available at this level

This measure shows the proportion of students in a given year who progress to study at a higher level after completing a qualification at levels 1-4.

Students Retained	in Study
Level 1-2	* %
Level 3-4	52%
Level 5-6	68%
Level 7-8	73%
Level 9-10	73%
*Information not available	at this level

This measure shows the proportion of students in a given year who complete a qualification or re-enrol at the same tertiary education organisation in the following year.

	ì
The TEC funds 199 individual Private Training Establishments	
through its Student Achievement Component fund. These	
organisations range in size from those receiving funding for fewer	
than 20 to those receiving funding for over 1,500 equivalent	
full-time student places. The details in this document are only about	
Student Achievement Component funded provision.	

In many cases, Private Training Establishments also receive other TEC or Government funding. This, along with the differences in size means that meaningful comparison between Private Training Establishments can be difficult.

The type of students at a specific Private Training Establishment will influence its performance as well as the quality of the provision. For example, part-time and extra-mural students often have work or family commitments and cannot devote as much time and energy to their studies. They may also have different study goals.

Government expectations of Private Training Establishments

The Government expects Private Training Establishments to:

- Enable students to complete high-quality qualifications that lead to employment or higher-level education
- Deliver tailored learning opportunities, such as marae and iwibased provision and Pasifika learning environments
- Provide specialised qualifications and training

Tertiary Education Strategy

The Tertiary Education Strategy calls for better performance from the tertiary education sector as well as raising achievement for all learners under 25, and for Māori and Pacific learners.

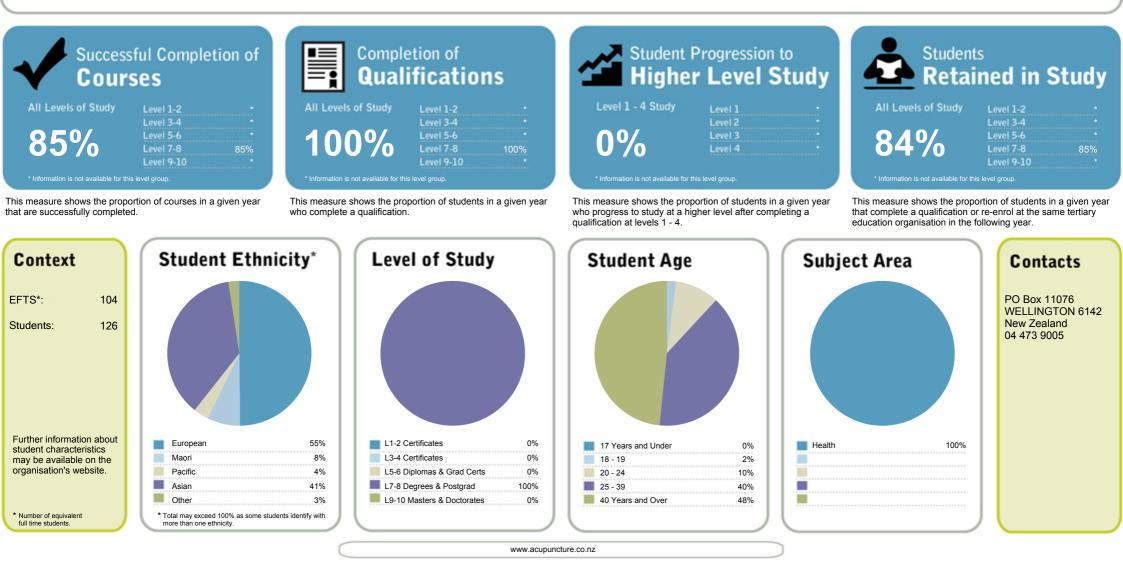
Context			
Number of students in	total:		47,715
Number of equivalent time student places:	full-		27,878
Student ethnicity* Level of study			
European	52%	Level 1-2	0%
Māori	26%	Level 3-4	58%
Pacific	17%	Level 5-6	28%
Asian	11%	Level 7-8	11%
Other	4%	Level 9-10	1%

*Total may exceed 100% as some students identify with more than one ethnicity.



NZ School of Acupuncture & TCM

Organisation Type: Private Training Establishment Year: 2009





www.tec.govt.nz

NZ School of Acupuncture & TCM

Successful Completion of nurses

Median: 74%

This measure shows the proportion of courses in a given year that are successfully completed.

1	EDENZ Colleges Ltd	100%	1	Act
1	Manaakitanga Aotearoa Charitable Trust	100%	1	Ag
5	South Pacific Bible College	99%	1	Air
6	Land Based Training Ltd	98%	1	AN
7	Tipu Ora Charitable Trust	98%	1	Arc
8	College of Law New Zealand Limited	98%	1	Са
9	Eastwest College of Intercultural Studie	97%	1	ED
10	Peter Minturn Goldsmith School Limited	97%	1	Ho
11	New Zealand College of Chiropractic	97%	1	La
12	NZ Training Centre	97%	1	Ma
13	NZ School of Outdoor Studies Limited	96%	1	NZ
14	The New Zealand Film & Television School	95%	1	NZ
15	Occupational Safety Management (NZ) Ltd	95%	1	Ра
16	South Seas Film and Television School	94%	1	So
17	Rangi Ruru Early Childhood College	93%	1	Та
18	Blueprint Centre For Learning	93%	1	Th
19	Air New Zealand Ltd (People Devt & Trng)	92%	1	Tra
20	Mr Barber Ltd	92%	1	Tri
21	NZ Inst of Electrolysis & Beauty Therapy	92%	1	Wh
22	ACTS Auckland City Training School	92%	21	AIS
23	Good Shepherd College - Te Hepara Pai	92%	22	Pa



Completion of Qualifications

This measure shows the proportion of students in a given year who complete a qualification.

1	Action Adventure	100%	
1	Agribusiness Training Limited	100%	
1	Air New Zealand Ltd (People Devt & Trng)	100%	
1	AMES Training & Resource Centre Limited	100%	
1	Ardmore Flying School Ltd	100%	
1	Carey Baptist College	100%	
1	EDENZ Colleges Ltd	100%	
1	Horowhenua Learning Centre	100%	
1	Land Based Training Ltd	100%	
1	Mahurangi Technical Institute	100%	
1	NZ College of Early Childhood Education	100%	
1	NZ School of Acupuncture & TCM	100%	
1	Pacific Intl Hotel Mgmt School	100%	
1	South Pacific Bible College	100%	
1	Taranaki Educare Training Trust	100%	
1	The Learning Connexion Ltd	100%	
1	Trade Education	100%	
1	Trinity Methodist Theological College	100%	
1	Whitecliffe College of Arts and Design	100%	
21	AIS St Helens	99%	
22	Pathways College of Bible & Mission	99%	

Organisation Type: Private Training Establishment

Median: 20%

Year: 2009



This measure shows the proportion of students in a given year who progress to study at a higher level after completing a qualification at levels 1 - 4.

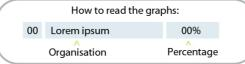
1	Pacific Training Institute	100%	
1	Peter Minturn Goldsmith School Limited	100%	
3	AMES Training & Resource Centre Limited	85%	
4	Manaakitanga Aotearoa Charitable Trust	83%	
5	Hungry Creek Art And Crafts School	73%	
6	Natcoll Design Technology	71%	
7	Whitecliffe College of Arts and Design	69%	
8	Hair to Train	67%	
8	Palmerston North School of Design	67%	
10	Alphacrucis Limited	66%	
11	New Zealand Tertiary College	65%	
12	Learning Post Limited	62%	
13	Martin-Hautus Pacific Peoples Inst	60%	
14	Taranaki Educare Training Trust	57%	
15	Te Wananga Takiura	56%	
16	International Travel College of NZ	53%	
17	Sir George Seymour College	50%	
18	AIS St Helens	50%	
18	Laidlaw College	50%	
18	Te Kura Motuhake O Te Ataarangi	50%	
21	Fairview Educational Services Limited	47%	



This measure shows the proportion of students in a given year that complete a gualification or re-enrol at the same tertiary education organisation in the following year.

Median: 669

0%	1	Manaakitanga Aotearoa Charitable Trust	100%
0%	1	RuralTec Ltd	100%
5%	1	Taranaki Educare Training Trust	100%
3%	5	Trade Education	97%
3%	6	The New Zealand Film & Television School	96%
1%	7	Elliott Hairdressing Training Centre	96%
9%	8	Peter Minturn Goldsmith School Limited	95%
7%	9	Air New Zealand Ltd (People Devt & Trng)	94%
7%	10	EDENZ Colleges Ltd	94%
6%	11	Faith Bible College	93%
5%	12	Excel Ministries Schl of Performing Arts	92%
2%	13	South Pacific Bible College	92%
0%	14	The New Zealand School of Radio	91%
7%	15	South Seas Film and Television School	91%
6%	16	Wellington School of Beauty 2005 Ltd	90%
3%	17	New Zealand College of Chiropractic	90%
0%	18	Computer Power Institute	89%
0%	19	Te Kura Motuhake O Te Ataarangi	88%
0%	20	Sir Edmund Hillary Outdoor Pursuits	88%
0%	21	Blueprint Centre For Learning	87%
7%	22	College of Law New Zealand Limited	87%



Median: 71%



www.tec.govt.nz

NZ School of Acupuncture & TCM

Successful Completion of ourses

This measure shows the proportion of courses in a given year that are successfully completed.

	Med	dian:	74%		
24	New Zealand College of Chinese Medicine		91%	23	Ma
25	Pacific Intl Hotel Mgmt School		91%	24	Mr
26	New Zealand Institute of Education 2007		91%	25	Th
27	Te Ata Hou Trust		90%	26	NZ
28	Kyrewood Equestrian Centre		90%	27	Ru
29	Sir Edmund Hillary Outdoor Pursuits		90%	28	Ne
30	Carey Baptist College		90%	29	Ne
31	Advance Training Centres Limited		90%	30	De
32	Travel Careers and Training Limited		89%	31	Co
33	Alpha Training and Development Centre		89%	32	Blu
34	Mahurangi Technical Institute		89%	33	Life
35	Airways Training Centre		88%	34	Ky
36	ACE Training Limited		88%	35	Ea
37	Ellipse Institute		88%	36	AC
38	WellCare Education Ltd		88%	37	Ne
39	The New Zealand School of Radio		88%	38	Ph
40	New Zealand Tertiary College		87%	39	So
41	Design and Arts College of New Zealand		87%	40	Inte
42	Sir George Seymour College		87%	41	We
43	Whitecliffe College of Arts and Design		86%	42	Fa
44	National School of Aesthetics		86%	43	Elli



Completion of Qualifications

This measure shows the proportion of students in a given year who complete a qualification.

		Median:	71%
23	Manaakitanga Aotearoa Charitable Trust		98%
24	Mr Barber Ltd		98%
25	The New Zealand Film & Television School		98%
26	NZ Inst of Electrolysis & Beauty Therapy		96%
27	RuralTec Ltd		95%
28	Nelson Technical Institute Ltd		94%
29	New Zealand School of Education Limited		94%
30	Design and Arts College of New Zealand		94%
31	Corporate Academy Group		93%
32	Blueprint Centre For Learning		93%
33	Lifeway College		93%
34	Kyrewood Equestrian Centre		93%
35	Eastwest College of Intercultural Studie		92%
36	ACTS Auckland City Training School		92%
37	New Zealand Radio Training School		92%
38	Phlair International College		91%
39	South Seas Film and Television School		91%
40	International Pacific College		90%
41	WellCare Education Ltd		89%
42	Faith Bible College		89%
43	Elliott Hairdressing Training Centre		89%

Organisation Type: Private Training Establishment

Year: 2009



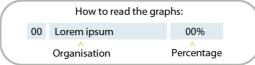
This measure shows the proportion of students in a given year who progress to study at a higher level after completing a qualification at levels 1 - 4.

22	Design and Arts College of New Zealand	44%	23	Pacific
24	ATC New Zealand	42%	25	Sir Ge
25	Rapu Ki Rua Institute	42%	26	Corpor
26	Academy of Diving Trust	42%	27	The Ha
27	Ministry Training College of NZ	41%	28	AMES
28	BEST Pacific Institute of Education	40%	29	Samal
29	Mara Marketing Ltd	40%	30	Welling
30	New Zealand Welding School	39%	31	New Z
31	Servilles Academy of Hairdressing	39%	32	Rangi
32	NZ Institute of Sport	38%	33	Natcol
33	Agriculture New Zealand	38%	34	Travel
34	Cut Above Academy	36%	35	New Z
35	Turanga Ararau	34%	36	Ardmo
36	New Zealand Management Academies Ltd	34%	36	New Z
37	Workforce Development Limited	34%	38	NZ Scl
38	Advance Training Centres Limited	33%	39	Interna
38	Education & Training Consultants	33%	39	NZ Tra
38	The Professional Bar & Restaurant School	33%	41	Media
42	Academy New Zealand - Group	33%	42	CPS T
43	Waikato School of Hairdressing Limited	32%	43	Horow
44	Training For You Ltd	31%	44	Kyrewo



This measure shows the proportion of students in a given year that complete a qualification or re-enrol at the same tertiary education organisation in the following year.

Median:	20%			Median:	66%
	44%	23	Pacific Intl Hotel Mgmt School		86%
	42%	25	Sir George Seymour College		86%
	42%	26	Corporate Academy Group		86%
	42%	27	The Hairdressing College		85%
	41%	28	AMES Training & Resource Centre Limited		85%
	40%	29	Samala Robinson Academy		85%
	40%	30	Wellington Nannies College Limited		85%
	39%	31	New Zealand College of Chinese Medicine		85%
	39%	32	Rangi Ruru Early Childhood College		85%
	38%	33	Natcoll Design Technology		84%
	38%	34	Travel Careers and Training Limited		84%
	36%	35	New Zealand Tertiary College		84%
	34%	36	Ardmore Flying School Ltd		84%
	34%	36	New Zealand Skydiving School Ltd		84%
	34%	38	NZ School of Acupuncture & TCM		84%
	33%	39	International Pacific College		83%
	33%	39	NZ Training Centre		83%
	33%	41	Media Design School Limited		83%
	33%	42	CPS Training		83%
	32%	43	Horowhenua Learning Centre		82%
	31%	44	Kyrewood Equestrian Centre		82%





www.tec.govt.nz

NZ School of Acupuncture & TCM

Median: 74%

Successful Completion of Courses

This measure shows the proportion of courses in a given year that are successfully completed.

	Mec	lian:	74%		
45	Whitireia Performing Arts Company		86%	44	In
46	New Zealand Radio Training School		86%	45	Pe
47	Porse ECE Training (NZ) Ltd		86%	45	T۲
48	Solomon Group		86%	47	N
49	Excel Ministries Schl of Performing Arts		86%	48	Tł
50	North Shore International Academy		85%	49	С
51	Queenstown Resort College		85%	50	N
52	Bethlehem Tertiary Institute		85%	51	W
53	NZ School of Acupuncture & TCM		85%	52	S
54	South Pacific College of Natural Therapy		85%	53	С
55	Wellington Nannies College Limited		84%	54	A
56	New Zealand Institute of Fashion Tech		84%	55	As
57	Faith Bible College		83%	56	Te
58	Pathways College of Bible & Mission		83%	57	Ai
59	Taranaki Educare Training Trust		83%	58	Te
60	Phlair International College		82%	59	Po
61	Ashton Warner Nanny Academy		82%	60	R
62	Te Wananga Takiura		82%	61	M
63	Academy New Zealand - Group		82%	62	W
64	Aperfield Montessori Trust		82%	63	A
65	Canterbury College of Natural Medicine		82%	64	AI



Completion of Qualifications

This measure shows the proportion of students in a given year who complete a qualification.

		wiediam.	11/0	
44	International College of Camille		89%	
45	Peter Minturn Goldsmith School Limited		88%	
45	The New Zealand School of Radio		88%	
47	New Zealand Career College Limited		87%	
48	The Hairdressing College		87%	
49	College of Law New Zealand Limited		86%	
50	National School of Aesthetics		86%	
51	Waikato Centre for Herbal Medicine Ltd		86%	
52	Solomon Group		86%	
53	Community Colleges New Zealand Ltd		85%	
54	ACE Training Limited		85%	
55	Ashton Warner Nanny Academy		84%	
56	Te Ata Hou Trust		83%	
57	Airways Training Centre		83%	
58	Tectra Limited		83%	
59	Porse ECE Training (NZ) Ltd		83%	
60	Rangi Ruru Early Childhood College		83%	
61	Media Design School Limited		82%	
62	Wellington Nannies College Limited		82%	
63	Academy New Zealand - Group		82%	
64	Alpha Training and Development Centre		82%	

Organisation Type: Private Training Establishment

Year: 2009



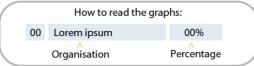
This measure shows the proportion of students in a given year who progress to study at a higher level after completing a qualification at levels 1 - 4.

45	ACTS Auckland City Training School	31%	44	Land Ba
46	New Zealand Institute of Fashion Tech	31%	44	NZ Inst o
47	Going Places	31%	47	Whiteclif
48	Winters the School of Hairdressing	30%	48	Queenst
49	Advanced Training Academy Limited	29%	49	Advance
50	Practical Education Institute Ltd	29%	50	Eastwes
51	Anamata	29%	51	The Nan
52	Action Adventure	28%	52	Academ
53	Phlair International College	28%	53	ACE Tra
55	Quality Education	28%	54	Design a
56	Excel Ministries Schl of Performing Arts	27%	55	Lotus Ho
57	Corporate Academy Group	27%	56	New Zea
58	Agribusiness Training Limited	26%	57	Ministry
59	Waikato Institute of Education	26%	58	National
60	EOS Computer Training Limited	26%	59	New Zea
61	Directions Appearance Technology Trng	25%	60	Phlair Int
61	IT Training Limited	25%	61	Ashton V
61	Metro Training Services Limited	25%	62	Agricultu
61	The New Zealand School of Radio	25%	63	Tipu Ora
65	Naturopathic College of N Z Ltd	25%	64	Gestalt I
65	Polyethnic Institute of Studies	25%	65	Hungry (



This measure shows the proportion of students in a given year that complete a qualification or re-enrol at the same tertiary education organisation in the following year.

Median:	20%			Median:	66%
	31%	44	Land Based Training Ltd		82%
	31%	44	NZ Inst of Electrolysis & Beauty Therapy		82%
	31%	47	Whitecliffe College of Arts and Design		82%
	30%	48	Queenstown Resort College		82%
	29%	49	Advanced Training Academy Limited		81%
	29%	50	Eastwest College of Intercultural Studie		81%
	29%	51	The Nanny Centre New Zealand Limited		81%
	28%	52	Academy New Zealand - Group		80%
	28%	53	ACE Training Limited		80%
	28%	54	Design and Arts College of New Zealand		80%
	27%	55	Lotus Holistic Centre		80%
	27%	56	New Zealand Radio Training School		79%
	26%	57	Ministry Training College of NZ		78%
	26%	58	National School of Aesthetics		78%
	26%	59	New Zealand School of Education Limited		78%
	25%	60	Phlair International College		78%
	25%	61	Ashton Warner Nanny Academy		78%
	25%	62	Agriculture New Zealand		78%
	25%	63	Tipu Ora Charitable Trust		77%
	25%	64	Gestalt Institute of NZ		76%
	25%	65	Hungry Creek Art And Crafts School		75%



Median: 71%



www.tec.govt.nz

NZ School of Acupuncture & TCM

Median: 74%

Successful Completion of nurses

This measure shows the proportion of courses in a given year that are successfully completed.

		Median:	74%		
66	Ardmore Flying School Ltd		82%	65	s
67	Techtorium NZ Institute of Info Tech		81%	66	R
68	Samala Robinson Academy		81%	67	S
69	Horowhenua Learning Centre		81%	68	E
70	Taruna College		81%	69	N
71	Media Design School Limited		81%	70	E
72	Wellpark College of Natural Therapies		80%	71	A
73	Corporate Academy Group		80%	72	T
74	Tectra Limited		80%	73	н
75	Pacific Training Institute		80%	74	М
76	AMES Training & Resource Centre Limited		80%	75	TI
77	Agriculture New Zealand		79%	76	Та
78	DAS Training Solutions Limited		79%	77	Т
79	Lotus Holistic Centre		79%	78	N
80	AIS St Helens		79%	79	С
81	Hungry Creek Art And Crafts School		79%	80	N
82	Freelance Animation School Limited		79%	81	N
83	Laidlaw College		79%	82	Т
84	Sues Unlimited		78%	83	Ν
85	New Zealand School of Education Limited		78%	84	н
86	Academy of Diving Trust		78%	85	A



This measure shows the proportion of students in a given year who complete a qualification.

Madian, 710

		Median:	71%	
65	Sir George Seymour College		82%	
66	Rapu Ki Rua Institute		81%	
67	Samala Robinson Academy		81%	
68	Excel Ministries Schl of Performing Arts		80%	
69	Netcor Campus (NZ Education & Tourism)		80%	
70	Eastbay Rural Ed Activities Prog (REAP)		80%	
71	Advance Training Centres Limited		80%	
72	The New Zealand College of Massage		80%	
73	Hungry Creek Art And Crafts School		80%	
74	Ministry Training College of NZ		80%	
75	The College of Future Learning NZ		79%	
76	Taruna College		79%	
77	Training For You Ltd		78%	
78	New Zealand Tertiary College		78%	
79	Computer Power Institute		78%	
80	Natcoll Design Technology		77%	
81	New Zealand Institute of Fashion Tech		77%	
82	Travel Careers and Training Limited		77%	
83	New Zealand Institute of Education 2007		76%	
84	Hair to Train		76%	
85	Agriculture New Zealand		76%	

Organisation Type: Private Training Establishment

Year: 2009



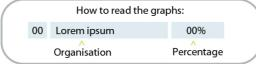
This measure shows the proportion of students in a given year who progress to study at a higher level after completing a qualification at levels 1 - 4.

		wicdian.	2070	
67	Tectra Limited		24%	66
68	Quantum Learning NZ Ltd		23%	67
69	Aronui Technical Training Centre		22%	68
70	Northern Business College (Head Office)		22%	69
71	Raffles College of Design and Commerce		21%	70
72	The Hairdressing College		21%	71
73	Sir Edmund Hillary Outdoor Pursuits		21%	72
74	National College of Security Personnel		20%	73
74	Solomon Group		20%	74
74	The Hairdressing Academy Ltd		20%	75
78	Avonmore Tertiary Academy		19%	76
79	The Nanny Centre New Zealand Limited		19%	77
80	Electec National College of Technology		18%	78
80	Te Ata Hou Trust		18%	79
82	EDENZ Colleges Ltd		17%	80
83	Ashton Warner Nanny Academy		17%	81
83	Eastbay Rural Ed Activities Prog (REAP)		17%	82
85	RuralTec Ltd		16%	83
86	Mahurangi Technical Institute		16%	84
87	Stotts Cengage Education		16%	85
88	DAS Training Solutions Limited		16%	86



This measure shows the proportion of students in a given year that complete a qualification or re-enrol at the same tertiary education organisation in the following year.

Median:	20%			Median:	66%
	24%	66	South Pacific College of Natural Therapy		75%
	23%	67	Alpha Training and Development Centre		75%
	22%	68	Porse ECE Training (NZ) Ltd		75%
	22%	69	Mr Barber Ltd		75%
	21%	70	WellCare Education Ltd		74%
	21%	71	NZ School of Food & Wine		74%
	21%	72	Canterbury College of Natural Medicine		74%
	20%	73	BEST Pacific Institute of Education		73%
	20%	74	Academy of Diving Trust		73%
	20%	75	NZ Graduate School of Education		72%
	19%	76	AIS St Helens		72%
	19%	77	Lifeway College		72%
	18%	78	Wellpark College of Natural Therapies		72%
	18%	79	Netcor Campus (NZ Education & Tourism)		72%
	17%	80	Headquarters Hairdressing Academy		71%
	17%	81	Vineyard College		71%
	17%	82	Northern Business College (Head Office)		71%
	16%	83	Mahurangi Technical Institute		71%
	16%	84	Carey Baptist College		71%
	16%	85	Turanga Ararau		70%
	16%	86	NZ College of Early Childhood Education		70%





www.tec.govt.nz

NZ School of Acupuncture & TCM

Median: 74%

Successful Completion of nurses

This measure shows the proportion of courses in a given year that are successfully completed.

Mediar	1: 74%		
Anamata	78%	86	The N
Ministry Training College of NZ	78%	87	NZ Sc
Rapu Ki Rua Institute	77%	88	New Z
Hair to Train	77%	89	DAS 1
Lifeway College	77%	90	Aroma
Premier Hairdressing College	77%	91	New Z
RuralTec Ltd	77%	92	South
NZ College of Early Childhood Education	77%	93	Premi
Martin-Hautus Pacific Peoples Inst	76%	94	Vineya
Natcoll Design Technology	76%	95	Turan
Electec National College of Technology	76%	96	Auckla
MSL Training Limited	76%	97	Aronu
ATC New Zealand	75%	98	Aperfi
Community Colleges New Zealand Ltd	75%	99	MSL 1
Aronui Technical Training Centre	74%	100	Electe
Agribusiness Training Limited	74%	101	Acade
Alphacrucis Limited	74%	102	Heado
NZ Institute of Sport	74%	103	NZ Gr
The Learning Connexion Ltd	74%	104	NZ Sc
Raffles College of Design and Commerce	74%	105	Sues
Palmerston North School of Design	74%	106	Intern
	AnamataMinistry Training College of NZRapu Ki Rua InstituteHair to TrainLifeway CollegePremier Hairdressing CollegeRuralTec LtdNZ College of Early Childhood EducationMartin-Hautus Pacific Peoples InstNatcoll Design TechnologyElectec National College of TechnologyMSL Training LimitedATC New ZealandCommunity Colleges New Zealand LtdAronui Technical Training CentreAgribusiness Training LimitedNz Institute of SportThe Learning Connexion LtdRaffles College of Design and Commerce	Anamata78%Ministry Training College of NZ78%Rapu Ki Rua Institute77%Hair to Train77%Lifeway College77%Premier Hairdressing College77%RuralTec Ltd77%NZ College of Early Childhood Education77%Martin-Hautus Pacific Peoples Inst76%Natcoll Design Technology76%Electec National College of Technology76%ATC New Zealand75%Community Colleges New Zealand Ltd75%Aronui Technical Training Centre74%Aphacrucis Limited74%NZ Institute of Sport74%The Learning Connexion Ltd74%Raffles College of Design and Commerce74%	Anamata78%86Ministry Training College of NZ78%87Rapu Ki Rua Institute77%88Hair to Train77%89Lifeway College77%90Premier Hairdressing College77%91RuralTec Ltd77%92NZ College of Early Childhood Education77%93Martin-Hautus Pacific Peoples Inst76%95Electec National College of Technology76%96MSL Training Limited76%97ATC New Zealand75%98Community Colleges New Zealand Ltd75%98Aronui Technical Training Centre74%100Agribusiness Training Limited74%102NZ Institute of Sport74%104Raffles College of Design and Commerce74%104



Completion of Qualifications

This measure shows the proportion of students in a given year who complete a qualification.

		wedian:	71%	
86	The Nanny Centre New Zealand Limited		75%	
87	NZ School of Outdoor Studies Limited		75%	
88	New Zealand Management Academies Ltd		75%	
89	DAS Training Solutions Limited		75%	
90	Aromaflex International Aromatherapy Sch		74%	
91	New Zealand College of Chinese Medicine		74%	
92	South Pacific College of Natural Therapy		74%	
93	Premier Hairdressing College		73%	
94	Vineyard College		73%	
95	Turanga Ararau		73%	
96	Auckland Hotel & Chefs Training School		72%	
97	Aronui Technical Training Centre		72%	
98	Aperfield Montessori Trust		72%	
99	MSL Training Limited		71%	
100	Electec National College of Technology		71%	
101	Academy of Diving Trust		71%	
102	Headquarters Hairdressing Academy		70%	
103	NZ Graduate School of Education		70%	
104	NZ School of Food & Wine		70%	
105	Sues Unlimited		70%	
106	International Travel College of NZ		69%	

Organisation Type: Private Training Establishment

Year: 2009



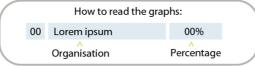
This measure shows the proportion of students in a given year who progress to study at a higher level after completing a qualification at levels 1 - 4.

	incold.	1. 2070		
89	Vineyard College	16%	87	Aronui
90	Adventure Education Limited	15%	88	Te Wa
91	Aromaflex International Aromatherapy Sch	14%	89	Rapu I
91	Crown Institute of Studies	14%	90	New Z
91	Institute of Applied Learning Limited	14%	91	Taruna
94	The New Zealand College of Massage	14%	92	Northla
95	Occupational Safety Management (NZ) Ltd	14%	93	The N
96	Horowhenua Learning Centre	14%	94	Bethle
97	Headquarters Hairdressing Academy	13%	95	Hair to
97	NZ School of Food & Wine	13%	96	G and
99	Tipu Ora Charitable Trust	13%	97	Freela
100	Lifeway College	13%	98	Cut At
100	Te Roopu a lwi o Te Arawa	13%	98	Solom
102	MSL Training Limited	12%	100	NZ Sc
103	Waikato Institute for Leisure & Sport	12%	101	New Z
104	New Zealand Institute of Education 2007	12%	102	Electe
105	Netcor Campus (NZ Education & Tourism)	11%	103	Interna
106	Auckland Hotel & Chefs Training School	11%	104	New Z
106	Wellington Nannies College Limited	11%	105	Fairvie
108	Ag Challenge Ltd	11%	106	Laidla
109	Samala Robinson Academy	11%	107	ATC N



This measure shows the proportion of students in a given year that complete a gualification or re-enrol at the same tertiary education organisation in the following year.

Median:	20%		Ν	ledian:	66%
	16%	87	Aronui Technical Training Centre		70%
	15%	88	Te Wananga Takiura		70%
	14%	89	Rapu Ki Rua Institute		70%
	14%	90	New Zealand Institute of Fashion Tech		69%
	14%	91	Taruna College		69%
	14%	92	Northland Hairdressing Training School		68%
	14%	93	The New Zealand College of Massage		67%
	14%	94	Bethlehem Tertiary Institute		67%
	13%	95	Hair to Train		67%
	13%	96	G and H Training Limited		67%
	13%	97	Freelance Animation School Limited		67%
	13%	98	Cut Above Academy		67%
	13%	98	Solomon Group		67%
	12%	100	NZ School of Outdoor Studies Limited		66%
	12%	101	New Zealand Institute of Education 2007		66%
	12%	102	Electec National College of Technology		66%
	11%	103	International Travel College of NZ		66%
	11%	104	New Zealand Career College Limited		65%
	11%	105	Fairview Educational Services Limited		65%
	11%	106	Laidlaw College		65%
	11%	107	ATC New Zealand		65%



Median: 71%



www.tec.govt.nz

NZ School of Acupuncture & TCM

Successful Completion of Courses



This measure shows the proportion of courses in a given year that are successfully completed.

	Ме	dian:	74%		
108	The Nanny Centre New Zealand Limited		73%	107	IT Training
109	Waikato Centre for Herbal Medicine Ltd		73%	108	NZ Institute
110	Vineyard College		73%	109	Lotus Holist
111	Headquarters Hairdressing Academy		73%	110	Queenstow
112	Eastbay Rural Ed Activities Prog (REAP)		73%	112	Cut Above
113	Elite International		73%	113	Techtorium
114	NZ Graduate School of Education		72%	114	Elite Interna
115	International Pacific College		72%	115	BEST Pacif
116	Auckland Hotel & Chefs Training School		72%	116	Northland H
117	Turanga Ararau		72%	116	Te Kura Mo
118	Education & Training Consultants		72%	118	Te Wanang
119	Target Education		72%	119	Maata Wak
120	Ag Challenge Ltd		72%	120	New Zealar
121	New Zealand Management Academies Ltd		72%	121	Quantum Le
122	International College of Camille		71%	122	Alphacrucis
123	Wellington Catholic Education Centre		71%	123	Servilles Ac
124	Te Wananga Whare Tapere O Takitimu		71%	124	Adventure E
125	SAE Institute		71%	125	Anamata
126	New Zealand Career College Limited		71%	126	Pacific Train
127	IT Training Limited		71%	127	SAE Institut
128	New Zealand Career College (2010) Ltd		71%	128	Canterbury



This measure shows the proportion of students in a given year who complete a qualification.

ó			Median:	71%	
Ď	107	IT Training Limited		69%	
Ď	108	NZ Institute of Sport		69%	
Ď	109	Lotus Holistic Centre		68%	
Ď	110	Queenstown Resort College		68%	
ó	112	Cut Above Academy		67%	
Ď	113	Techtorium NZ Institute of Info Tech		67%	
Ď	114	Elite International		67%	
Ď	115	BEST Pacific Institute of Education		67%	
ó	116	Northland Hairdressing Training School		67%	
Ď	116	Te Kura Motuhake O Te Ataarangi		67%	
ó	118	Te Wananga Whare Tapere O Takitimu		67%	
Ď	119	Maata Waka Enterprises		66%	
Ď	120	New Zealand Welding School		66%	
Ď	121	Quantum Learning NZ Ltd		66%	
ó	122	Alphacrucis Limited		65%	
Ď	123	Servilles Academy of Hairdressing		64%	
ó	124	Adventure Education Limited		63%	
Ď	125	Anamata		63%	
Ď	126	Pacific Training Institute		62%	
Ď	127	SAE Institute		62%	
Ď	128	Canterbury College of Natural Medicine		62%	

Organisation Type: Private Training Establishment

Year: 2009



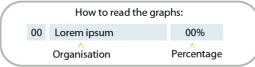
This measure shows the proportion of students in a given year who progress to study at a higher level after completing a qualification at levels 1 - 4.

)		I.	neulan.	20 /0		
6	110	Air New Zealand Ltd (People Devt & Trng)		10%	108	Workfor
6	111	Elliott Hairdressing Training Centre		10%	110	Alphacr
6	112	Wellington School of Beauty 2005 Ltd		10%	111	Aucklan
6	113	Porse ECE Training (NZ) Ltd		10%	112	Te Ata I
6	114	ILP Education & Training Ltd		10%	113	Eastbay
6	115	Computer Power Institute		9%	114	North S
6	116	New Zealand Radio Training School		9%	115	Internat
6	117	Travel Careers and Training Limited		8%	116	NZ Insti
6	118	North Shore International Academy		8%	117	DAS Tra
6	119	Mr Barber Ltd		8%	118	ACTS A
6	120	Ruben Blades Hairdressing Academy		7%	119	Servilles
6	121	G and H Training Limited		7%	120	Maata V
6	122	Taruna College		7%	121	Avonmo
6	123	Ellipse Institute		7%	122	New Ze
6	124	WellCare Education Ltd		6%	123	SAE Ins
6	125	Northland Hairdressing Training School		6%	124	Martin-H
6	126	Premier Hairdressing College		6%	125	Educati
6	127	Chubb New Zealand Limited		5%	126	Waikato
6	128	Framework Solutions Ltd		5%	127	Premier
6	129	New Zealand College of Chinese Medicine		5%	128	Ellipse I
6	130	Community Colleges New Zealand Ltd		4%	129	Elite Inte



This measure shows the proportion of students in a given year that complete a qualification or re-enrol at the same tertiary education organisation in the following year.

Median:	20%			Median:	66%
	10%	108	Workforce Development Limited		65%
	10%	110	Alphacrucis Limited		64%
	10%	111	Auckland Hotel & Chefs Training School		64%
	10%	112	Te Ata Hou Trust		64%
	10%	113	Eastbay Rural Ed Activities Prog (REAP)		63%
	9%	114	North Shore International Academy		63%
	9%	115	International College of Camille		63%
	8%	116	NZ Institute of Sport		62%
	8%	117	DAS Training Solutions Limited		62%
	8%	118	ACTS Auckland City Training School		62%
	7%	119	Servilles Academy of Hairdressing		62%
	7%	120	Maata Waka Enterprises		62%
	7%	121	Avonmore Tertiary Academy		61%
	7%	122	New Zealand Management Academies Ltd		61%
	6%	123	SAE Institute		61%
	6%	124	Martin-Hautus Pacific Peoples Inst		61%
	6%	125	Education & Training Consultants		60%
	5%	126	Waikato Centre for Herbal Medicine Ltd		60%
	5%	127	Premier Hairdressing College		60%
	5%	128	Ellipse Institute		60%
	4%	129	Elite International		60%





www.tec.govt.nz

NZ School of Acupuncture & TCM

Successful Completion of nurses

This measure shows the proportion of courses in a given year that are successfully completed.

	I	Median:	74%		
129	Cut Above Academy		71%	129	Polyethnic Ins
130	Tumahaurangi Trust		71%	130	G and H Trair
131	G and H Training Limited		70%	131	National Colle
132	CPS Training		70%	132	Laidlaw Colle
133	Northland Hairdressing Training School		69%	133	CPS Training
134	Ecumenical Board of Theological Studies		69%	133	Palmerston N
135	The College of Future Learning NZ		69%	135	Quality Educa
136	Netcor Campus (NZ Education & Tourism)		69%	136	North Shore I
137	National College of Security Personnel		68%	137	Avonmore Te
138	Fairview Educational Services Limited		68%	138	Fairview Educ
139	School of Business Limited		68%	139	Going Places
140	NZ School of Food & Wine		68%	140	AMS Group T
141	Quantum Learning NZ Ltd		68%	141	Bethlehem Te
142	Maata Waka Enterprises		67%	142	ATC New Zea
143	International College of Auckland		67%	143	Waikato Instit
144	Trade Education		67%	144	EOS Comput
146	Te Kura Motuhake O Te Ataarangi		67%	145	Ag Challenge
147	The Professional Bar & Restaurant School		66%	146	Waikato Scho
148	Waikato Institute for Leisure & Sport		66%	147	Raffles Colleg
149	New Zealand Welding School		66%	148	Freelance An
150	Workforce Development Limited		66%	149	Waikato Instit



This measure shows the proportion of students in a given year who complete a qualification.

ò		Mediar	1: 71%
Ď	129	Polyethnic Institute of Studies	61%
b	130	G and H Training Limited	61%
b	131	National College of Security Personnel	61%
b	132	Laidlaw College	61%
Ď	133	CPS Training	60%
b	133	Palmerston North School of Design	60%
Ď	135	Quality Education	59%
b	136	North Shore International Academy	59%
Ď	137	Avonmore Tertiary Academy	59%
b	138	Fairview Educational Services Limited	58%
Ď	139	Going Places	58%
b	140	AMS Group Training	58%
Ď	141	Bethlehem Tertiary Institute	57%
ó	142	ATC New Zealand	56%
Ď	143	Waikato Institute of Education	55%
b	144	EOS Computer Training Limited	55%
Ď	145	Ag Challenge Ltd	55%
b	146	Waikato School of Hairdressing Limited	55%
Ď	147	Raffles College of Design and Commerce	54%
b	148	Freelance Animation School Limited	52%
Ď	149	Waikato Institute for Leisure & Sport	51%

Organisation Type: Private Training Establishment

Year: 2009



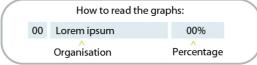
This measure shows the proportion of students in a given year who progress to study at a higher level after completing a qualification at levels 1 - 4.

	ivieu	ian.	20%
131	Elite International		4%
132	AMS Group Training		3%
133	Alpha Training and Development Centre		0%
133	Blueprint Centre For Learning		0%
133	International College of Auckland		0%
133	International College of Camille		0%
133	Kyrewood Equestrian Centre		0%
133	Land Based Training Ltd		0%
133	National School of Aesthetics		0%
133	Nelson Technical Institute Ltd		0%
133	NZ Inst of Electrolysis & Beauty Therapy		0%
133	NZ School of Acupuncture & TCM		0%
133	NZ School of Outdoor Studies Limited		0%
133	Plant and Food Research		0%
133	School of Business Limited		0%
133	Success Maker Education Centre		0%
133	The College of Future Learning NZ		0%
133	The NZ School of Travel & Tourism		0%
133	Trade Education		0%
133	Tumahaurangi Trust		0%



This measure shows the proportion of students in a given year that complete a qualification or re-enrol at the same tertiary education organisation in the following year.

4% 130 Airways Training Centre	59%
3% 131 Nelson Technical Institute Ltd	59%
0% 132 Tectra Limited	59%
0% 133 Te Whare Wananga O Te Pihopatanga	59%
0% 134 IT Training Limited	58%
0% 135 Waikato Institute of Education	57%
0% 136 Training For You Ltd	57%
0% 137 Waikato Institute for Leisure & Sport	57%
0% 138 Waikato School of Hairdressing Limited	57%
0% 139 Sues Unlimited	57%
0% 140 Anamata	56%
0% 141 Good Shepherd College - Te Hepara Pai	56%
0% 142 New Zealand Welding School	56%
0% 143 Bay of Plenty College of Homeopathy	55%
0% 144 Community Colleges New Zealand Ltd	55%
0% 145 AMS Group Training	55%
0% 146 Pacific Training Institute	55%
0% 147 National College of Security Personnel	53%
0% 148 Agribusiness Training Limited	52%
0% 149 Metro Training Services Limited	52%
150 Te Wananga Whare Tapere O Takitimu	51%



Median: 71%



www.tec.govt.nz

NZ School of Acupuncture & TCM

Successful Completion of Courses

This measure shows the proportion of courses in a given year that are successfully completed.

		Median:	74%		
151	Servilles Academy of Hairdressing		65%	150	Workforce De
152	Nelson Technical Institute Ltd		64%	151	New Zealand
153	The Hairdressing College		64%	152	Wellington Ca
154	Going Places		64%	153	Patrick's Hair
155	Adventure Education Limited		64%	154	Martin-Hautu
156	EOS Computer Training Limited		64%	155	Ruben Blade
157	Waikato Institute of Education		64%	156	Gestalt Institu
158	New Zealand Skydiving School Ltd		63%	157	Advanced Tra
159	Success Maker Education Centre		63%	158	Royal Busine
160	Quality Education		63%	159	Te Roopu a l
161	Patrick's Hairdressing Training School		62%	160	School of Bus
162	Training For You Ltd		62%	161	Metro Trainin
163	Waikato School of Hairdressing Limited		62%	162	Good Shephe
164	The NZ School of Travel & Tourism		62%	163	Chubb New 2
165	Avonmore Tertiary Academy		62%	164	The Hairdres
166	BEST Pacific Institute of Education		62%	165	Wellpark Coll
167	AMS Group Training		62%	166	Winters the S
168	Action Adventure		60%	167	Success Mak
169	International Travel College of NZ		60%	168	Te Wananga
170	Auckland College of Classical Homeopathy		60%	169	The Profession
171	Aromaflex International Aromatherapy Sch		59%	170	NZ Training (



This measure shows the proportion of students in a given year who complete a qualification.

	Median	: 71%
150	Workforce Development Limited	51%
151	New Zealand Skydiving School Ltd	50%
152	Wellington Catholic Education Centre	50%
153	Patrick's Hairdressing Training School	50%
154	Martin-Hautus Pacific Peoples Inst	49%
155	Ruben Blades Hairdressing Academy	48%
156	Gestalt Institute of NZ	46%
157	Advanced Training Academy Limited	46%
158	Royal Business College	45%
159	Te Roopu a lwi o Te Arawa	45%
160	School of Business Limited	45%
161	Metro Training Services Limited	44%
162	Good Shepherd College - Te Hepara Pai	43%
163	Chubb New Zealand Limited	42%
164	The Hairdressing Academy Ltd	42%
165	Wellpark College of Natural Therapies	40%
166	Winters the School of Hairdressing	40%
167	Success Maker Education Centre	39%
168	Te Wananga Takiura	39%
169	The Professional Bar & Restaurant School	39%
170	NZ Training Centre	38%
	151 152 153 154 155 156 157 158 159 160 161 162 163 164 165 166 167 168 169	 150 Workforce Development Limited 151 New Zealand Skydiving School Ltd 152 Wellington Catholic Education Centre 153 Patrick's Hairdressing Training School 154 Martin-Hautus Pacific Peoples Inst 155 Ruben Blades Hairdressing Academy 156 Gestalt Institute of NZ 157 Advanced Training Academy Limited 158 Royal Business College 159 Te Roopu a lwi o Te Arawa 160 School of Business Limited 161 Metro Training Services Limited 162 Good Shepherd College - Te Hepara Pai 163 Chubb New Zealand Limited 164 The Hairdressing Academy Ltd 165 Wellpark College of Natural Therapies 166 Winters the School of Hairdressing 167 Success Maker Education Centre 168 Te Wananga Takiura 169 The Professional Bar & Restaurant School

Organisation Type: Private Training Establishment

Year: 2009



This measure shows the proportion of students in a given year who progress to study at a higher level after completing a qualification at levels 1 - 4.

Median: 20%



This measure shows the proportion of students in a given year that complete a qualification or re-enrol at the same tertiary education organisation in the following year.

		Median:	66%
151	Palmerston North School of Design		50%
152	The Learning Connexion Ltd		50%
153	Polyethnic Institute of Studies		48%
154	Action Adventure		48%
155	Advance Training Centres Limited		46%
156	Crown Institute of Studies		46%
157	Royal Business College		44%
157	Te Roopu a lwi o Te Arawa		44%
159	Raffles College of Design and Commerce		44%
160	Chubb New Zealand Limited		43%
161	Going Places		43%
162	Aperfield Montessori Trust		43%
162	The Hairdressing Academy Ltd		43%
164	Ag Challenge Ltd		43%
165	Mara Marketing Ltd		43%
166	Techtorium NZ Institute of Info Tech		42%
167	Tumahaurangi Trust		42%
168	Quality Education		41%
169	MSL Training Limited		41%
170	Quantum Learning NZ Ltd		40%
171	Adventure Education Limited		40%

How to read the graphs:			
00	Lorem ipsum	00%	
	^ Organisation	Percentage	

Median: 71%



www.tec.govt.nz

NZ School of Acupuncture & TCM

Madian 740

Successful Completion of nurses

This measure shows the proportion of courses in a given year that are successfully completed.

		Median:	74%		
172	Naturopathic College of N Z Ltd		57%	171	Naturopathic College of
173	Trinity Methodist Theological College		56%	172	Mara Marketing Ltd
174	The New Zealand College of Massage		55%	173	Bay of Plenty College
175	Ruben Blades Hairdressing Academy		55%	174	Tumahaurangi Trust
176	Polyethnic Institute of Studies		55%	175	Framework Solutions L
177	Bay of Plenty College of Homeopathy		54%	176	Plant and Food Resea
178	Elliott Hairdressing Training Centre		54%	177	Stotts Cengage Educa
179	Metro Training Services Limited		53%	178	Crown Institute of Stud
180	Computer Power Institute		53%	179	ILP Education & Traini
181	Royal Business College		52%	180	Practical Education Ins
182	Winters the School of Hairdressing		52%	181	Sir Edmund Hillary Out
183	Practical Education Institute Ltd		49%	182	Target Education
184	Gestalt Institute of NZ		49%	183	The NZ School of Trav
185	Te Roopu a lwi o Te Arawa		48%	184	New Zealand College
186	Te Whare Wananga O Te Pihopatanga		48%	185	Ellipse Institute
187	Plant and Food Research		47%	186	Ecumenical Board of T
188	The Hairdressing Academy Ltd		47%	187	Institute of Applied Lea
189	Framework Solutions Ltd		43%	188	Learning Post Limited
190	Learning Post Limited		42%	189	Auckland College of Cl
191	ILP Education & Training Ltd		42%	190	Education & Training C
192	Crown Institute of Studies		39%	191	Whitireia Performing A



Completion of Qualifications

This measure shows the proportion of students in a given year who complete a qualification.

74%			Median:	71%
57%	171	Naturopathic College of N Z Ltd		38%
56%	172	Mara Marketing Ltd		37%
55%	173	Bay of Plenty College of Homeopathy		37%
55%	174	Tumahaurangi Trust		35%
55%	175	Framework Solutions Ltd		35%
54%	176	Plant and Food Research		33%
54%	177	Stotts Cengage Education		33%
53%	178	Crown Institute of Studies		32%
53%	179	ILP Education & Training Ltd		31%
52%	180	Practical Education Institute Ltd		29%
52%	181	Sir Edmund Hillary Outdoor Pursuits		26%
49%	182	Target Education		25%
49%	183	The NZ School of Travel & Tourism		25%
48%	184	New Zealand College of Chiropractic		22%
48%	185	Ellipse Institute		21%
47%	186	Ecumenical Board of Theological Studies		19%
47%	187	Institute of Applied Learning Limited		18%
43%	188	Learning Post Limited		17%
42%	189	Auckland College of Classical Homeopathy		17%
42%	190	Education & Training Consultants		15%
39%	191	Whitireia Performing Arts Company		14%

Organisation Type: Private Training Establishment

Year: 2009



This measure shows the proportion of students in a given year who progress to study at a higher level after completing a qualification at levels 1 - 4.

Median: 20%



This measure shows the proportion of students in a given year that complete a gualification or re-enrol at the same tertiary education organisation in the following year.

Median: 66%

		moulan	0070
172	Aromaflex International Aromatherapy Sch		40%
173	Wellington Catholic Education Centre		39%
174	Winters the School of Hairdressing		38%
175	Institute of Applied Learning Limited		36%
176	ILP Education & Training Ltd		35%
177	Ecumenical Board of Theological Studies		35%
179	Naturopathic College of N Z Ltd		33%
180	Ruben Blades Hairdressing Academy		33%
181	The Professional Bar & Restaurant School		33%
182	Pathways College of Bible & Mission		32%
183	EOS Computer Training Limited		31%
184	Patrick's Hairdressing Training School		30%
185	Stotts Cengage Education		29%
186	The College of Future Learning NZ		25%
187	Practical Education Institute Ltd		25%
188	Success Maker Education Centre		23%
189	Framework Solutions Ltd		21%
190	Auckland College of Classical Homeopathy		20%
191	Directions Appearance Technology Trng		20%
192	Target Education		20%
193	Occupational Safety Management (NZ) Ltd		19%

How to read the graphs:		
00	Lorem ipsum	00%
	^ Organisation	Percentage



www.tec.govt.nz

NZ School of Acupuncture & TCM

Successful Completion of nurses

This measure shows the proportion of courses in a given year that are successfully completed.

	N	ledian:	74%	
193	Stotts Cengage Education		33%	
194	Chubb New Zealand Limited		33%	
195	Institute of Applied Learning Limited		31%	
196	Advanced Training Academy Limited		26%	
197	Mara Marketing Ltd		21%	
199	Directions Appearance Technology Trng		0%	



This measure shows the proportion of students in a given year who complete a qualification.

Madian, 710

	Median:	71%
192	International College of Auckland	10%
193	Te Whare Wananga O Te Pihopatanga	3%
194	Directions Appearance Technology Trng	0%
194	New Zealand Career College (2010) Ltd	0%
194	Occupational Safety Management (NZ) Ltd	0%
194	Tipu Ora Charitable Trust	0%

Organisation Type: Private Training Establishment

Year: 2009



This measure shows the proportion of students in a given year who progress to study at a higher level after completing a qualification at levels 1 - 4.

Median: 20%



This measure shows the proportion of students in a given year that complete a qualification or re-enrol at the same tertiary education organisation in the following year.

Median: 66%

195	Learning Post Limited	17%
196	The NZ School of Travel & Tourism	17%
197	International College of Auckland	17%
198	Plant and Food Research	13%
199	Beauty Therapy College of New Zealand	0%
199	ITTI Limited	0%
199	New Zealand Career College 2008 Ltd	0%
199	New Zealand Institute of Education	0%
199	NZ College of Early Childhood Education	0%
199	School of Business Limited	0%

How to read the graphs:			
00	Lorem ipsum	00%	
	^ Organisation	Percentage	